



Registered Syrian Refugees in Host Countries

January 2021 / Egypt, Iraq, Jordan, Lebanon, and Turkey

Demography of registered Syrian refugees Registered Syrian refugees female 5,578,816 **age:** 0 - 4 5 - 11 12 - 17 18 - 59 60+ In-camp 281,098 **age:** 0 - 4 5 - 11 12 - 17 18 - 59 60+ Registered Syrian refugees (Urban, peri-Urban, rural) 5,297,718



Key figures



66.3%

of people in need in the region are women or children



95%

of Syrian refugees across the region reside within the host community, mainly in urban areas; 5 % reside in camps



Some 35%

of children are out of school and a significant number of children are missing out on distance learning opportunities



In 2020, over 60 %

of the households reported loss of job and entire income due to the pandemic in some countries

Population of registered Syrian refugees within the region

Turkey



3,645,140

registered Syrian refugees

3,635,410projected registered Syrian refugees by December 2021

3,635,410 estimated total number of Syrians

Iraq



243,121

registered Syrian refugees

255,000

projected registered Syrian refugees by December 2021

245,810 estimated total number of Syrians

Egypt



130,577

registered Syrian refugees

136,000

projected registered Syrian refugees by December 2021

500,000

estimated total number of Syrians

Lebanon



865,531

registered Syrian refugees

800,000

projected registered Syrian refugees by December 2021

1,500,000

estimated total number of Syrians

Jordan



662,790

registered Syrian refugees

633,314

projected registered Syrian refugees by December 2021

1,300,000 estimated total number of Syrians

TOTAL

5,578,816*

registered Syrian refugees as of 31 January 2021

5,459,724

projected registered Syrian refugees by December 2021

7,181,220

estimated total number of Syrian refugees as of November 2020

www.unhcr.org 1

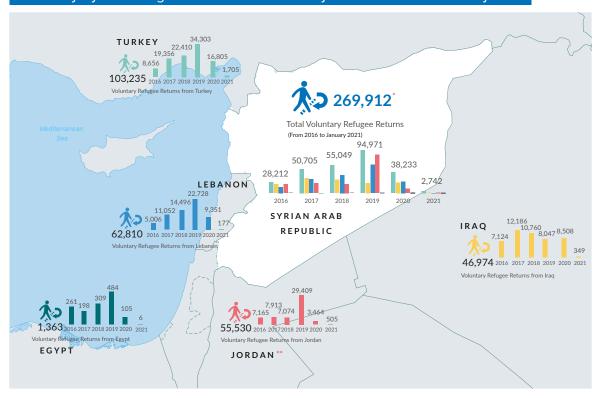
^{*} The total includes Turkey, Iraq, Egypt, Lebanon, Jordan, and North Africa Data from UNHCR: https://data2.unhcr.org/en/situations/syria





Return

Voluntary Syrian Refugee Returns as Verified by UNHCR as of 31 January 2021



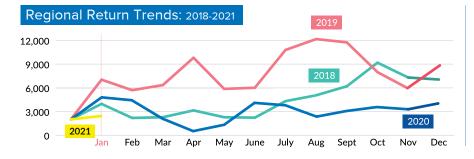
*The numbers reported are only those verified or monitored by UNHCR and do not reflect the entire number of returns, which may be significantly higher.

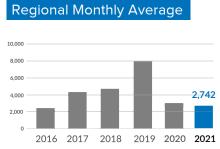
** Since the reopening of the
border on 15
October 2018,
the methodology
for returns data
was adapted. The
return data after
15 October 2018
remains tentative
and is undergoing
validation and readjustments.

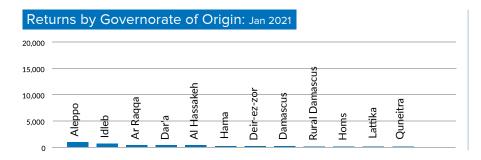
Daily return average in 2021

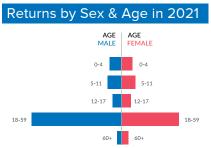
Monthly return average in 2021 **2,742**

Returns so far in 2021 **2,742**









www.unhcr.org 2



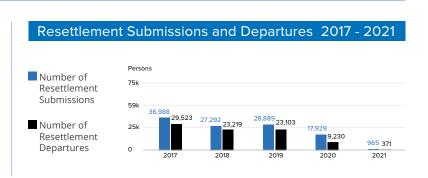


Resettlement

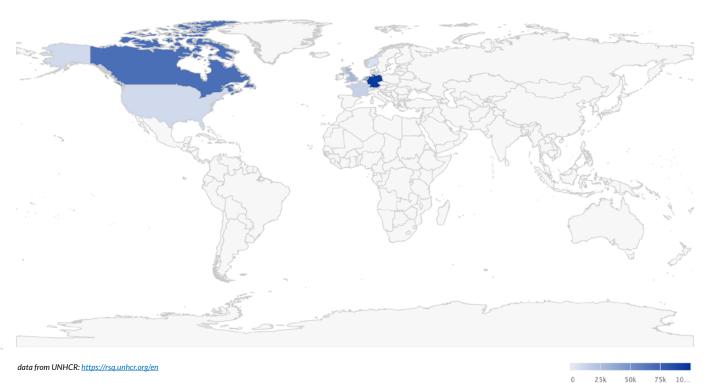
Resettlement Submissions in 2021

Country of Asylum		Submissions esubmissions	2021 Depatur	
Egypt	10	10	44	44
Iraq	71	71	12	12
Jordan	47	47	62	62
Lebanon	372	372	5	5
Turkey	465	465	248	8 248
	965	Jan Feb Mar Apr May Jun Jul Aug Sep Oct Nov Dec	371	Jan Feb Mar Apr May Jun Jul Aug Sep Oct Nov Dec

Resettlement: Demography male female age: 0-17 18-59 60+



Main Countries of Resettlement in 2021



For more information, please contact Ryan Marshall, Senior Inter-Agency Coordinator, marshall@unhcr.org and Annika Gerlach, Inter-Agency Coordination Officer, gerlacha@unhcr.org

www.unhcr.org 3