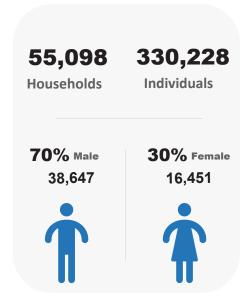
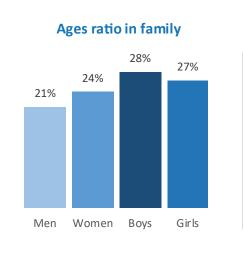
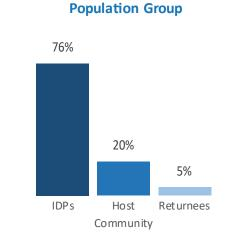
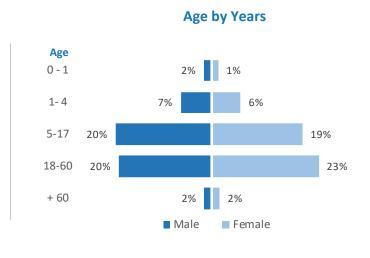
1 Jan 2020 – 30 Jun 2020







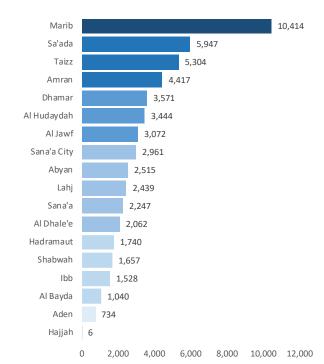




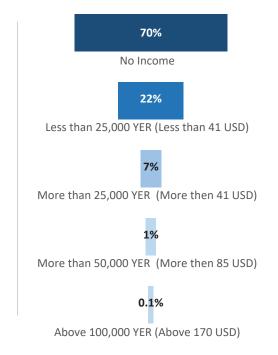
### **Number of Interviewed by Month**



# **Number of Interviewed by Governorate**

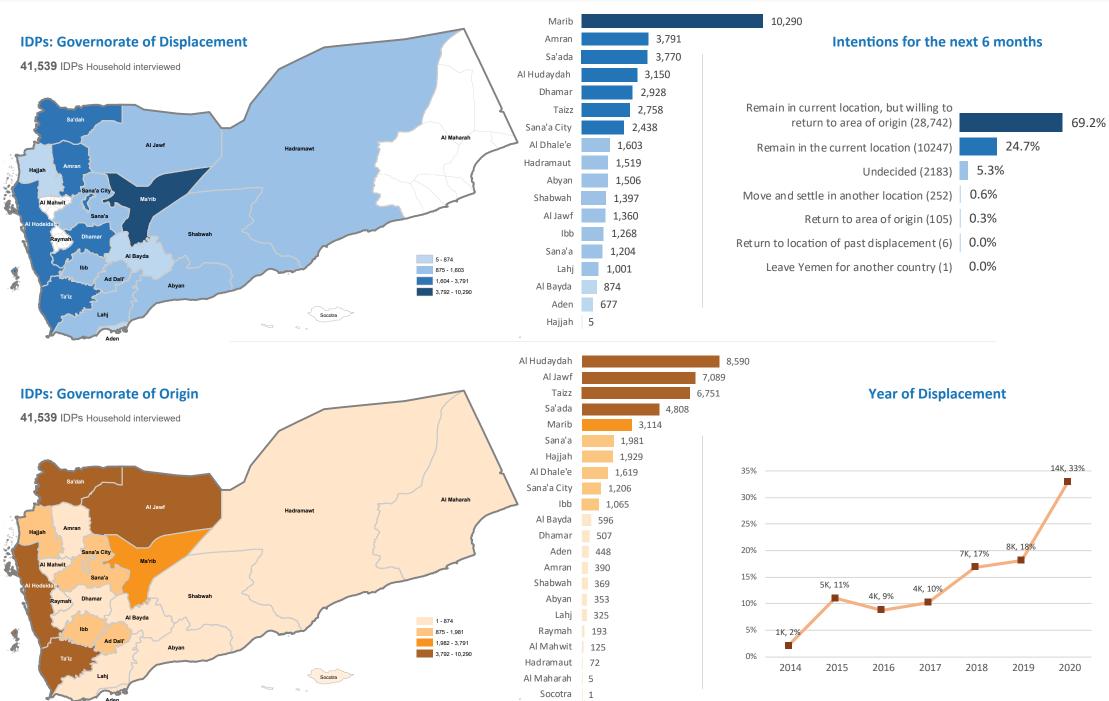


## **Average Monthly Income by Household**



1 Jan 2020 – 30 Jun 2020





1 Jan 2020 - 30 Jun 2020





Households with at least one member with a vulnerability

### **Vulnerabilities Indicators and Types**

Child head of household

2.8%

5,144

Children involved in child labour

unaccompanied/ separated child

8.947

Women head of households in

23,339

Pregnant/lactating women /girls



Individuals with physical disability

Individuals with mental disability

4,503



Individuals with serious medical conditions

**30,873** 

Individuals with chronical medical contitions

5.4%

565

Elderly unaccompanied out of total elderly

1 Jan 2020 - 30 Jun 2020

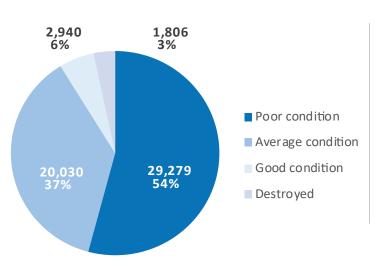


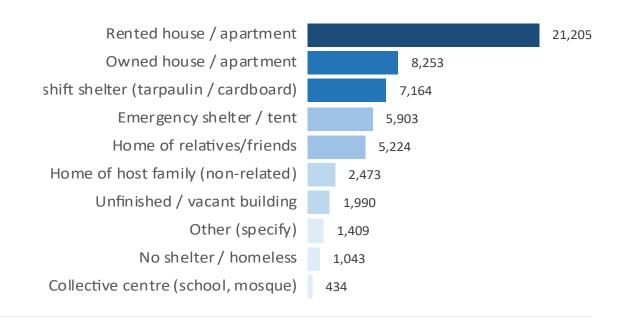


Households living in rented house/apartment and paying the rent regularly or making monetary or in-kind payment for their shelter

### **Households by Shelter Type**

### **Shelter Condition by Type**







Households with at least one member with legal and/or physical protection needs

# Households Eligible for Assistance Based on Defined Eligibility Criteria

# Person exhibiting signs of conflict Injury because of conflict Death due to effects of conflict Gender based violence Forced marriage 1%

