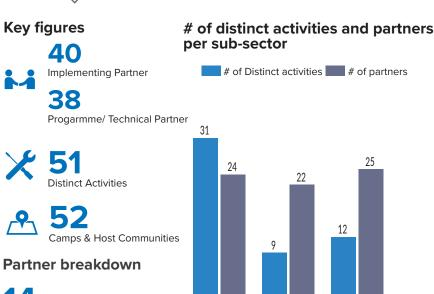
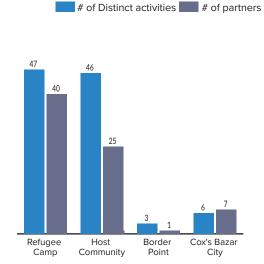
# **Activity Mapping**

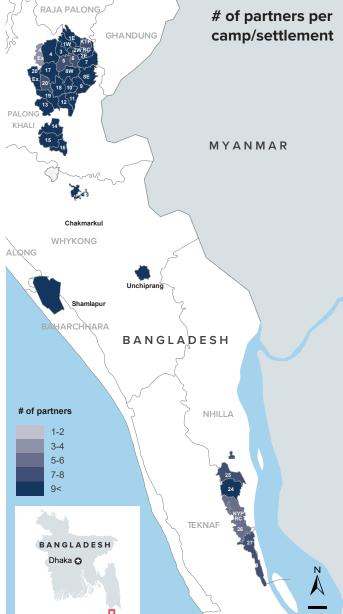
(as of February 2020)





# of distinct activities and

partners per site



International partners

National partners

## **Activity Status**

**Total Activity** 

5254

Ongoing activities

25

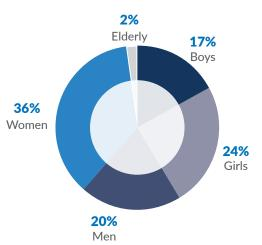
Planned activities (with secured funding)

**540** 

Completed activities

## Age of beneficiaries

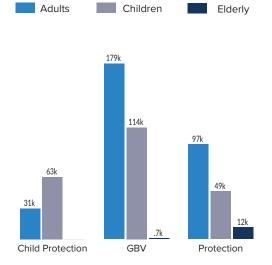
Child Protection



GBV

Protection

## Breakdown of beneficiaries per sub-sector



Sources: ISCG - 4Ws, PWG 5W Matrix Feedback: bgdcoim@unhcr.org

The boundaries and names shown and the designations used on this map do not imply official endorsement or acceptance by the United Nations.