OPERATIONAL DASHBOARD: 2020 INDICATORS MONITORING


SITUATION OVERVIEW

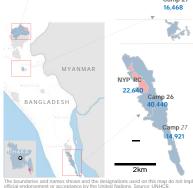
More than 859,000 Rohingya refugee women, men, girls and boys are hosted in Cox's Bazar District, including 35,060 registered refugees who arrived in the 1990s (4%), and other unregistered Rohingya refugees who had settled in host communities prior to August 2017. Children make up 52% of the total refugee population and women and girls make up 51%.

The humanitarian crisis of Rohingya refugees has intensified due to the spread of the COVID19 in the country and the world. UNHCR continues preparedness and response efforts focusing on Health, WASH and risk communication and community engagement despite the lock-down and measures taken to reduce the humanitarian footprint in the camps since end of March consistent with the Government's public health policies.

This dashboard monitors the monthly achievements of selected indicators from the 2020 country operations plan for each strategic area of activity with cumulative key figures and monthly highlights.

GEOGRAPHIC SITUATION





POPULATION KEY FIGURES 860,175 Total Refugee Population 18-59 **44% 78%** 4% Specific Women & Adults 52% 4% **187.530** Families Elderly Children

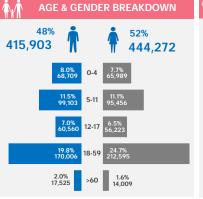
31

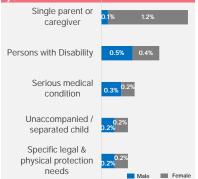
Partners

16

messaging on SGBV

Camps under UNHCR Management





>100%

PEOPLE WITH SPECIFIC NEED

PROTECTION

409

Staffing

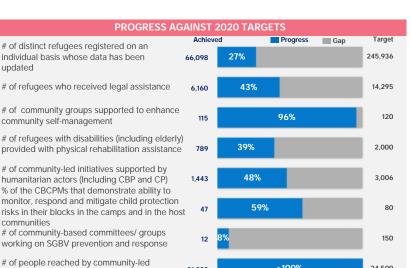
860,175 refugees registered through the joint Government of Bangladesh-UNHCR registration



18.570 complaints received under the community-based complaints mechanism

47,746 girls and boys benifiting form age, gender and diversity sensitive structured and sustained mental health and psychological support services

124 partners, government and UNHCR staff trained on SGBV prevention and response



ACHIEVEMENTS (APRIL 2020)

- 39.187 individuals whose records have been updated as part of the joint exercise.
- 16 monitoring visits to detention centers were conducted.
- 757 complaints received under the community-based complaints mechanism.
- 64 partners, government and UNHCR staff trained on SGBV prevention and response.
- 764 adolescents participated in targeted programmes

EDUCATION

KEY FIGURES

1,638 community education committee members (CEC)

1,311 teachers recruited, trained and deployed

1,703 learning facilities (LC,CBECD,CBLF,Classrooms in primary and lower secondary schools)

PROGRESS AGAINST 2020 TARGETS Progress Gap Target Achieved # of children enrolled in primary and early 54,851 86% childhood education # of students enrolled in lower secondary 5,373 education and youth lifelong learning program 10,215 # of educational facilities constructed or improved 88% 482

31.833

ACHIEVEMENTS (APRIL 2020)

 Due to COVID-19 pandemic the usual learning activities have been suspended. Nonetheless, UNHCR worked with the education sector partners to disseminate the caregiver-led education guidelines in the camps to support caregivers and parents in facilitating some learning in their homes while the facilities remain closed.



² % of children aged 6-59 months identified as acutely malnourished

KEY FIGURES 165,427 primary health care consultations conducted 972 deliveries conducted by cilled attendant in health facilities

2,666 specialist mental health

consultations provided

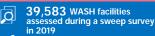


ACHIEVEMENTS (APRIL 2020)

- 26,748 primary health care consultations were provided in health facilities
- 454 mental health consultation were conducted and 15,627 refugees participated in group psycho-social activities.
- 379 new admissions to community management of acute malnutrition programmes reported.

OPERATIONAL DASHBOARD: 2020 INDICATORS MONITORING

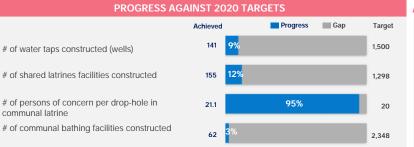
WASH



574 Hygiene volunteers

151 WASH hygiene kits distributed

9,358 tube well and latrine maintenance conducted (repair, renovate, decommission and



ACHIEVEMENTS (APRIL 2020)

- 234 WASH facilities constructed, including 99 latrines and 135 taps.
- 3,435 WASH facilities have been maintained, including 1,616 tube wells and 1,819 latrines.
- 89 waste bins and waste pits installed.

SHELTER



km of steps and

4.8 km of bridges constructed 155,921 shelter tie down kits distributed



ACHIEVEMENTS (APRIL 2020)

- 1,357 partial shelter repair and replacement kits distributed
- 67,560 pre-monsoon shelter tie down kits distributed

ENVIRONMENT & ENERGY

⁴ Comprehensive target which include targets from all UNHCR partners involved in shelter repair and replacement assistance distribution.

KEY FIGURES 31,093 host community households have been assessed during LPG distribution 31 conflicts with elephants cessfully mitigated by trained members

PROGRESS AGAINST 2020 TARGETS Progress ■ Gap Target Achieved 85.274 # of refugee households receiving LPG 93% 91,371 support by UNHCR (1st time full set + Refill) # of host community households receiving LPG 10.716 27% 40,000 (1st time full set + Refill) # of host community households surveyed for 78% 31.093 40,000 LPG distritbution # of refugees receiving environmental education 6,486 58.848

ACHIEVEMENTS (APRIL 2020)

- 245 refugee households received 1st time LPG cylinder while LPG reflls were distributed to 71,076 refugee households.
- 7,468 host community households have received LPG refill.

🦈 NFI & SITE MANAGEMENT

KEY FIGURES



16 camps managed by site management support agency

115,732 female/menstrual hygiene kits distributed

PROGRESS AGAINST 2020 TARGETS					
	Achieved		Progress	■ Gap	Target
# of households receiving core relief items	267	18%			1,500
# of reception centre buildings/ structures impror maintained	roved ₁		100%		1
% of camps/ settlements with a camp manager/ administrator	100%		100%		100%
Roles and responsibilities for camp managers a camp service providers have been defined, agi and documented (yes/no)			100%		yes
- · · · · · · · · · · · · · · · · · · ·					

ACHIEVEMENTS (APRIL 2020)

- 122 refugee households received core relief items
- 19,969 female menstrual hygiene kits distributed to women age 12 to 59 year old.
- 66,838 households received double portion of bathing and laundry soap.

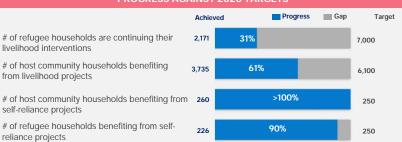
SOCIAL COHESION

KEY FIGURES

3,551 host community and 2,171 refugee households are continuing theirs livelihood interventions while 2,028 are completed the graduation with TUP* project

500 host community and refuged households enrolled for skill development training for ensuring their self-reliance

PROGRESS AGAINST 2020 TARGETS



ACHIEVEMENTS (APRIL 2020)

- 3,735 new host community households included to be benifitted from 2020 livelihood projects
- 2,028 households up-lifted from the extreme poverty by completing the gradiuation and with TUP project.

TUP = Targeting Ultra Poor **THANK YOU**

UNHCR's humanitarian response in Bangladesh is made possible thanks to the generous support of major donors who have contributed unrestricted funding to UNHCR's global operations, and to donors who have generously contributed directly to UNHCR Bangladesh operations.

In 2020, continued generous support has been received from the governments of: Australia, Canada, Denmark, the European Union, Germany, Ireland, Italy, Japan, the Republic of Korea, the Netherlands, Norway, Sweden, Switzerland, the United Kingdom, and the United States of America.

UNHCR is sincerely grateful for the additional support received from many individuals, foundations, and companies worldwide including Bill & Melinda Gates Foundation, CERF, Education Cannot Wait, and Thani Bin Abdullah Bin Thani Al-Thani Humanitarian Fund.