RBE - Western Balkans - Asylum Statistics - Summary of key trends observed CR

The UN Refugee Agency As of 29 February 2020

Monthly applications since 2018

Applications by Year and Month

2018-19-20 Key figures

2777

New Applications in 2020

12K

New Applications in 2019

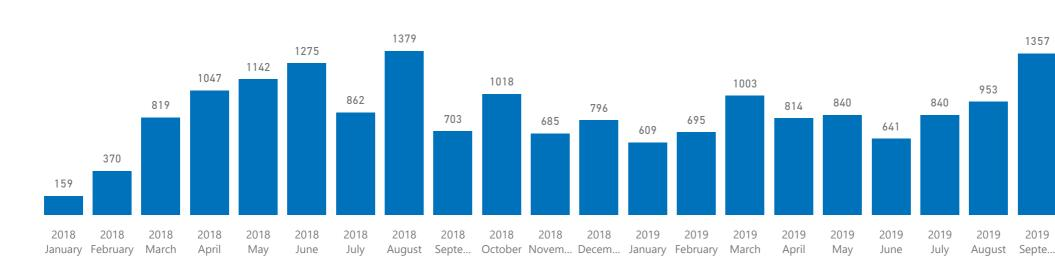
10K

New Applications in 2018

Recognized Refugees in 2020

51 Recognized Refugees in 2019

85 Recognized Refugees in 2018



Summary of key trends observed

- In February, the number of arrivals in the region has increased by 49% compared to the previous month. This trend is similar to last year change between January and February. Like the number of arrivals, the reported intentions to apply for asylum increased by 65% compared to January. At the same time, the overall number of submitted asylum applications in the Western Balkans (Albania, Bosnia and Herzegovina, Kosovo*, Montenegro, North Macedonia, Serbia) has decreased by 3.5% compared to January.

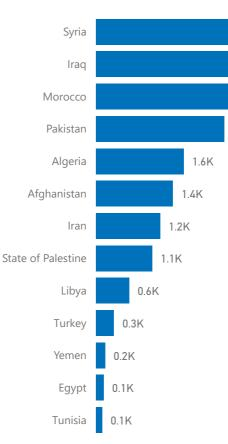
- In comparison to data reported in January 2020, the percentage of submitted intentions that turned into actual asylum applications in February 2020 has decreased from 11% to 8%.

- For this second month of the year, 6 first instance decision was reached (compared to t15 in February 2019) from 1,364 asylum applications. The total number of new granted refugee status in 2020 was 7, 5 cases were provided subsidiary protection status while 28 other applications were rejected. Since January, 927 cases were closed, because applicants absconded the asylum procedure.

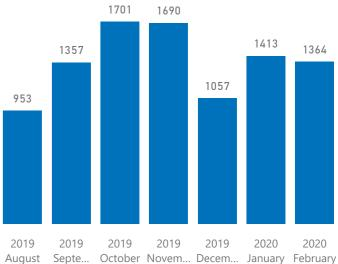
- The total number of pending decisions recorded stands at 1,031 for the month of February. This is a decrease of 31.5% compared to January. This is a worrisome trend considering that the total number of asylum decisions on the first instance remains low compared to the remaining pending cases.

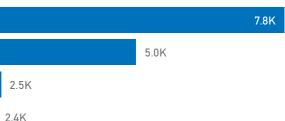
- In February 2020, women represent over 14% (194) of the total applications compared to December 2019 (8%, 170). In addition, there were 332 children including 56 UASC (16.8%) among applicants compared to 188 (10 UASC) in January. 2020.

Applications in 2018-2019 by country of origin



Kosovo*: Designations of Kosovo* are without prejudice to positions on status, and are in line with the United Nations Security Council Resolution 1244 (1999). Data source: SEE Regional Asylum Statistics and UNHCR data available at https://popstats.unhcr.org. For further information or any questions concerning this factsheet please contact: Gabriel MATHIEU, mathieu@unhcr.org In most cases, data for this factsheet is provided by country level governmental institutions. Retroactive changes in data may occur





NHCR RBE - Western Balkans - Asylum Statistics - 2020 Trends Analysis The UN Refugee Agency

As of 29 February 2020

New Applications Regional Trends

Total New Asylum Applications by Country of Asylum

New Asylum Applications by Month and Country of Asylum

New Asylum Intentions by Month and Country of Asylum

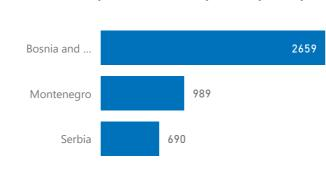
2020 Key figures

2777

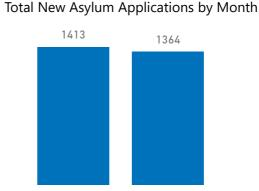
New Applications

of which:

Albania 1716 Kosovo* 567 Montenegro 284 North Mace... 126 Bosnia and H... 55 Serbia 29



Total Asylum Intentions by Country of Asylum



January February

February

1898

February

66 Unaccompanied or separated children*

7 Recognized Refugees

5 Subsidiary Protection

> 28 Rejected

927 Closed cases

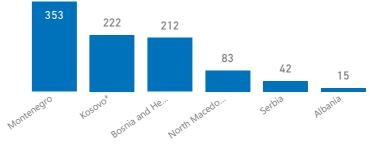
*disaggregated figures by age/gender are not always available

Total Decisions by Country of Asylum Bosnia and Herze. 14 North Macedonia Serbia Kosovo* Montenegro

First Instance Decisions Trends

First instance Decisions by Type and Country





Kosovo*: Designations of Kosovo* are without prejudice to positions on status, and are in line with the United Nations Security Council Resolution 1244 (1999).

January

761

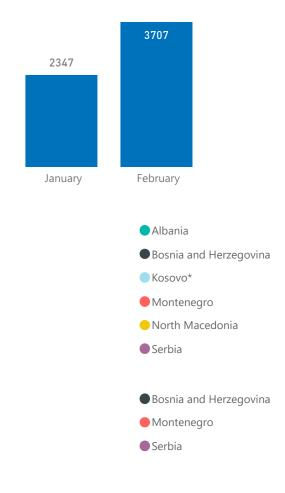
290 January

Data source: SEE Regional Asylum Statistics and UNHCR data available at https://popstats.unhcr.org. For further information or any questions concerning this factsheet please contact: Gabriel Mathieu, mathieu@unhcr.org

In most cases, data for this factsheet is provided by country level governmental institutions. Retroactive changes in data may occur.



Total New Asylum Intentions by Month



Total Otherwise Closed Applications by Country

NHCR RBE - Western Balkans - Asylum Statistics - Monthly Analysis

The UN Refugee Agency As of 29 February 2020

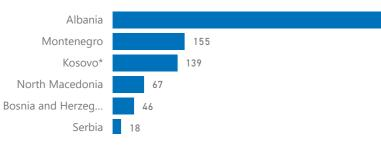
Monthly New Applications



1364

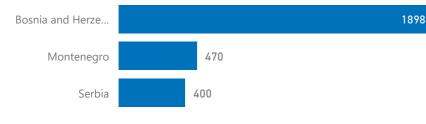
New Applications

Monthly New Asylum Applications by Country of Asylum



194 Women

Monthly New Intentions to Seek Asylum by Reporting Country



Monthly First Instance Decisions



56

Unaccompanied

or separated

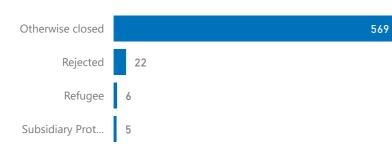
child(ren)

*disaggregated figures

by age/gender are not

always available

Monthly Decisions by Type of Decision

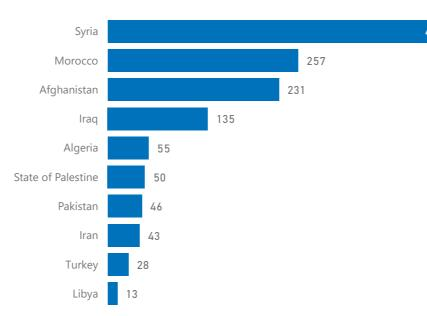


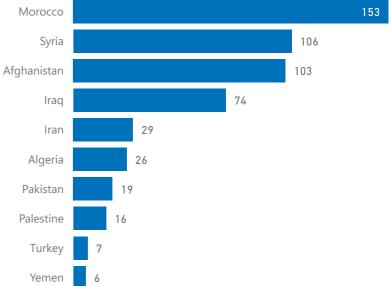
Monthly Type of Decisions by Nationality

Type of decision Refugee Rejected Subsidiary Protection

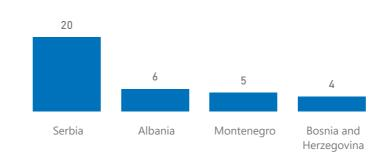


Monthly New Asylum Applications by Country of Origin (Top 10)



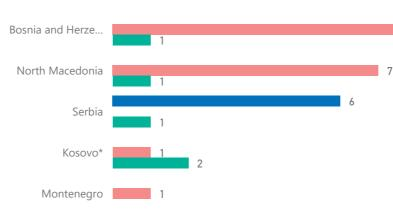


Monthly Interviews by Country of Asylum



Monthly Decisions by Country of Asylum and Type of Decision

Type of decision Refugee Rejected Subsidiary Protection

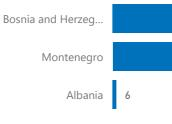


Average Lenght of Procedure (days) by Country

between application and decision

Montenegro Kosovo* Bosnia and Herz

Total Pending Asylum Applications by Country of Asylum



Albania has not provided any p

Kosovo*: Designations of Kosovo* are without prejudio Resolution 1244 (1999).

Data source: SEE Regional Asylum Statistics and UNHO questions concerning this factsheet please contact: Ga

Monthly Otherwise Closed Applications by Nationality (Top 10)

d decision

| | 34 |
|----------|-----|
| | 92 |
| zegovina | 208 |

| | | 577 |
|--|--------------|---------|
| | 448 | |
| | | |
| pending cases information for August | | |
| e to positions on status, and are in line with the United Nati | ons Security | Council |
| R data available at https://popstats.unhcr.org. For further in briel MATHIEU, mathieu@unhcr.org | formation or | any |

In most cases, data for this factsheet is provided by country level governmental institutions. Retroactive changes in data may occur.