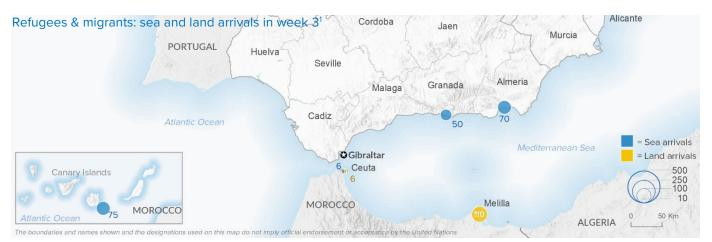


SPAIN Weekly snapshot – Week 3 (13 - 19 Jan 2020)

The charts below are based on figures from the Ministry of Interior and UNHCR estimates. All figures are provisional and subject to change



Total Sea and Land

1,717 Arrivals as of 19 Jan 2020²

-39% Dif. 2019

Arrivals Week 3 Dif. Last week: -27% Dif. 2019: -69%

Avg. daily arrivals Week 31 Dif. 2019: -69%

Avg. weekly arrivals in Jan so far

Sea

1.401 Arrivals as of

-44%

202

Dif. 2019

Arrivals Week 31 Dif. Last week: -38% Dif. 2019: -78%

Avg. daily arrivals Week 31 Dif. 2019: -78%

Avg. weekly arrivals in Jan so far

Land (Ceuta & Melilla)

316

Arrivals as of 19 Jan 2020²

Dif. 2019

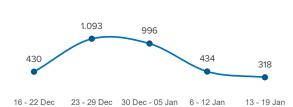
116 Arrivals Week 31

Dif. Last week: +8% Dif. 2019: +1%

Avg. daily arrivals Week 31 Dif. 2019: +1%

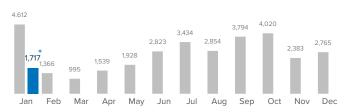
Avg. weekly arrivals in Jan so far Dif. 2019: +1%

Sea and land arrivals during the last five weeks¹



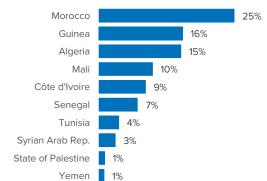
Arrivals per month²



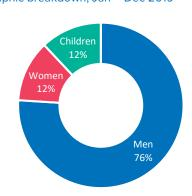


*as of 19 Jan

Most common nationalities, Jan – Dec 2019²



Demographic breakdown, Jan – Dec 2019²



Source: UNHCR Spain data portal

Proportion of arrivals is based on UNHCR estimates from data collected in the field.

²Based on figures from the Spanish Ministry of Interior and UNHCR estimates.