

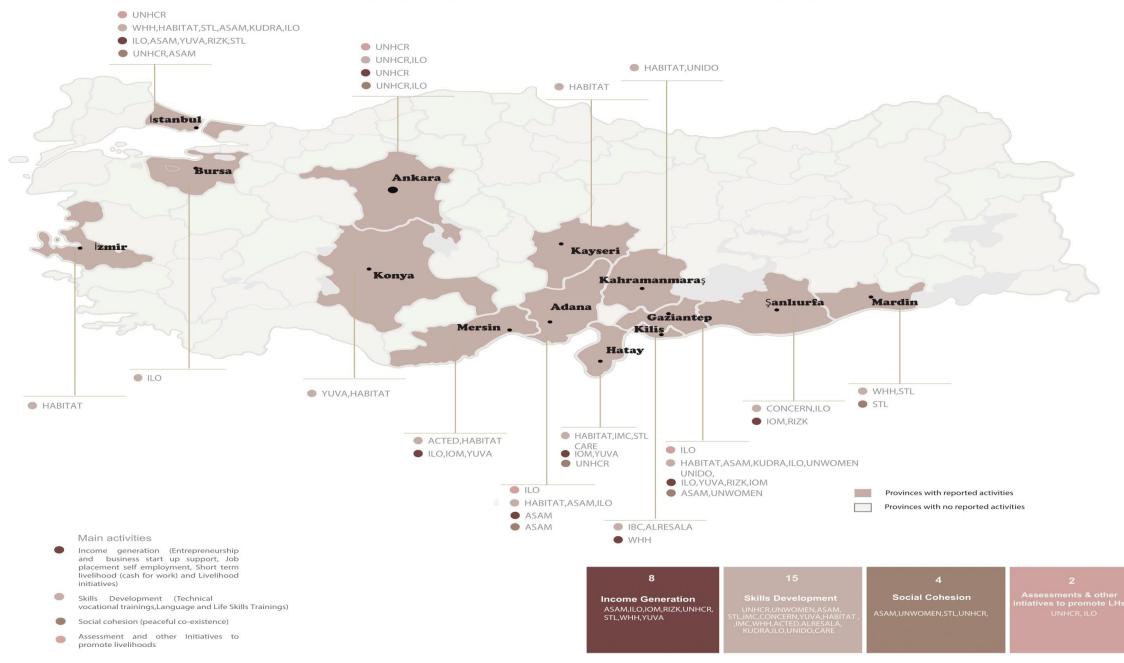
LIVELIHOODS SECTOR

Ankara 21 November 2018

Agenda

- Welcome
- IM updates
- LH sector 2019-2020 strategy and logframe
- 2018 Labour Market Survey Results- İŞKUR
- Outcomes of the CfW and job placement meetings
- M&E Report
- AOB

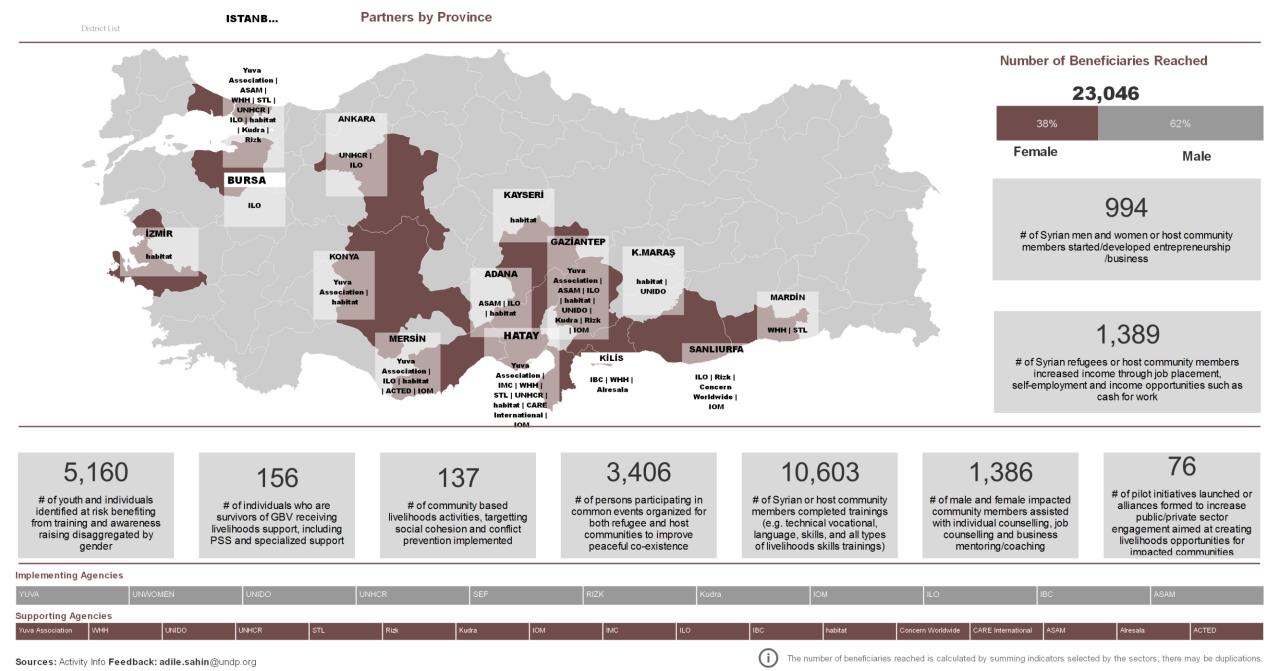
TURKEY LIVELIHOOD SECTOR Who does What Where When on Livelihoods Activities Jan-September 2018



The designations employed and the presentation of material in the map(s) as reported in Activity Info do not imply the expression of any opinion on the part of UNDP and the Livelihoods Sector concerning the legal or constitutional status of any country, territory, city or sea, or concerning the delimitation of its frontiers or boundaries. Sources: Livelihood WG, Activity Info - Turkey. Date created: 1 August 2018 For more information and feedback, please contact sector IM, adile.sahin@undp.org

Turkey Livelihoods Sector (January-September 2018)

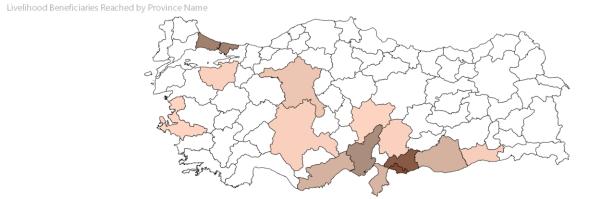




Reached Target	Remaining		
1.1.1 # of youth and individ	luals identified at risk benefiting from train	ing (e.g. vocational and language	
5,160 1.1.3 # of individuals who a	1640 re survivors of GBV receiving livelihoods su	6,800	
	-		
156	4.0	160	
1.2.1 # of community-base	d livelihoods activities, targeting social coh	esion and conflict preventio	
137	909	1045	
1.2.2 # of persons participat	ting in common events organized for both	refugee and host communiti	
3,406	17,434	20,840	
1.3.1 # of Syrian men and w	romen or host community members comp	leted trainings and 1.3.1 # of	
10,603	104,952	115555	
1.4.2 # of male and female	impacted community members assisted w	ith individual counselling, job	
1,386	93,664	95,050	

Turkey Livelihoods Sector Indicators January- September 2018





Reached	Remaining and affected host community members i	Target	Reached 1.1.2 # of youth and individuals ident	Remaining tified at risk gaining income through emp	Targ bloyment or busin
1,389	24,531	25,920	(Blank)	2,620	2,620
1.3.2 # of Syrian men and women	n or host community members started/dev	/eloped entrepreneurship	1.4.1 # of advocacy interventions and	d awareness raising campaigns on labour	regulations aimed.

31

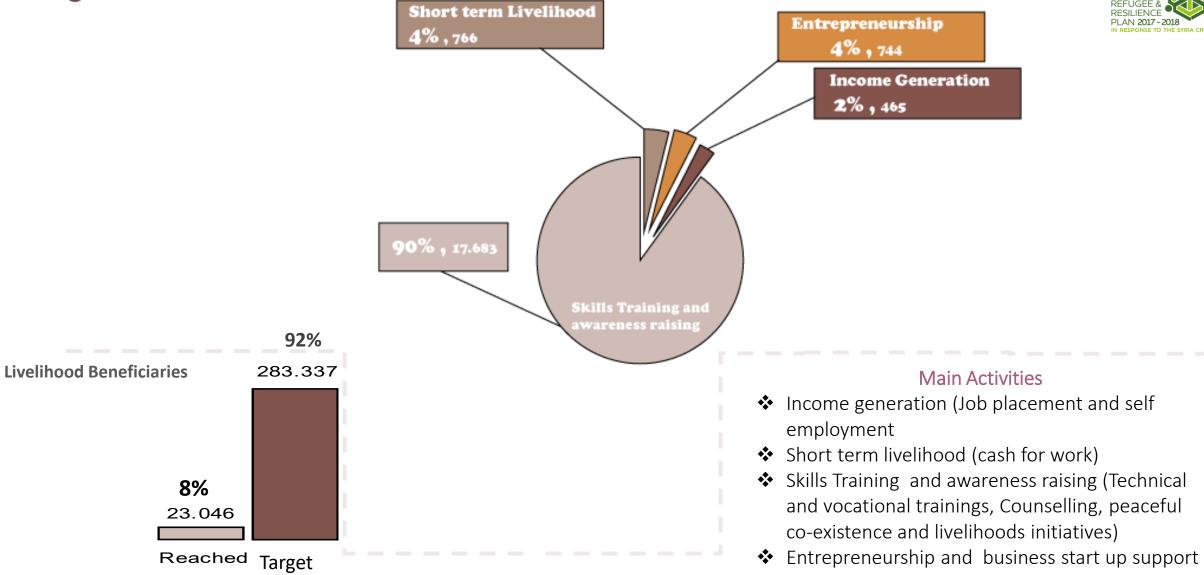
(Blank)

76



% of Total Beneficiary by Livelihood Activity





LH sector 2019-2020 strategy and logframe

- Engagement of Private Sector
- Output Job creation
- Indicators on CfW, language trainings
- Job placement reporting

Outputs 1.3	Output Indicators
	1.3.1 # of Syrian refugees or host community members completed trainings (e.g. technical vocational, language, skills, and all types of livelihoods skills trainings).
1 7 7 1	1.3.2 # of Syrian men and women or host community members employed through public infrastructure and environmental assets improvement such as cash for work programmes.
	1.3.3 # of Syrian refugees or host community members increased income through job placement, self-employment and income opportunities.
	1.3.4 # of Syrian refugees or host community members completed language trainings.

Outputs 1.6	Output Indicators
Output 1.6: Technical and	1.6.1 # of Syrian men and women or host community members started/developed entrepreneurship /business.
	1.6.2 # of SMEs, businesses supported through business management trainings, financial/non-financial services or technology transfer.

Outcomes of the job placement meeting

- Trainings database with the support of IOM IT Team
- Harmonization of modalities
- Development of recommendations for the sector
- ISKUR

Outcomes of the CfW meeting

- CfW- Temporary Employment
- Definition and features
- Next steps

Thank you!