GEOGRAPHIC SITUATION

OPERATIONAL DASHBOARD: 2019 INDICATORS MONITORING

SITUATION OVERVIEW

Over 744,000 Rohingya refugees have fled violence from Myanmar's Rakhine state since August 2017 and are hosted in Bangladesh. Most of the refugees rely on humanitarian assistance, having left with few possessions and exhausted their financial resources during the journey.

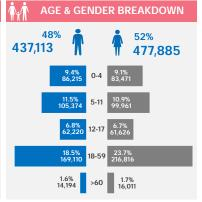
More than 914,000 Rohingya refugee women, men, girls and boys are hosted in Cox's Bazar District, including 34,917 registered refugees who arrived in the 1990s (4%); and other unregistered Rohingya refugees who had settled in host communities prior to August 2017. Children make up 55% of the total refugee population and women and girls make up 52%. One in three refugee families have at least one easily identifiable protection vulnerability. Whilst the pace of arrivals has decreased, refugees continue to arrive in Bangladesh, as of end of August 2019.

The dashboard monitor the monthly achievements of selected indicators from the 2019 country operation plan for each strategic area of activity with cumulative key figures and monthly highlights.

Camps under UNHCR Site Management Registered Camps Cp 1E Cp 1W 41,061 KTP R 18,223 Cp 2W 26,048 Cp 2E Cp 6 30,168 IYP RC : Navapara Registered Camp Choukali Camp 21 13,172 MYANMAR NYP RC 27,267 BANGLADESH

POPULATION KEY FIGURES 914,998 **Total Refugee Population** 80% 18-59 42% 3% 55%







■ Gap

>100%

>100%

>100%

>100%

>100%

Target

810,000

8,500

1.000

100

2.500

PROTECTION

660,887 refugees have participated in the joint Government of Bangladesh-

UNHCR registration exercise **15,296** refugees and community leaders attended awareness raising sessions



6,294 refugees with specific needs identified receiving support (non-cash)

13,340 adolescents and youth received services, including life skills, hands on skills and resilience activities

2,624 partners, government and UNHCR staff trained on SGBV prevention and response

Progress # of refugees registered on individual basis 82% 660,887 who's data have been updated

PROGRESS AGAINST 2019 TARGETS

8.706

1.102

of community groups supported (Community self-management) # of refugees with disabilities receiving

of PoC receiving legal assistance

specific support # of unaccompanied and separated refugee children identified and documented

of children's committees, groups and other structures that are operational and facilitate children's participation

of community-based committees/ groups working on SGBV prevention and response

of reported SGBV incidents for which survivors receive psychosocial counselling

 2 Child protection indicator has being revised during mid-year review, with consideration of effective facilitation of children's participation. PSN figures have been also revised during mid-year review.

ACHIEVEMENT (SEPTEMBER 2019)

- 115,068 refugees participated in the joint Government of Bangladesh-UNHCR registration exercise in this reporting month.
- **1,573** refugees and **774** community leaders attended awareness raising sessions while **22** monitoring visits to detention centres were conducted in this reporting month.
- 5,106 complaints received under the community-based complaints mechanism and **6** new community groups were supported in this reporting month.
- 1,147 adolescents and youth received services while 74 UASCs were indientified and documented in this reporting month.
- 243 partners, government and UNHCR staff trained on SGBV prevention and response while 463 survivors of SGBV incidents received psychosocial counselling in this reporting month.

EDUCATION

KEY FIGURES

63,904 children accessing ducation

1,293 teachers recruited, trained and deployed

1,682 learning spaces established



ACHIEVEMENT (SEPTEMBER 2019)

- 51,346 children attended primary education since the month of August.
- 4,645 students attended lower secondary education since the month of August.
- 63,904 students received educational materials since the month of August.

Partners figures have been revise

HEALTH & NUTRITION *% of children aged 6-59 months identified as acutely malnourished

KEY FIGURES 410,499 primary health care consultations conducted 3,038 deliveries conducted by killed attendant in health facilities





PROGRESS AGAINST 2019 TARGETS Progress ■ Gap Achieved Target # of health facilities 92% 23 25 equipped/constructed/rehabilitated # of patients referred to secondary and tertiary 3,622 60% 6,000 medical care Prevalence of global acute malnutrition (6-59 11 0 91% 10.0 of new admissions to community management of acute malnutrition programmes 7.277 59%

ACHIEVEMENT (SEPTEMBER 2019)

- 48,964 primary health care consultations and 569 deliveries conducted by skilled attendant in health facilities in this reporting month.
- 437 mental health consultation ocnducted and 19,868 refugees participated in group psycho-social activities in this reporting month.
- 744 new admissions to community management of acute malnutrition programmes reported in this reporting

OPERATIONAL DASHBOARD: 2019 INDICATORS MONITORING

WASH


* Cumulative achievement since 2018



KEY FIGURES



distributed





ACHIEVEMENT (SEPTEMBER 2019)

- 92 WASH facilities maintained in this reporting month, including 62 tubes well and 30 latrines.
- 28 WASH facilities (Latrines) constructed in this reporting month.
- 274 waste bins and waste pits installed in this reporting month.

SHELTER

KEY FIGURES

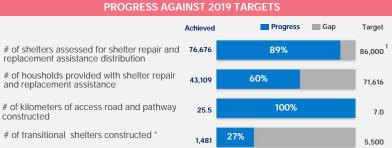
26 kilometers of roads and pathways, 40 kilometers of drainage, 32 kilometers of retaining structures, 18 kilometers of steps and 1.6 kilometers of bridges constructed



88,361 pre-monsoon shelter tie-down kits distributed



86,706 *shelter padlocks provided



ACHIEVEMENT (SEPTEMBER 2019)

- 24 kilometers of infrastructures constructed during this reporting month, including 6 km of steps, 12 km of retaining structures and 6 km of drainages
- **11,246** shelter repair and replacement assistance in this reporting month.
- 580 shelter padlocks were distributed since January

ENVIRONMENT & ENERGY

Comprehensive target which include targets from all UNHCR partners involved in shelter repair and

180.000

KEY FIGURES 24,561 host community households have been visited during LPG distribution

assessment 51 conflicts with elephants successfully mitigated by trained ERT* members



received environmental education

KEY FIGURES

Progress Achieved # of refugee households receiving fuel

of refugee households per month receiving fuel (CRH) # of host community households receiving fuel

of refugees receiving environmental 175,841 education

PROGRESS AGAINST 2019 TARGETS ■ Gap Target 100.423 96% 104,300 100% 48 20,000

98%

ACHIEVEMENT (SEPTEMBER 2019)

- 4,637 refugee households received LPG cylinder while LPG reflls were distributed to 69,503 refugee households in this reporting month
- 606 host community households received LPG cylinder in 2019
- 22,754 refugees received environmental education since the month of June

🤛 NFI & SITE MANAGEMENT

16 camps managed by site management support agency



PROGRESS AGAINST 2019 TARGETS ■ Gap Achieved Progress Target # of refugee households receiving core relief 1,711 30,000 # of reception centre buildings/ structures 100% improved or maintained of camps/ settlements with a camp manager/ 100% 100% administrator 100% Roles and responsibilities for camp managers and camp service providers have been defined, 100% ves agreed and documented (yes/no)

ACHIEVEMENT (SEPTEMBER 2019)

- 378 refugee households received core relief items during this reporting month.
- 35,432 female menstrual hygiene kits distributed to women age 12 to 59 year old during this reporting month.

SOCIAL COHESION

KEY FIGURES

2,028 host community households are continuing their livelihood intervention with TUP* projects



728 host community and refugee households enrolled for skill development training for ensuring their self-reliance TUP = Targeting Ultra Poo

PROGRESS AGAINST 2019 TARGETS Progress Gap Target # of peaceful coexistence projects completed >100% 26 25 # of host community households benefiting 5.918 99% from livelihood projects # of host community households benefiting 415 >100% 250 from self-reliance projects # of refugee households benefiting from self-reliance projects >100% 250

ACHIEVEMENT (SEPTEMBER 2019)

- 2 peaceful coexistence project completed during this reporting month.
- 477 refugee households have initiated their livelihood activities and 2,028 refugee and host community households are continuing their livelihood intervention with TUP projets in this reporting month.
- 10 host community households enrolled for skill development training for ensuring their self-reliance in this reporting month.

THANK YOU

UNHCR's humanitarian response in Bangladesh is made possible thanks to the generous support of major donors who have contributed unrestricted funding to UNHCR's global operations, and to donors who have generously contributed directly to UNHCR Bangladesh operations.

In 2018 and 2019, support has been received from the people and governments of:
Australia, Bangladesh, Canada, Denmark, Estonia, the European Union, France, Germany, Ireland, Italy, Japan, the Republic of Korea, the Netherlands, New Zealand, Norway,
Qatar, the Kingdom of Saudi Arabia, Spain, Sweden, Switzerland, Thailand, the United Arab Emirates, the United Kingdom, and the United States of America.

UNHCR is sincerely grateful for the additional support received from many individuals, foundations, and companies worldwide including Bill & Melinda Gates Foundation, the Church of Jesus Christ of Latter-day Saints, Education Cannot Wait, Kuwait Finance House, Qatar Charity, and Thani Bin Abdullah Bin Thani Al Thani Humanitarian Fund.