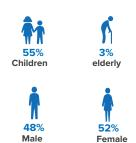
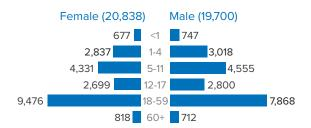


June 2019

Refugees (individuals) by age and qender breakdown (Source: RRRC/UNHCR)

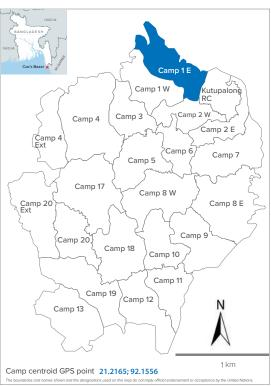




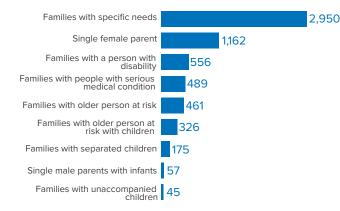
Shamimul Haq Pavel paveladmin24@gmail.com; camp3rrrc@gmail.com +880 17 1331 4757/18 4746 6803 **SMS** Agency **BRAC** Helen Colon Omana helen.colon@brac.net +880 18 4453 0164 Camp area 633,583 sq.m Total households 9,333 Total individuals 40,538 Population density 14 (sq.m per person) Children under 17 yrs. 21,664 2 Elephant watch towers Fire points 46 Information points 3 Distribution centers (all type) 0 Police posts 11 Refugees (individuals) relocated from the camp

Camp in Charge

RRRC



Refugees (HHs) with specific needs (Source: RRRC/UNHCR)



Site Management (SM) (Source: UNHCR/BRAC)

| Camp coordination meeting | Bi-weekly |
|---|-----------|
| ■ Emergency response coordination meeting | Weekly |
| Presence of service monitoring agency | Yes |
| ■ Feedback / complaint mechanism functioning | Yes |
| Safety Unit Volunteer (SUVs) functioning | Yes |
| No. of partners reached by CCCM trainings | 16 |
| No. of refugees committees | 3 |

No. of partners' presence by sector (28)

Assessment

| (Source | e: Sector/Sub-sector 4Ws, | BRAC) |
|----------|---------------------------|--|
| | Site Management | BRAC |
| 1 | Protection | TAI, HI |
| *1 | GBV | RTMI, CARE/COAST, RI, TAI, IRC |
| 1 | Child Protection | BRAC, HI, SCI, RI, CODEC, BITA, IRC |
| | Shelter/NFIs | BRAC, BDRCS, Tearfund/CCDB, Tearfund/COAST, CIB |
| 7 | WASH | BRAC, ACF |
| | Nutrition | TDH, BRAC, MI/GK |
| *** | Health | BRAC, RTMI, HI, MI/GK |
| | Education | CODEC, NRC, SCI, SCI/YPSA, BRAC, Plan, DAM, COAST, RISDA, COTE, MUKTI, CIB |
| | CwC | ACF, BRAC, SCI, TAI, BITA |
| a | Food Security | WFP, BRAC |
| | Environment | IUCN |

Protection (Source: Protection Sector/BRAC)

| No. of child friendly spaces | 12 |
|---|-------|
| No. of counselling centres | 2 |
| No. of mental health service centres (MHSC) | 1 |
| No. of health facility with GBV CM/PSS | 0 |
| No. of integrated community centres | 1 |
| No. of children benefitting from PSS activities | 1,090 |
| No. of individuals benefitting from life skills and | 371 |
| resilience programming | |
| No. of safe space for women and girls (SSWG) | 3 |
| No. of women led community centre (WLCC) | 0 |

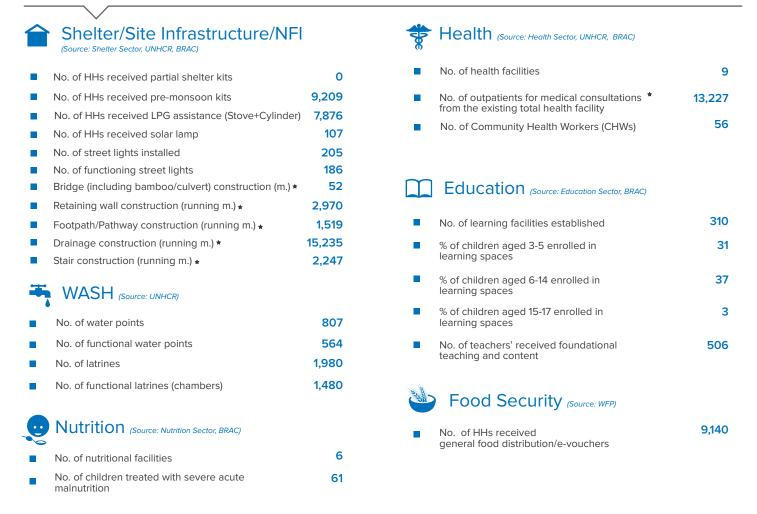
Camp Profile focused on the effective & efficient rolling out coordination and good governance at camp level, continuity and measuring of services & its minimum standard as being agreed by the respective sectors.

The data used in the camp profile have been extracted from secondary and tertiary sources such as ISCG/Sector/WGs,

HELVETAS/REACH, NPM/IOM



June 2019



Site management service monitoring

| Secto | r | Indicator | Sector standard | April, 2019 achievement | June, 2019 achievement |
|-------|-----------------|---|--------------------|----------------------------|---------------------------|
| | Site Management | Presence of camp manager/administrator | Yes/No | Yes | Yes |
| | Protection | % of persons reached by community-led messaging on key protection risks | 100% | TBC | 152% |
| | Shelter | Usable area per person (sq.m) | 20 | 16 | 16 |
| - | WASH | No. of persons per water point | 250 | 50 | 50 |
| | | No. of persons per latrine | 20 | 20 | 20 |
| | Health | No. of persons per health facility | 6,000 | 4,504 | 4,504 |
| | Education | % of children access to teaching & learning centre | 100% | 58% | 155% |
| | Food Security | % of HHs received general food distribution/e-vouchers | 100% | 102% | 98% |
| | | | | | |



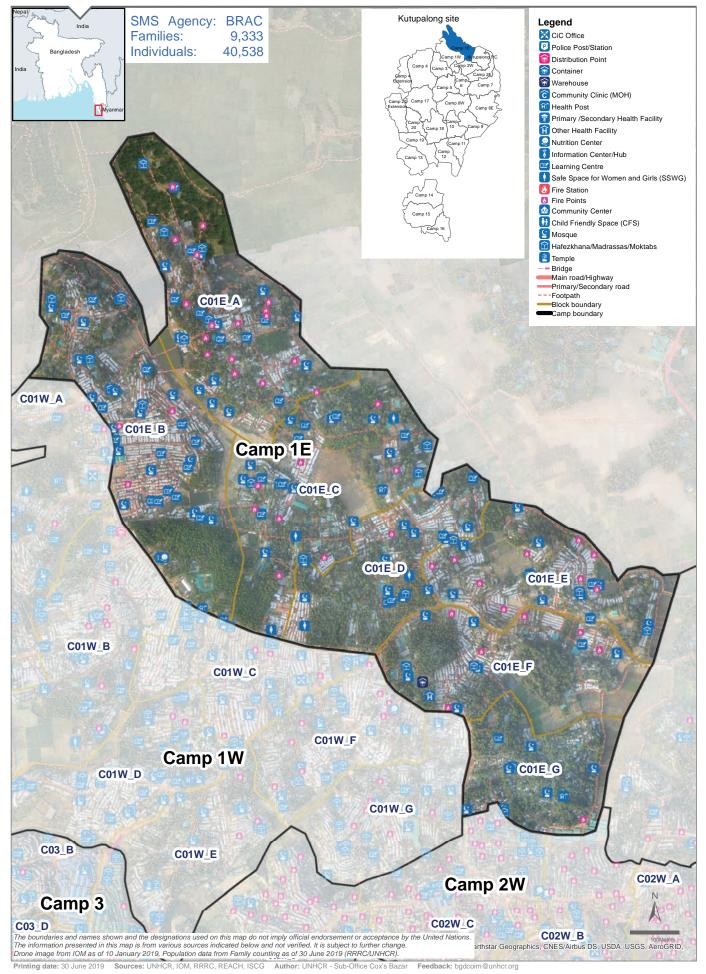
Less than 50%/minimum standard



50-80%/minimum standard

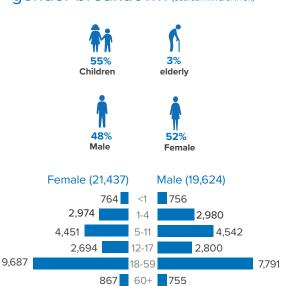






June 2019

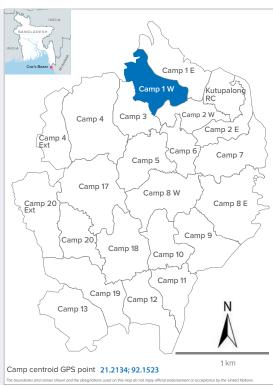
Refugees (individuals) by age and gender breakdown (Source: RRRC/UNHCR)



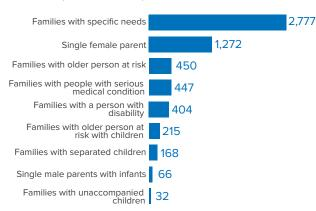
Shamimul Haq Pavel paveladmin24@gmail.com; camp3rrrc@gmail.com +880 17 1331 4757/18 4746 6803 **SMS** Agency **ACTED** Madeline Green Armytage madeline.green-armytage@acted.org +880 18 3207 5570 534,394 sq.m Camp area Total households 9,477 Total individuals 41,061 Population density 10 (sq.m per person) 21,961 Children under 17 yrs. Elephant watch towers 3 Fire points 40 2 Information points Distribution centers (all type) 4 0 Police posts 53 Refugees (individuals) relocated from the camp

Camp in Charge

RRRC



Refugees (HHs) with specific needs (Source: RRRC/UNHCR)



Site Management (SM) (Source: UNHCR/ACTED)

| Camp coordination meeting | Bi-weekly |
|--|-----------|
| Emergency response coordination meeting | Weekly |
| Presence of service monitoring agency | Yes |
| Feedback / complaint mechanism functioning | Yes |
| Safety Unit Volunteer (SUVs) functioning | Yes |
| No. of partners reached by CCCM trainings | 27 |
| No. of refugees committees | 4 |

No. of partners' presence by sector (30) Protection (Source: Protection Sector, UNHCR/BRAC)

| (Source: Sector/Sub-sector 4V | Vs, ACTED) |
|-------------------------------|---|
| Site Managemen | nt HELVETAS/ACTED |
| Protection Protection | TAI, HI |
| ₩ GBV | TAI, CARE/COAST, MUKTI, RI, RTMI, DCA, CPI, IRC |
| Child Protection | RI, BRAC, HI, SCI, CODEC, BITA, IRC |
| Shelter/NFIs | BRAC, CARITAS, BDRCS, Tearfund/CCDB, MUKTI, CIB |
| WASH | BRAC, ACF |
| Nutrition | TDH, ACF, BRAC |
| # Health | GK, HI, RTMI, CPI, HAEFA |
| Education Education | CODEC, NRC, SCI, BRAC, Plan, MUKTI, COAST, COTE |
| T AND CWC | BRAC, SCI, TAI |
| Food Security | BRAC, SCI, YPSA |

IUCN, CNRS

Environment

Assessment

| No. of child friendly spaces | 14 |
|---|-------|
| No. of counselling centres | 1 |
| No. of mental health service centres (MHSC) | 1 |
| No. of health facility with GBV CM/PSS | 0 |
| No. of integrated community centres | 1 |
| No. of children benefitting from PSS activities | 1,322 |
| No. of individuals benefitting from life skills and | 1,034 |
| resilience programming | |
| No. of safe space for women and girls (SSWG) | 2 |
| No. of women led community centre (WLCC) | 0 |
| | |

Camp Profile focused on the effective & efficient rolling out coordination and good governance at camp level, continuity and measuring of services & its minimum standard as being agreed by the respective sectors.

The data used in the camp profile have been extracted from secondary and tertiary sources such as ISCG/Sector/WGs,

HELVETAS/REACH, NPM/IOM



June 2019

| | Shelter/Site Infrastructure/NFI (Source: Shelter Sector, UNHCR) | | | Health (Source: Health Sector, UNHCR, ACTED) | |
|----------|---|--------|-----------|--|-------|
| | No. of HHs received partial shelter kits | 0 | • | No. of health facilities | 3 |
| | No. of HHs received tie-down kits | 9,253 | • | No. of outpatients for medical consultations * from the existing total health facility | 3,659 |
| | No. of HHs received LPG assistance (Stove+Cylinder) | 9,420 | | No. of Community Health Workers (CHWs) | 57 |
| | No. of HHs received solar lamp | 57 | | ., | |
| | No. of street lights installed | 103 | | | |
| | No. of functional street lights | 29 | | | |
| | Bridge (including bamboo/culvert) construction (m.) * | 250 | \bigcap | Education (Source: Education Sector) | |
| | Retaining wall construction (running m.) ★ | 7,360 | | | |
| | Footpath/Pathway construction (running m.) * | 1,557 | | No. of learning facilities established | 244 |
| | Drainage construction (running m.) ★ | 14,914 | | % of children aged 3-5 enrolled in | 17 |
| | Stair construction (running m.) ★ | 4,399 | _ | learning spaces | ., |
| = | WASH (Source: UNHCR) | | • | % of children aged 6-14 enrolled in learning spaces | 27 |
| • | No. of water points | 703 | • | % of children aged 15-17 enrolled in learning spaces | 1 |
| | No. of functional water points | 492 | | No. of teachers' received foundational | 214 |
| | No. of latrines | 1,496 | | teaching and content | |
| • | No. of functional latrines (chambers) | 1,099 | | Food Security (Source: WFP) | |
| | Nutrition (Source: Nutrition Sector, ACTED) | | • | No. of HHs received general food distribution/e-vouchers | 8,494 |
| | No. of nutritional facilities | 4 | | | |
| • | No. of children treated with severe acute malnutrition | 80 | | | |

Site management service monitoring

| Secto | r | Indicator | Sector standard | April, 2019 achievement | June, 2019 achievement |
|-------|-----------------|---|--------------------|----------------------------|---------------------------|
| | Site Management | Presence of camp manager/administrator | Yes/No | Yes | Yes |
| | Protection | % of persons reached by community-led messaging on key protection risks | 100% | TBC | 129% |
| | Shelter | Usable area per person (sq.m) | 20 | 13 | 13 |
| - | WASH | No. of persons per water point | 250 | 58 | 58 |
| | | No. of persons per latrine | 20 | 27 | 27 |
| | Health | No. of persons per health facility | 6,000 | 2,931 | 13,687 |
| | Education | % of children access to teaching & learning centre | 100% | 46% | 41% |
| | Food Security | % of HHs received general food distribution/e-vouchers | 100% | 80% | 80% |
| | | | | | |



Less than 50%/minimum standard

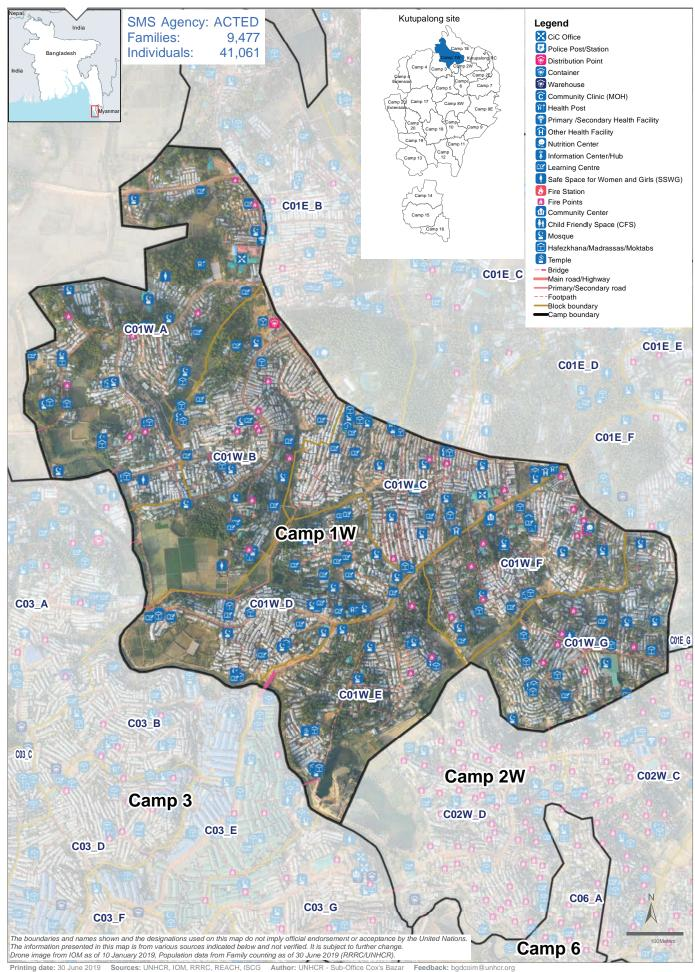


50-80%/minimum standard



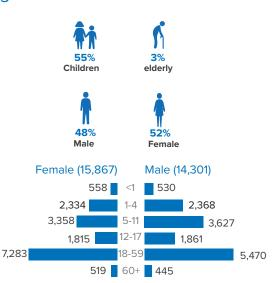


as of 30 Junel 201



June 2019

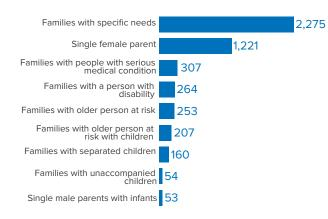
Refugees (individuals) by age and Camp in Charge gender breakdown (Source: RRRC/UNHCR)



| oump in onarge | KKKC | |
|------------------------------|---------|----|
| Md. Rezaul Karim | | |
| camp2e@rrrc.gov.bd | | IN |
| +880 18 1935 9953 | | |
| SMS Agency | DRC | |
| Fazlur Rahman | | |
| fazlur.rahman@drc.ngo | | |
| +880 18 6871 0443 | | |
| Camp area 390,85 | 33 sq.m | |
| Total households | 7,299 | |
| Total individuals | 30,168 | |
| Population density | 11 | |
| (sq.m per person) | | |
| Children under 17 yrs. | 16,451 | |
| Elephant watch towers | 0 | |
| Fire points | 207 | |
| Information points | 2 | |
| Distribution centers (all ty | pe) 1 | |
| Police posts | 0 | |
| Refugees (individuals) | 0 | (|
| relocated from the camp | | T |




Refugees (HHs) with specific needs (Source: RRRC/UNHCR)



Site Management (SM) (Source: UNHCR/DRC)

| Camp coordination meeting | Bi-weekly |
|--|-----------|
| Emergency response coordination meeting | Bi-weekly |
| Presence of service monitoring agency | Yes |
| Feedback / complaint mechanism functioning | Yes |
| Safety Unit Volunteer (SUVs) functioning | Yes |
| No. of partners reached by CCCM trainings | 17 |
| No. of refugees committees | 23 |

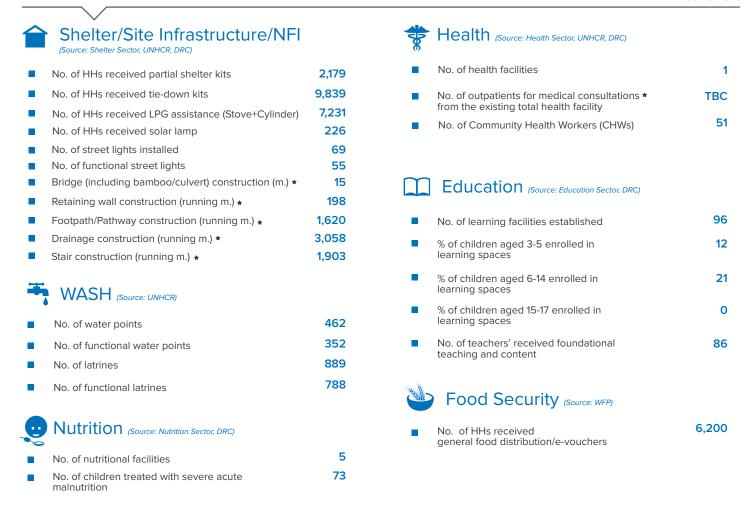
No. of partners' presence by sector (17) Protection (Source: Protection Sector, UNHCR)



| No. of child friendly spaces | 2 |
|--|-----|
| No. of counselling centres | 2 |
| No. of mental health service centres (MHSC) | 0 |
| No. of health facility with GBV CM/PSS | 0 |
| No. of integrated community centres | 1 |
| No. of children benefitting from PSS activities | 569 |
| No. of individuals benefitting from life skills and resilience programming | 249 |
| No. of safe space for women and girls (SSWG) | 1 |
| No. of women led community centre (WLCC) | 0 |



June 2019



Site management service monitoring

| Secto | or | Indicator | Sector standard | April, 2019 achievement | June, 2019 achievement |
|-------|-----------------|---|--------------------|----------------------------|---------------------------|
| | Site Management | Presence of camp manager/administrator | Yes/No | Yes | Yes |
| | Protection | % of persons reached by community-led messaging on key protection risks | 100% | TBC | 39% |
| | Shelter | Usable area per person (sq.m) | 20 | 13 | 13 |
| - | WASH | No. of persons per water point | 250 | 65 | 65 |
| | | No. of persons per latrine | 20 | 34 | 34 |
| * | Health | No. of persons per health facility | 6,000 | 30,162 | 30,168 |
| | Education | % of children access to teaching & learning centre | 100% | 29% | 31% |
| | Food Security | % of HHs received general food distribution/e-vouchers | 100% | 87% | 85% |
| | | | | | |



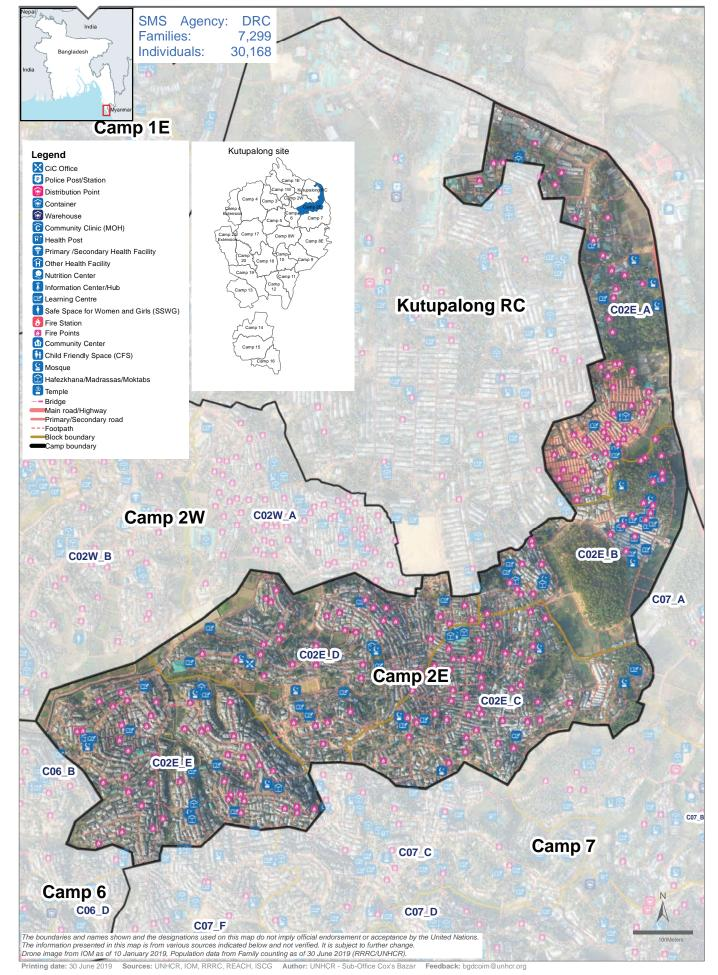
Less than 50%/minimum standard



50-80%/minimum standard

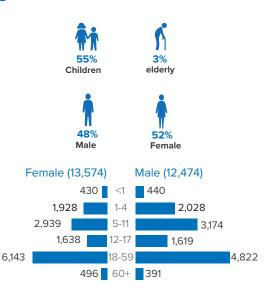




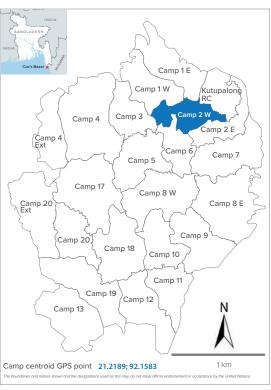


June 2019

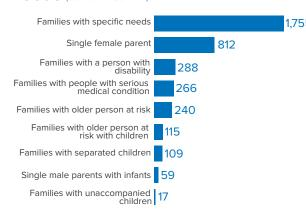
Refugees (individuals) by age and gender breakdown (Source: RRRC/UNHCR)



| Camp in Charge RR | RC | | | | |
|--|------------------|--|--|--|--|
| Md. Rezaul Karim | Md. Rezaul Karim | | | | |
| camp2rrrc@gmail.com | | | | | |
| +880 18 1935 9953 | | | | | |
| SMS Agency D | RC | | | | |
| Md. Salahuddin | | | | | |
| md.salahuddin@drc.ngo | | | | | |
| +880 17 2215 2417 | | | | | |
| | | | | | |
| Camp area 391,861 s | q.m | | | | |
| Total households 5, | 979 | | | | |
| Total individuals 26, | 048 | | | | |
| Population density | 10 | | | | |
| (sq.m per person) | | | | | |
| Children under 17 yrs. 14 | ,196 | | | | |
| Elephant watch towers | 0 | | | | |
| Fire points | 216 | | | | |
| Information points | 2 | | | | |
| Distribution centers (all type) | 7 | | | | |
| Police posts | 0 | | | | |
| Refugees (individuals) relocated from the camp | 212 | | | | |



Refugees (HHs) with specific needs (Source: RRRC/UNHCR)



Site Management (SM) (Source: UNHCR/DRC)

| Camp coordination meeting | Bi-weekly |
|--|-----------|
| Emergency response coordination meeting | N/A |
| Presence of service monitoring agency | Yes |
| Feedback / complaint mechanism functioning | Yes |
| Safety Unit Volunteer (SUVs) functioning | Yes |
| No. of partners reached by CCCM trainings | 41 |
| No. of refugees committees | 17 |

No. of partners' presence by sector (22)

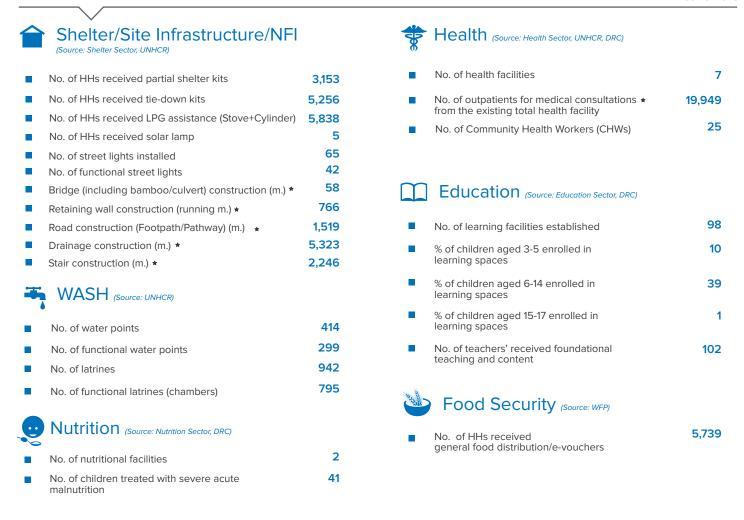


| F | Protection | (Source: Protection Sector, UNHCR) |
|---|------------|------------------------------------|
|---|------------|------------------------------------|

| No. of child friendly spaces | 4 |
|---|-----|
| No. of counselling centres | 1 |
| No. of mental health service centres (MHSC) | 1 |
| No. of health facility with GBV CM/PSS | 0 |
| No. of integrated community centres | 1 |
| No. of children benefitting from PSS activities | 257 |
| No. of individuals benefitting from life skills and | 59 |
| resilience programming | |
| No. of safe space for women and girls (SSWG) | 1 |
| No. of women led community centre (WLCC) | 1 |



June 2019



Site management service monitoring

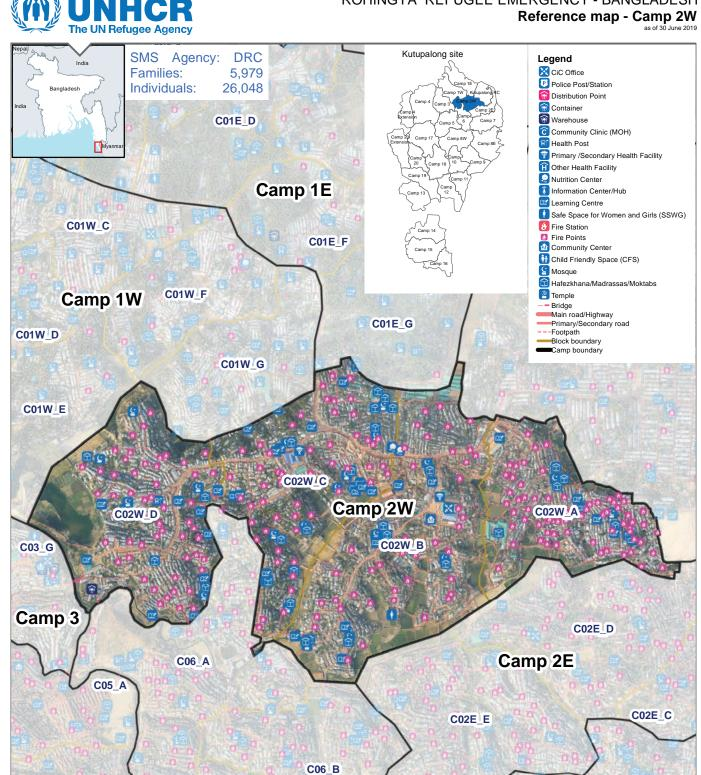
| Secto | or | Indicator | Sector standard | April,2019 achievement | June,2019 achievement | |
|------------|-----------------|---|--------------------|---------------------------|--------------------------|--|
| AND | Site Management | Presence of camp manager/administrator | Yes/No | Yes | Yes | |
| | Protection | % of persons reached by community-led messaging on key protection risks | 100% | TBC | 56% | |
| | Shelter | Usable area per person (sq.m) | 20 | 15 | 15 | |
| - | WASH | No. of persons per water point | 250 | 63 | 63 | |
| | | No. of persons per latrine | 20 | 28 | 28 | |
| | Health | No. of persons per health facility | 6,000 | 2,891 | 3,721 | |
| | Education | % of children access to teaching & learning centre | 100% | 45% | 46% | |
| | Food Security | % of HHs received general food distribution/e-vouchers | 100% | 99% | 96% | |
| | | | | | | |











The boundaries and names shown and the designations used on this map do not imply official endorsement or acceptance by the United Nations. The information presented in this map is from various sources indicated below and not verified. It is subject to further change. Drone image from IOM as of 10 January 2019, Population data from Family counting as of 30 June 2019 (RRRC/UNHCR).

Printing date: 30 June 2019 Sources: UNHCR, IOM, RRRC, REACH, ISCG Author: UNHCR - Sub-Office Cox's Bazar Feedback: bgdccim@unhcr.org C07_G

C06_D

Camp 6

C06 C

C05_C

Camp 5

C05_D

C07_C

C07_D

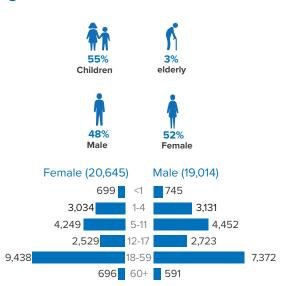
C07_E

C07 F

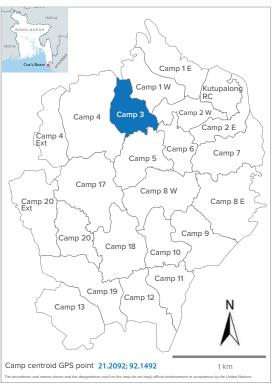
Camp 7

June 2019

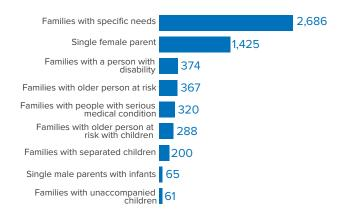
Refugees (individuals) by age and gender breakdown (Source: RRRC/UNHCR)



Camp in Charge RRRC Shamimul Haq Pavel paveladmin24@gmail.com; camp3rrrc@gmail.com +880 17 1331 4757/18 4746 6803 **SMS** Agency **ACTED** Rahul Doddi rahul.doddi@acted.org +880 18 5120 1369 453,561 sq.m Camp area 9,200 Total households Total individuals 39,659 Population density 9 (sq.m per person) 21.562 Children under 17 yrs. Elephant watch towers 1 Fire points 47 Information points 3 Distribution centers (all type) Police posts 897 Refugees (individuals) relocated from the camp




Refugees (HHs) with specific needs (Source: RRRC/UNHCR)



Site Management (SM) (Source: UNHCR/ACTED)

| Camp coordination meeting | weekly |
|--|-----------|
| Emergency response coordination meeting | Bi-weekly |
| Presence of service monitoring agency | Yes |
| Feedback / complaint mechanism functioning | Yes |
| Safety Unit Volunteer (SUVs) functioning | Yes |
| No. of partners reached by CCCM trainings | 2 |
| No. of refugees committees | 3 |

No. of partners' presence by sector (30) Protection (Source: Protection Sector, UNHCR/ACTED)



| No. of child friendly spaces | 29 |
|--|-----|
| No. of counselling centres | 3 |
| No. of mental health service centres (MHSC) | 3 |
| No. of health facility with GBV CM/PSS | 0 |
| No. of integrated community centres | 1 |
| No. of children benefitting from PSS activities | 937 |
| No. of individuals benefitting from life skills and resilience programming | 564 |
| No. of safe space for women and girls (SSWG) | 3 |
| No. of women led community centre (WLCC) | 0 |



June 2019

| | Shelter/Site Infrastructure/NFI (Source: Shelter Sector, UNHCR) | | Doc | Health (Source: Health Sector, UNHCR, ACTED) | |
|----------|---|-------|----------------|--|--------|
| | No. of HHs received partial shelter kits | 0 | • | No. of health facilities | 8 |
| | No. of HHs received tie-down kits | 8,381 | • | No. of outpatients for medical consultations * | 24,257 |
| | No. of HHs received LPG assistance (Stove+Cylinder) | 7,526 | _ | from the existing total health facility | 52 |
| | No. of HHs received solar lamp | 21 | | No. of Community Health Workers (CHWs) | 32 |
| | No. of street lights installed | 505 | | | |
| | No. of functional street lights | 147 | | | |
| | Bridge (including bamboo/culvert) construction (m.) * | 361 | \square | Education (Source: Education Sector) | |
| | Retaining wall construction (running m.) ★ | 3,400 | | | |
| | Footpath/Pathway construction (running m.) ★ | 918 | | No. of learning facilities established | 278 |
| | Drainage construction (running m.) ★ | 8,890 | | % of children aged 3-5 enrolled in | 16 |
| | Stair construction (running m.) ★ | 3,040 | | learning spaces | |
| - | WASH (Source: UNHCR) | | | % of children aged 6-14 enrolled in learning spaces % of children aged 15-17 enrolled in | 29 |
| | No. of water points | 779 | | learning spaces | |
| | No. of functional water points | 587 | | No. of teachers' received foundational teaching and content | 272 |
| | No. of latrines | 2,171 | | | |
| • | No. of functional latrines (chambers) | 1,645 | | Food Security (Source: WFP) | |
| 6 | Nutrition (Source: Nutrition Sector, ACTED) | | • | No. of HHs received general food distribution/e-vouchers | 8,152 |
| | No. of nutritional facilities | 4 | | | |
| • | No. of children treated with severe acute malnutrition | 124 | | | |
| | | | | | |

Site management service monitoring

| Secto | or | Indicator | Sector standard | April, 2019 achievement | June, 2019 achievement |
|-------|-----------------|---|--------------------|----------------------------|---------------------------|
| | Site Management | Presence of camp manager/administrator | Yes/No | Yes | Yes |
| | Protection | % of persons reached by community-led messaging on key protection risks | 100% | TBC | 19% |
| | Shelter | Usable area per person (sq.m) | 20 | 11 | 11 |
| - | WASH | No. of persons per water point | 250 | 51 | 51 |
| | | No. of persons per latrine | 20 | 18 | 18 |
| | Health | No. of persons per health facility | 6,000 | 3,602 | 4,957 |
| | Education | % of children access to teaching & learning centre | 100% | 36% | 42% |
| | Food Security | % of HHs received general food distribution/e-vouchers | 100% | 87% | 89% |
| | | | | | |



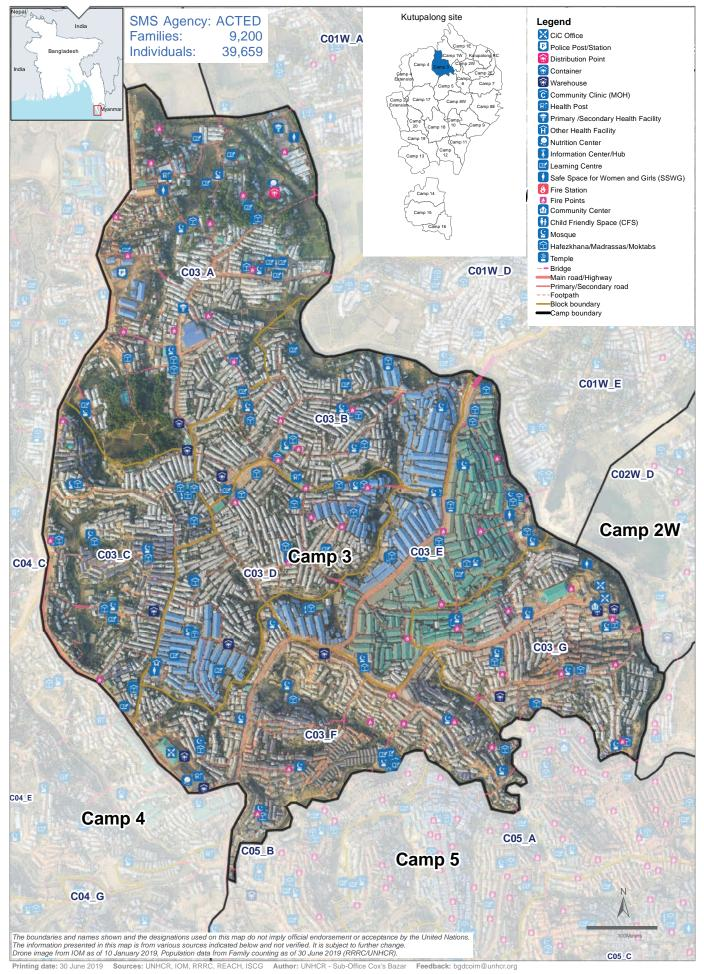
Less than 50%/minimum standard



50-80%/minimum standard

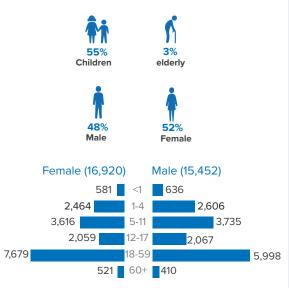






June 2019

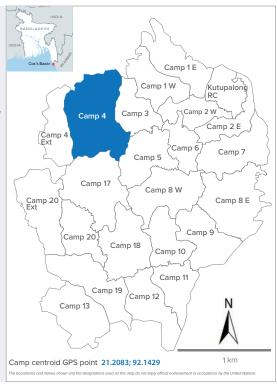
Refugees (individuals) by age and gender breakdown (Source: RRRC/UNHCR)



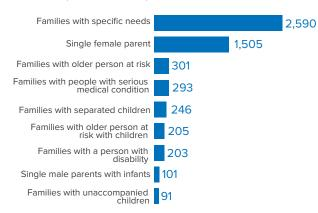
Shamimul Haq Pavel paveladmin24@gmail.com; camp3rrrc@gmail.com +880 17 1331 4757/18 4746 6803 **SMS** Agency **ACTED** Tasnimul Haque Shawon coxbazar.siteofficer-camp4@acted.org +880 18 5757 3969 1,155,140 sq.m Camp area Total households 7,943 Total individuals 32,372 Population density 27 (sq.m per person) Children under 17 yrs. 17,764 Elephant watch towers 10 Fire points 7 8 Information points 8 Distribution centers (all type) 0 Police posts Refugees (individuals) relocated from the camp

Camp in Charge

RRRC



Refugees (HHs) with specific needs (Source: RRRC/UNHCR)



Site Management (SM) (Source: UNHCR/ACTED)

| Camp coordination meeting | Bi-weekly |
|--|-----------|
| Emergency response coordination meeting | Bi-weekly |
| Presence of service monitoring agency | Yes |
| Feedback / complaint mechanism functioning | Yes |
| Safety Unit Volunteer (SUVs) functioning | Yes |
| No. of partners reached by CCCM trainings | 4 |
| No. of refugees committees | 3 |

No. of partners' presence by sector (39) Protection (Source: Protection Sector, UNHCR/ACTED)

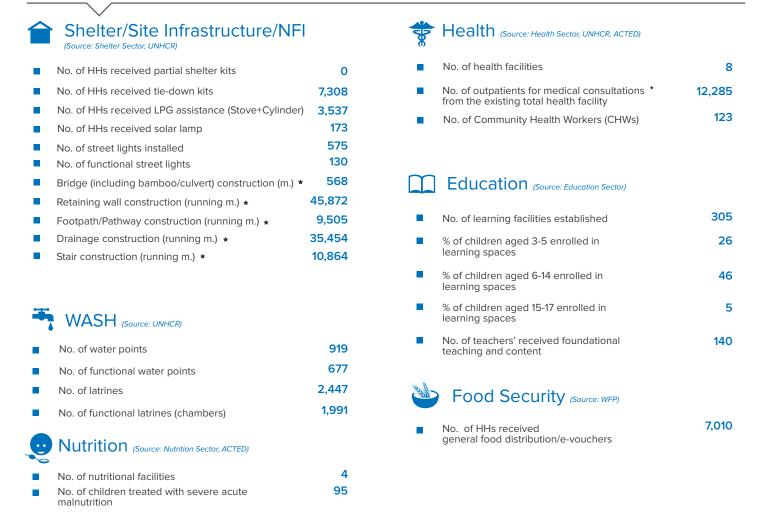
(Source: Sector/Sub-sector 4Ws, ACTED)

| (Jource, Sector/Sub-sector 4W3, ACTED) | | | | |
|--|------------------|--|--|--|
| AN | Site Management | HELVETAS/ACTED (SMS) | | |
| | Protection | BNWLA, BRAC, HI, OXFAM, AAB | | |
| * | GBV | BNWLA, BRAC, RTMI, DCA, PULSE, OXFAM, MUKTI, TAI, IRC, AAB, GNB | | |
| 41 | Child Protection | SCI, TDH, HI, CODEC, BITA,TdH, CARITAS | | |
| | Shelter/NFIs | CARITAS, OXFAM, BDRCS, BRAC, APCD | | |
| = | WASH | OXFAM, ACF, BRAC | | |
| 9 | Nutrition | SCI, TDH, ACF, SARPV, WVI, CWW | | |
| *** | Health | GK, RTMI, HI, PHD, CPI, HF, ORBIS, SCI, BDRCS | | |
| | Education | CODEC, NRC, SCI, SCI/YPSA, DAM, MUKTI, OBAT/Prantic, COTE, AFF | | |
| T thi | CwC | BRAC, SCI, TAI | | |
| & | Food Security | AAB, YPSA, BRAC, OXFAM, SCI | | |
| | Environment | IUCN, CNRS | | |
| G | Assessment | HELVETAS/REACH, NPM/IOM, | | |

| No. of child friendly spaces | 24 |
|---|-------|
| No. of counselling centres | 6 |
| No. of mental health service centres (MHSC) | 1 |
| No. of health facility with GBV CM/PSS | 0 |
| No. of integrated community centres | 6 |
| No. of children benefitting from PSS activities | 6,392 |
| No. of individuals benefitting from life skills and | 2,429 |
| resilience programming | |
| No. of safe space for women and girls (SSWG) | 6 |
| No. of women led community centre (WLCC) | 0 |



June 2019



Site management service monitoring

| Sector | | Indicator | Sector standard | April, 2019 achievement | June, 2019 achievement |
|--------|--------------|---|--------------------|-------------------------|---------------------------|
| Site N | Management (| Presence of camp manager/administrator | Yes/No | Yes | Yes |
| Prote | ction | % of persons reached by community-led messaging on key protection risks | 100% | TBC | 27% |
| Shelt | er | Usable area per person (sq.m) | 20 | 36 | 36 |
| WASH | 4 | No. of persons per water point | 250 | 35 | 35 |
| | | No. of persons per latrine | 20 | 13 | 13 |
| Healt | h | No. of persons per health facility | 6,000 | 2,946 | 4,047 |
| Educa | ation | % of children access to teaching & learning centre | 100% | 74% | 72% |
| Food | Security | % of HHs received general food distribution/e-vouchers | 100% | 90% | 88% |
| | | | | | |



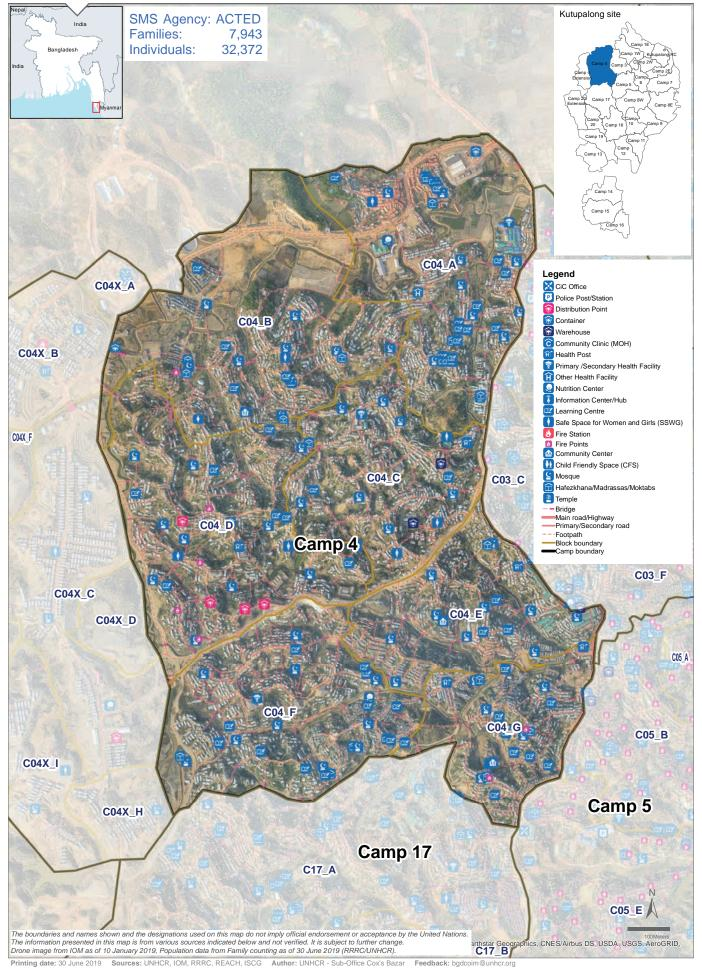
Less than 50%/minimum standard



50-80%/minimum standard



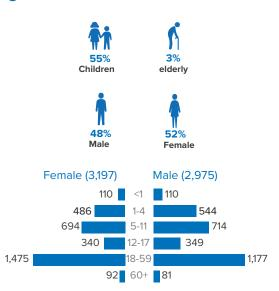




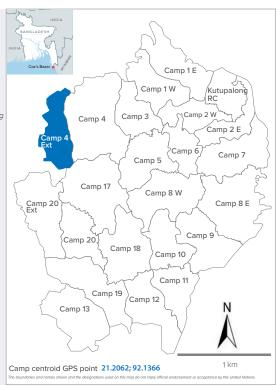
Camp profile: Camp 4 Extension

June 2019

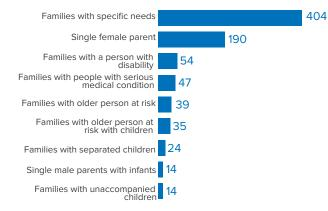
Refugees (individuals) by age and qender breakdown (Source: RRRC/UNHCR)



Camp in Charge RRRC Shamimul Haq Pavel paveladmin24@gmail.com; camp3rrrc@gmail.com +880 17 1331 4757/18 4746 6803 **SMS** Agency **ACTED** Ahmed Istiaque coxbazar.siteofficer-camp4ext@acted.org +880 17 1117 8988 497,476 sq.m Camp area 1,492 Total households Total individuals 6,172 Population density 80 (sq.m per person) Children under 17 yrs. 3,347 Elephant watch towers 5 Fire points 0 Information points 0 4 Distribution centers (all type) 0 Police posts 0 Refugees (individuals) relocated from the camp




Refugees (HHs) with specific needs (Source: RRRC/UNHCR)



Site Management (SM) (Source: UNHCR/ACTED)

| Camp coordination meeting | Bi-weekly |
|--|-----------|
| Emergency response coordination meeting | Bi-weekly |
| Presence of service monitoring agency | Yes |
| Feedback / complaint mechanism functioning | Yes |
| Safety Unit Volunteer (SUVs) functioning | Yes |
| No. of partners reached by CCCM trainings | 4 |
| No. of refugees committees | 2 |

No. of partners' presence by sector (14)



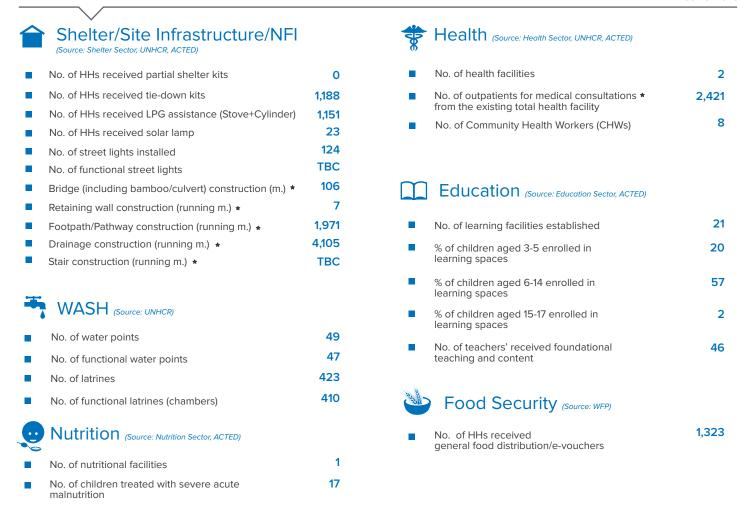
Protection (Source: Protection Sector, UNHCR/ACTED)

| No. of child friendly spaces | 9 |
|---|---|
| No. of counselling centres | 0 |
| No. of mental health service centres (MHSC) | 1 |
| No. of health facility with GBV CM/PSS | 1 |
| No. of integrated community centres | 1 |
| No. of children benefitting from PSS activities | 0 |
| No. of individuals benefitting from life skills and | 0 |
| resilience programming | |
| No. of safe space for women and girls (SSWG) | 1 |
| No. of women led community centre (WLCC) | 0 |



Camp profile: Camp 4 Extension

June 2019



Site management service monitoring

| Secto | r | Indicator | Sector standard | April, 2019 achievement | June, 2019 achievement |
|-------|-----------------|---|--------------------|----------------------------|---------------------------|
| | Site Management | Presence of camp manager/administrator | Yes/No | Yes | Yes |
| | Protection | % of persons reached by community-led messaging on key protection risks | 100% | TBC | 5% |
| | Shelter | Usable area per person (sq.m) | 20 | 80 | 80 |
| - | WASH | No. of persons per water point | 250 | 126 | 126 |
| | | No. of persons per latrine | 20 | 17 | 17 |
| | Health | No. of persons per health facility | 6,000 | 3,096 | 3,086 |
| | Education | % of children access to teaching & learning centre | 100% | 72% | 73% |
| | Food Security | % of HHs received general food distribution/e-vouchers | 100% | 88% | 89% |
| | | | | | |



Less than 50%/minimum standard

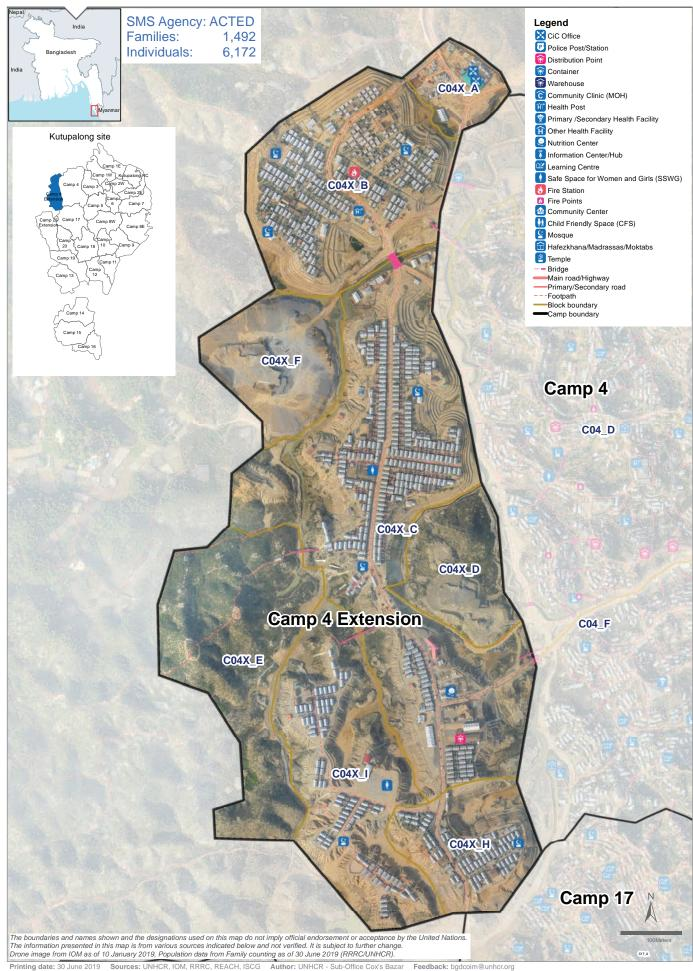


50-80%/minimum standard





as of 30 June 2019



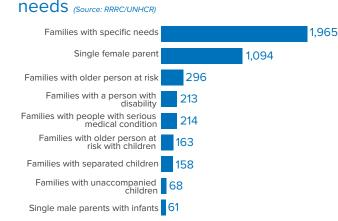
June 2019

Refugees (individuals) by age and qender breakdown (Source: RRRC/UNHCR)



| | Female (1 | 3,124) | | Male (| 11,998) | |
|-------|-----------|--------|-------|--------|---------|-------|
| | | 435 | <1 | 473 | | |
| | 1,963 | | 1-4 | | 2,028 | |
| | 2,779 | | 5-11 | | 2,830 | |
| | 1,53 | 9 | 12-17 | | 1,622 | |
| 5,943 | | | 18-59 | | | 4,623 |
| | | 465 | 60+ | 422 | | |

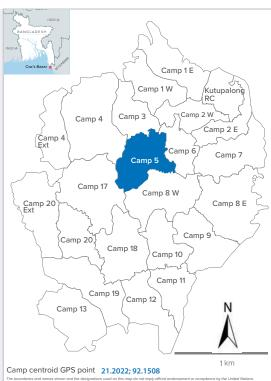
Refugees (HHs) with specific



Abu Saleh Md. Obaidullah obaidollah@gmail.com; camp5rrrc@gmail.com +880 17 3129 1855/18 4746 6805 **SMS** Agency DRC Md. Shabbir Mortuja shabbir.mortuja@drc.ngo +880 17 7750 0746 Camp area 615,297 sq.m 6,048 Total households Total individuals 25,122 Population density 14 (sq.m per person) 13,669 Children under 17 yrs. Elephant watch towers 0 191 Fire points 2 Information points 2 Distribution centers (all type) 1 Police posts 27 Refugees (individuals) relocated from the camp

RRRC

Camp in Charge



Site Management (SM) (Source: UNHCR/DRC)

| Camp coordination meeting | Bi-weekly |
|--|-----------|
| Emergency response coordination meeting | Weekly |
| Presence of service monitoring agency | Yes |
| Feedback / complaint mechanism functioning | Yes |
| Safety Unit Volunteer (SUVs) functioning | Yes |
| No. of partners reached by CCCM trainings | 22 |
| No. of refugees committees | 8 |

No. of partners' presence by sector (32) Protection (Source: Protection Sector, UNHCR/DRC)



| No. of child friendly spaces | 8 |
|---|-----|
| No. of counselling centres | 2 |
| No. of mental health service centres (MHSC) | 1 |
| No. of health facility with GBV CM/PSS | 1 |
| No. of integrated community centres | 0 |
| No. of children benefitting from PSS activities | 383 |
| No. of individuals benefitting from life skills and | 101 |
| resilience programming | |
| No. of safe space for women and girls (SSWG) | 1 |
| No. of women led community centre (WLCC) | 0 |



June 2019

| | Shelter/Site Infrastructure/NFI (Source: Shelter Sector, UNHCR) | | Health (Source: Health Sector, UNHCR, DRC) | |
|----------|--|----------------|---|-------|
| | No. of HHs received partial shelter kits | 430 | No. of health facilities | 13 |
| | No. of HHs received tie-down kits | 6,793 | ■ No. of outpatients for medical consultations ★ | 1,711 |
| | No. of HHs received LPG assistance (Stove+Cylinder) No. of HHs received solar lamp | 5,934 36 | from the existing total health facility No. of Community Health Workers (CHWs) | 18 |
| | No. of street lights installed No. of functional street lights | 52 47 | | |
| | Bridge (including bamboo/culvert) construction (m.) * Retaining wall construction (running m.) * | 758 566 | Education (Source: Education Sector, DRC) | |
| | Footpath/Pathway construction (running m.) * | 4,109 | No. of learning facilities established | 118 |
| | Drainage construction (running m.) ★ Stair construction (running m.) ★ | 4,425 2,932 | % of children aged 3-5 enrolled in learning spaces | 16 |
| 4 | WASH (Source: UNHCR) | | % of children aged 6-14 enrolled in learning spaces | 45 |
| • | No. of water points | 669 | % of children aged 15-17 enrolled in learning spaces | 1 |
| | No. of functional water points | 451 | No. of teachers' received foundational teaching and content | 166 |
| | No. of latrines | 1,869 | teaching and content | |
| • | No. of functional latrines (chambers) | 1,444 | Food Security (Source: WFP) | |
| © | Nutrition (Source: Nutrition Sector, DRC) | | No. of HHs received general food distribution/e-vouchers | 5,447 |
| | No. of nutritional facilities | 3 | J | |
| | No. of children treated with severe acute malnutrition | 131 | | |

Site management service monitoring

| Sector | | Indicator | Sector standard | April, 2019 achievement | June, 2019 achievement |
|--------|-----------------|---|--------------------|-------------------------|---------------------------|
| | Site Management | Presence of camp manager/administrator | Yes/No | Yes | Yes |
| | Protection | % of persons reached by community-led messaging on key protection risks | 100% | TBC | 0% |
| | Shelter | Usable area per person (sq.m) | 20 | 24 | 24 |
| - | WASH | No. of persons per water point | 250 | 38 | 38 |
| | | No. of persons per latrine | 20 | 13 | 13 |
| | Health | No. of persons per health facility | 6,000 | 4,187 | 1,932 |
| | Education | % of children access to teaching & learning centre | 100% | 64% | 58% |
| | Food Security | % of HHs received general food distribution/e-vouchers | 100% | 88% | 90% |
| | | | | | |



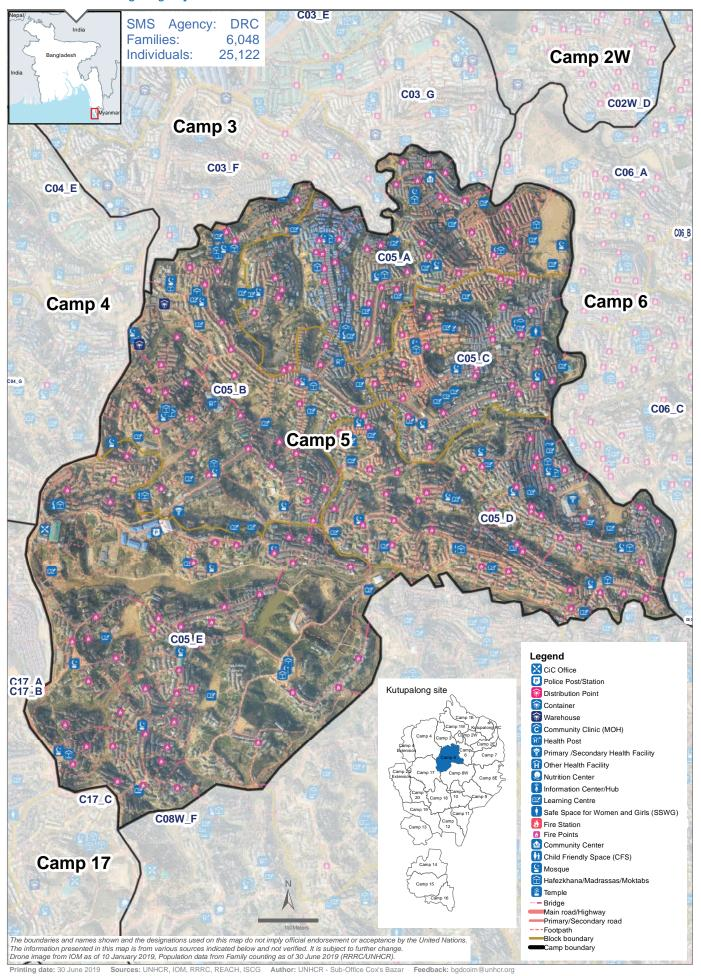
Less than 50%/minimum standard



50-80%/minimum standard

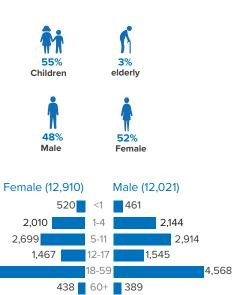




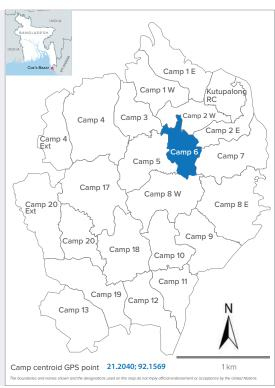


June 2019

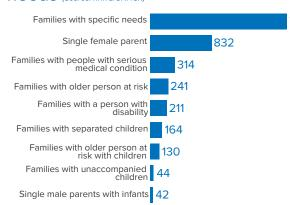
Refugees (individuals) by age and Camp in Charge gender breakdown (Source: RRRC/UNHCR)



| Camp in Charge KK | KC |
|--|-----|
| Mr. Md. Rezaul Karim | |
| camp6@rrrc.gov.bd | |
| +880 18 1935 9953 | |
| SMS Agency D | RC |
| SM Niaz Aman | |
| niaz.aman@drc.ngo | |
| +880 17 2268 6168 | |
| Camp area 361,088 s | q.m |
| Total households 5,8 | 304 |
| Total individuals 24, | 931 |
| Population density (sq.m per person) | 9 |
| Children under 17 yrs. 13,7 | 760 |
| Elephant watch towers | 0 |
| Fire points | 180 |
| Information points | 1 |
| Distribution centers (all type) | 0 |
| Police posts | 0 |
| Refugees (individuals) relocated from the camp | 19 |



Refugees (HHs) with specific needs (Source: RRRC/UNHCR)



Site Management (SM) (Source: UNHCR/DRC)

| Camp coordination meeting | Monthly |
|--|---------|
| ■ Emergency response coordination meeting | Monthly |
| Presence of service monitoring agency | Yes |
| ■ Feedback / complaint mechanism functioning | Yes |
| Safety Unit Volunteer (SUVs) functioning | Yes |
| No. of partners reached by CCCM trainings | 11 |
| No. of refugees committees | 4 |

No. of partners' presence by sector (40) Protection (Source: Protection Sector, UNHCR/DRC)

| (Source: Sector/Sub-sector 4WS, DRC) | | | | |
|--------------------------------------|------------------|--|--|--|
| AN | Site Management | DRC (SMS) | | |
| • | Protection | BNWLA, DRC, HI, HELVETAS/SCI/PIN, BRAC, PIN, IRC, Handicap Int, RTCC / MOWCA | | |
| * | GBV | BNWLA, BRAC, RTCC/MOWCA | | |
| | Child Protection | CODEC, DRC, DSS | | |
| | Shelter/NFIs | DRC, BDRCS, SSRS | | |
| = | WASH | ACF, NGOF, BRAC, Friendship, PCCR | | |
| • | Nutrition | ACF, BRAC, SHED, SARPV, WC, CWW | | |
| * | Health | BRAC, FH/MTI, GK, MHSC/MOWCA, RTMI, Friendship, MSF, Help the needy, IRC | | |
| | Education | CODEC, NRC, SCI, BRAC, Plan, MUKTI | | |
| | `CwC | BRAC, PIN/PULSE | | |
| b | Food Security | WFP, BRAC | | |
| | Environment | IUCN, CNRS | | |
| | Assessment | HELVETAS/REACH, NPM/IOM | | |



| No. of child friendly spaces | 2 |
|---|-----|
| No. of counselling centres | 0 |
| No. of mental health service centres (MHSC) | 1 |
| No. of health facility with GBV CM/PSS | 0 |
| No. of integrated community centres | 0 |
| No. of children benefitting from PSS activities | 380 |
| No. of individuals benefitting from life skills and | 50 |
| resilience programming | |
| No. of safe space for women and girls (SSWG) | 1 |
| No. of women led community centre (WLCC) | 0 |



June 2019

| Shelter/Site Infrastructure/NFI (Source: Shelter Sector, UNHCR) | | Health (Source: Health Sector, UNHCR, DRC) | |
|---|-------|--|-------|
| No. of HHs received partial shelter kits | 2,601 | No. of health facilities | 3 |
| No. of HHs received tie-down kits | 5,233 | No. of outpatients for medical consultations * from the existing total health facility | 9,381 |
| No. of HHs received LPG assistance (Stove+Cylinder) | 5,702 | No. of Community Health Workers (CHWs) | 37 |
| No. of HHs received solar lamp | 68 | Tio. of Community Fredian Workers (Crivis) | |
| No. of street lights installed | 27 | | |
| No. of functional street lights | 16 | | |
| Bridge (including bamboo/culvert) construction (m.) * | 112 | Education (Source: Education Sector, DRC) | |
| Retaining wall construction (running m.) * | 419 | | |
| Footpath/Pathway construction (running m.) * | 1,245 | No. of learning facilities established | 263 |
| Prainage construction (running m.) * | 6,036 | % of children aged 3-5 enrolled in | 21 |
| Stair construction (running m.) * | 2,917 | learning spaces | |
| WASH (Source: REACH-9) | | % of children aged 6-14 enrolled in learning spaces | 33 |
| No. of water points | 478 | % of children aged 15-17 enrolled in learning spaces | 1 |
| No. of functional water points | 359 | No. of teachers' received foundational | 227 |
| No. of latrines | 925 | teaching and content | |
| No. of functional latrines (chambers) | 727 | | |
| , | | Food Security (Source: WFP) | |
| Nutrition (Source: Nutrition Sector, DRC) | | To a discount of the second of | |
| Tati Ti (Source: Nutrition Sector, DRC) | | No. of HHs received | 5,463 |
| No. of nutritional facilities | 3 | general food distribution/e-vouchers | |
| No. of children treated with severe acute nalnutrition | 67 | | |

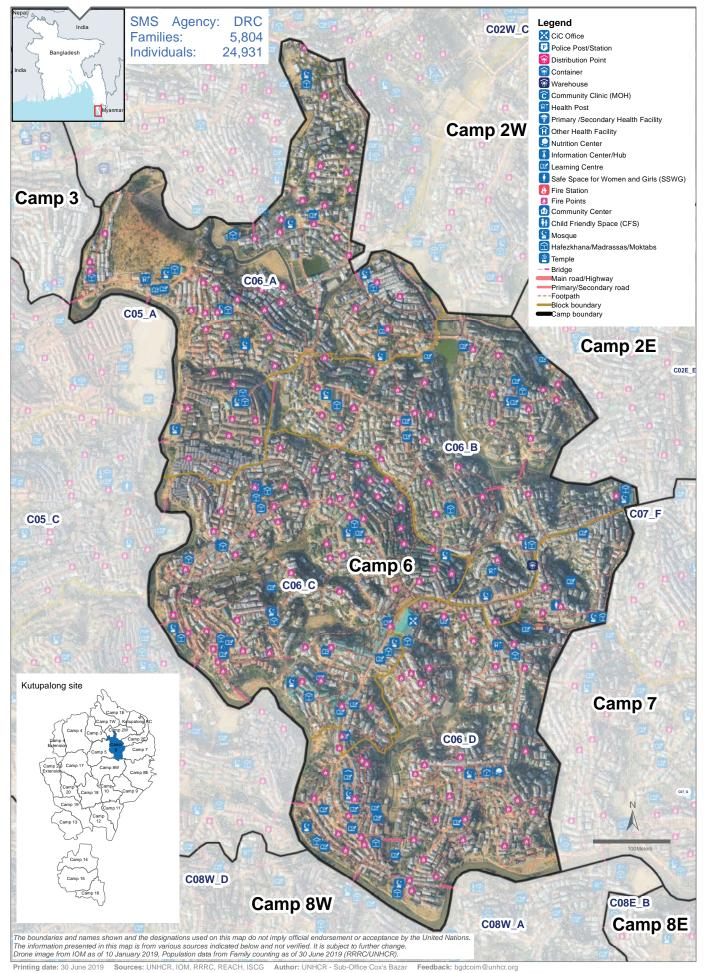
Site management service monitoring

| Sector | Indicator | | | April, 2019 achievement | June, 2019 achievement | |
|---------|---|---|--------|----------------------------|------------------------|--|
| Site Ma | nagement Presence of camp n | nanager/administrator | Yes/No | Yes | Yes | |
| Protect | ion % of persons reache messaging on key p | ed by community-led protection risks | 100% | TBC | 19% | |
| Shelter | Usable area per per | rson (sq.m) | 20 | 14 | 14 | |
| WASH | No. of persons per v | vater point | 250 | 52 | 52 | |
| | No. of persons per I | atrine | 20 | 27 | 27 | |
| Health | No. of persons per h | nealth facility | 6,000 | 3,128 | 8,310 | |
| Educati | ion % of children access learning centre | s to teaching & | 100% | 47% | 52% | |
| Food S | ecurity % of HHs received g distribution/e-vouch | | 100% | 91% | 94% | |
| | | | | | | |

50-80%/minimum standard

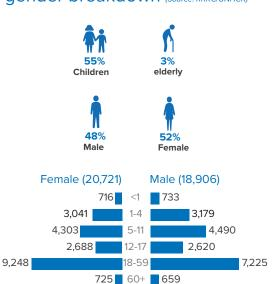




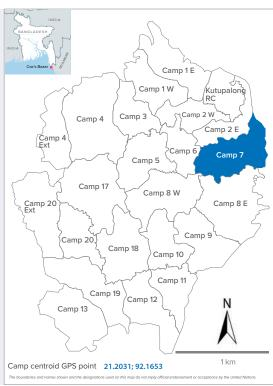


June 2019

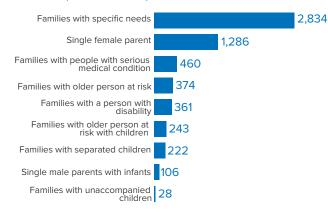
Refugees (individuals) by age and Camp in Charge gender breakdown (Source: RRRC/UNHCR)



| Camp in Charge Ri | RRC |
|--|-------|
| Mr.Hossain Mohammad Al Mu | zahid |
| camp7@rrrc.gov.bd | |
| +880 18 4746 6811 | |
| SMS Agency E | BRAC |
| Elizabeth Apiyo Akello | |
| elizabeth.akello@brac.net | |
| +880 18 4453 0315 | |
| Camp area 714,085 s | sq.m |
| Total households 9 | ,409 |
| Total individuals 39 | ,627 |
| Population density (sq.m per person) | 12 |
| Children under 17 yrs. 21 | ,770 |
| Elephant watch towers | 2 |
| Fire points | 135 |
| Information points | 1 |
| Distribution centers (all type) | 6 |
| Police posts | 1 |
| Refugees (individuals) relocated from the camp | 3 |
| | |



Refugees (HHs) with specific needs (Source: RRRC/UNHCR)



Site Management (SM) (Source: UNHCR/BRAC)

| Camp coordination meeting | Bi-weekly |
|--|-----------|
| Emergency response coordination meeting | Ad-hoc |
| Presence of service monitoring agency | Yes |
| Feedback / complaint mechanism functioning | Yes |
| Safety Unit Volunteer (SUVs) functioning | Yes |
| No. of partners reached by CCCM trainings | TBC |
| No. of refugees committees | 4 |

No. of partners' presence by sector (27) Protection (Source: Protection Sector, UNHCR/BRAC)

Assessment

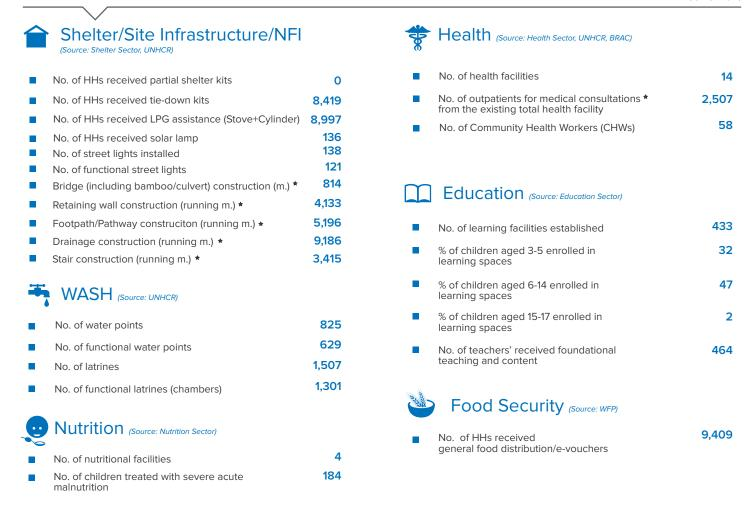
| (Source | : Sector/Sub-sector 4Ws, E | BRAC) |
|-------------|----------------------------|---|
| Î | Site Management | BRAC |
| 4 | Protection | BNWLA, DRC, HELVETAS/SCI/PIN |
| *1 | GBV | BNWLA, PULSE, MUKTI, BRAC, RTMI |
| S il | Child Protection | CODEC, TdH, DRC |
| | Shelter/NFIs | BRAC, BDRCS |
| = | WASH | ACF, NGOF, PA, BRAC, WVI |
| | Nutrition | ACF, BRAC, SHED, WVI |
| * | Health | BRAC |
| | Education | CODEC, NRC, SCI, ACF, BRAC, Friendship, Plan, DAM, MUKTI, JCF, SKB, SIF |
| 1 M | CwC | BRAC, PIN/PULSE |
| * | Food Security | BRAC, MUKTI |
| - | Environment | IUCN, CNRS |

HELVETAS/REACH NPM/IOM

| No. of child friendly spaces | 13 |
|---|-----|
| No. of counselling centres | 1 |
| No. of mental health service centres (MHSC) | 1 |
| No. of health facility with GBV CM/PSS | 0 |
| No. of integrated community centres | 0 |
| No. of children benefitting from PSS activities | 997 |
| No. of individuals benefitting from life skills and | 249 |
| resilience programming | |
| No. of safe space for women and girls (SSWG) | 2 |
| No. of women led community centre (WLCC) | 0 |



June 2019



Site management service monitoring

| Secto | r | Indicator | Sector standard | April, 2019 achievement | June, 2019 achievement |
|---|-----------------|---|--------------------|----------------------------|---------------------------|
| AND | Site Management | Presence of camp manager/administrator | Yes/No | Yes | Yes |
| | Protection | % of persons reached by community-led messaging on key protection risks | 100% | TBC | 2% |
| | Shelter | Usable area per person (sq.m) | 20 | 18 | 18 |
| - | WASH | No. of persons per water point | 250 | 48 | 48 |
| | | No. of persons per latrine | 20 | 26 | 26 |
| *************************************** | Health | No. of persons per health facility | 6,000 | 2,841 | 2,831 |
| | Education | % of children access to teaching & learning centre | 100% | 81% | 75% |
| | Food Security | % of HHs received general food distribution/e-vouchers | 100% | 100% | 100% |
| | | | | | |



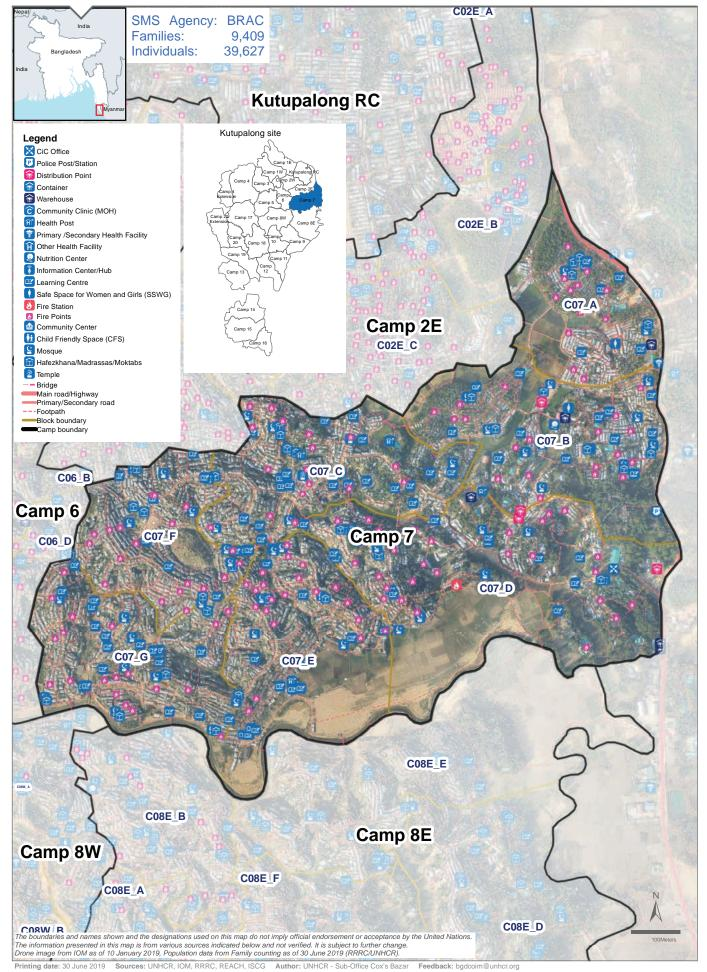
Less than 50%/minimum standard



50-80%/minimum standard

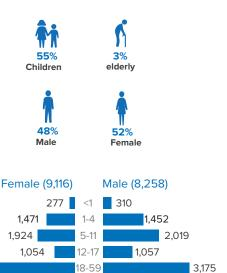




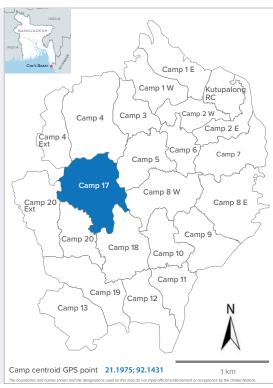


June 2019

Refugees (individuals) by age and Camp in Charge gender breakdown (Source: RRRC/UNHCR)



| Camp in Charge KKKC | | | | |
|---|--|--|--|--|
| Abu Saleh Md. Obaidullah | | | | |
| camp17@rrrgov.bd | | | | |
| +880 17 3129 1855/18 4746 6805 | | | | |
| SMS Agency ACTED | | | | |
| Ewa Gheeraert | | | | |
| ewa.gheeraert@acted.org | | | | |
| +880 18 8917 0267 | | | | |
| Camp area 954,134 sq.m | | | | |
| Total households 4,149 | | | | |
| Total individuals 17,374 | | | | |
| Population density (sq.m per person) 34 | | | | |
| Children under 17 yrs. 9,564 | | | | |
| Elephant watch towers 3 | | | | |
| Fire points 0 | | | | |
| Information points 1 | | | | |
| Distribution centers (all type) 3 | | | | |
| Police posts 0 | | | | |
| Refugees (individuals) 88 relocated from the camp | | | | |



Refugees (HHs) with specific needs (Source: RRRC/UNHCR)

249 60+ 245

4,141

| Families with specific needs | | 1,254 |
|---|-----|-------|
| Single female parent | | 705 |
| Families with older person at risk | 152 | |
| Families with a person with disability | 140 | |
| Families with people with serious medical condition | 125 | |
| Families with separated children | 107 | |
| Families with older person at risk with children | 82 | |
| Single male parents with infants | 41 | |
| Families with unaccompanied children | 22 | |

Site Management (SM) (Source: UNHCR/ACTED)

| Camp coordination meeting | Monthly |
|--|---------|
| Emergency response coordination meeting | Ad-hoc |
| Presence of service monitoring agency | Yes |
| Feedback / complaint mechanism functioning | Yes |
| Safety Unit Volunteer (SUVs) functioning | Yes |
| No. of partners reached by CCCM trainings | 2 |
| No. of refugees committees | 3 |

No. of partners' presence by sector (32) Protection (Source: Protection Sector, UNHCR/ACTED)

Assessment

| (Source: Sector/Sub-sector 4Ws, ACTED) | | | |
|--|--|--|--|
| Site Management | HELVETAS/ACTED | | |
| Protection Protection | BRAC, YPSA, HI | | |
| ₩ GBV | BRAC, RI, DCA, PULSE, MUKTI, RTMI, BNWLA, PIN | | |
| Child Protection | RI, HI, TdH, SCI, BRAC, BITA, Plan, DSK, AMURT/SKUS | | |
| Shelter/NFIs | BRAC, ADRA, BDRCS | | |
| WASH | NGOF, BDRCS | | |
| Nutrition | SCI, CWW | | |
| # Health | BRAC, HI, RI, HMBD, RTMI, ORBIS | | |
| Education Education | BRAC, NRC, SCI, SCI/YPSA, Friendship, DAM, MUKTI, JCF, COTE, AMURT/SKUS | | |
| T THE CWC | BRAC, SCI, TAI | | |
| Food Security | YPSA, AAB, SCI | | |
| Environment | IUCN | | |

| No. of child friendly spaces | 11 |
|---|-------|
| No. of counselling centres | 0 |
| No. of mental health service centres (MHSC) | 0 |
| No. of health facility with GBV CM/PSS | 0 |
| No. of integrated community centres | 2 |
| No. of children benefitting from PSS activities | 9,891 |
| No. of individuals benefitting from life skills and | 858 |
| resilience programming | |
| No. of safe space for women and girls (SSWG) | 6 |
| No. of women led community centre (WLCC) | 0 |

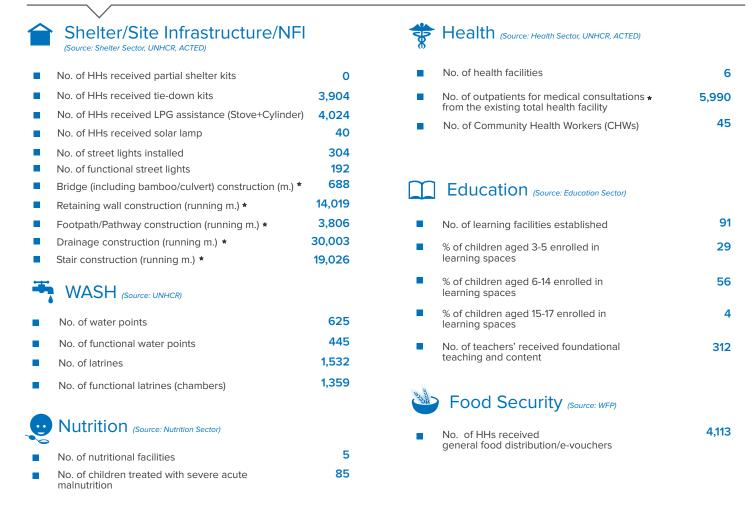
Camp Profile focused on the effective & efficient rolling out coordination and good governance at camp level, continuity and measuring of services & its minimum standard as being agreed by the respective sectors.

The data used in the camp profile have been extracted from secondary and tertiary sources such as ISCG/Sector/WGs,

HELVETAS/REACH, NPM/IOM



June 2019



Site management service monitoring

| Sector | | Indicator | Sector standard | April, 2019 achievement | June, 2019 achievement | |
|--------|--------------|---|--------------------|-------------------------|------------------------|--|
| Site | e Management | Presence of camp manager/administrator | Yes/No | Yes | Yes | |
| Pro | o to otion | % of persons reached by community-led messaging on key protection risks | 100% | TBC | 5% | |
| Sh. | elter | Usable area per person (sq.m) | 20 | 56 | 56 | |
| ₩. | ASH | No. of persons per water point | 250 | 27 | 28 | |
| | | No. of persons per latrine | 20 | 11 | 11 | |
| He | ealth | No. of persons per health facility | 6,000 | 2,125 | 2,896 | |
| Ed Ed | ucation | % of children access to teaching & learning centre | 100% | 84% | 84% | |
| Fo | od Security | % of HHs received general food distribution/e-vouchers | 100% | 93% | 99% | |
| | | | | | | |



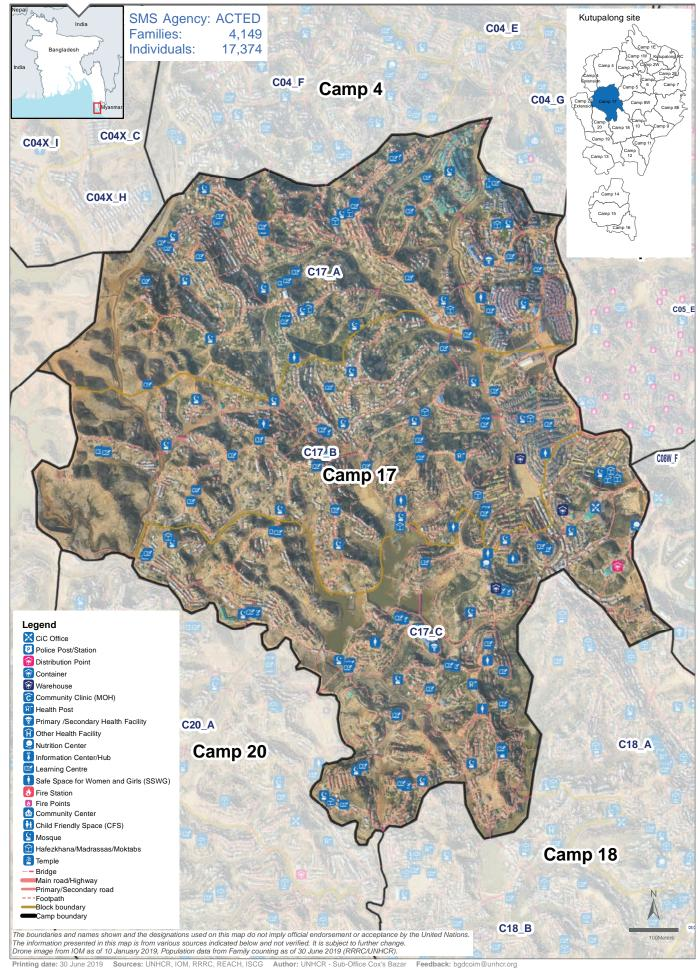
Less than 50%/minimum standard



50-80%/minimum standard



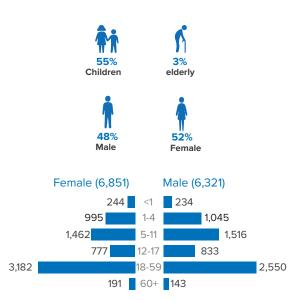




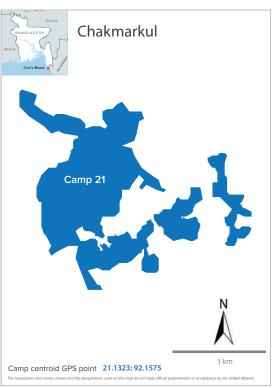


June 2019

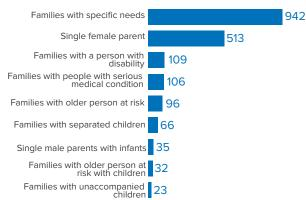
Refugees (individuals) by age and qender breakdown (Source: RRRC/UNHCR)



| Camp in Charge | RRRC |
|--|--------|
| Mr. Md. Mahbubur Rahman | Bhuiya |
| camp21@rrrc.gov.bd | |
| +880 18 4746 6825 | |
| SMS Agency | ADRA |
| Anwar Hossain | |
| anwar@adrabd.org | |
| +880 17 1246 9105 | |
| Camp area 404,12 | 2 sq.m |
| Total households | 3,243 |
| Total individuals | 13,172 |
| Population density | 20 |
| (sq.m per person) | |
| Children under 17 yrs. | 7,106 |
| Elephant watch towers | 2 |
| Fire points | 44 |
| Information points | 2 |
| Distribution centers (all type | ne) 2 |
| Police posts | 0 |
| Refugees (individuals) relocated from the camp | 16 |
| | |



Refugees (HHs) with specific needs (Source: RRRC/UNHCR)



Site Management (SM) (Source: UNHCR/ADRA)

| Camp coordination meeting | Bi-weekly |
|--|-----------|
| Emergency response coordination meeting | Bi-weekly |
| Presence of service monitoring agency | Yes |
| Feedback / complaint mechanism functioning | Yes |
| Safety Unit Volunteer (SUVs) functioning | Yes |
| No. of partners reached by CCCM trainings | 1 |
| No. of refugees committees | 0 |

No. of partners' presence by sector (32)

(Source: Sector/Sub-sector 4Ws, ADRA)

Assessment



Protection (Source: Protection Sector, UNHCR/ADRA)

| No. of child friendly spaces | 9 |
|---|-------|
| No. of counselling centres | 4 |
| No. of mental health service centres (MHSC) | 3 |
| No. of health facility with GBV CM/PSS | 1 |
| No. of integrated community centres | 1 |
| No. of children benefitting from PSS activities | 221 |
| No. of individuals benefitting from life skills and | 1,782 |
| resilience programming | |
| No. of safe space for women and girls (SSWG) | 4 |
| No. of women led community centre (WLCC) | 1 |

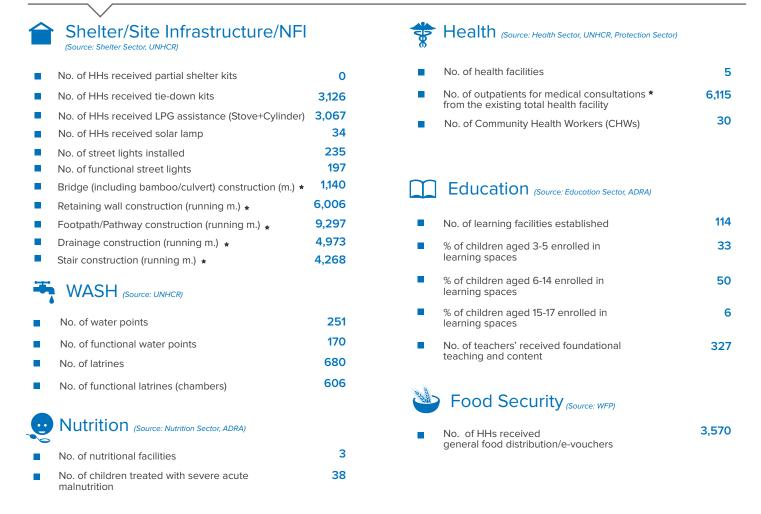
Camp Profile focused on the effective & efficient rolling out coordination and good governance at camp level, continuity and measuring of services & its minimum standard as being agreed by the respective sectors.

The data used in the camp profile have been extracted from secondary and tertiary sources such as ISCG/Sector/WGs,

HELVETAS/REACH, NPM/IOM, ADRA



June 2019



Site management service monitoring

| Secto | or | Indicator | Sector standard | April, 2019 achievement | June, 2019 achievement |
|------------|-----------------|---|--------------------|-------------------------|---------------------------|
| AND | Site Management | Presence of camp manager/administrator | Yes/No | Yes | Yes |
| | Protection | % of persons reached by community-led messaging on key protection risks | 100% | TBC | 18% |
| | Shelter | Usable area per person (sq.m) | 20 | 33 | 33 |
| - | WASH | No. of persons per water point | 250 | 49 | 52 |
| | | No. of persons per latrine | 20 | 18 | 19 |
| | Health | No. of persons per health facility | 6,000 | 2,456 | 2,634 |
| | Education | % of children access to teaching & learning centre | 100% | 76% | 82% |
| | Food Security | % of HHs received general food distribution/e-vouchers | 100% | 230% | 110% |
| | | | | | |



Less than 50%/minimum standard

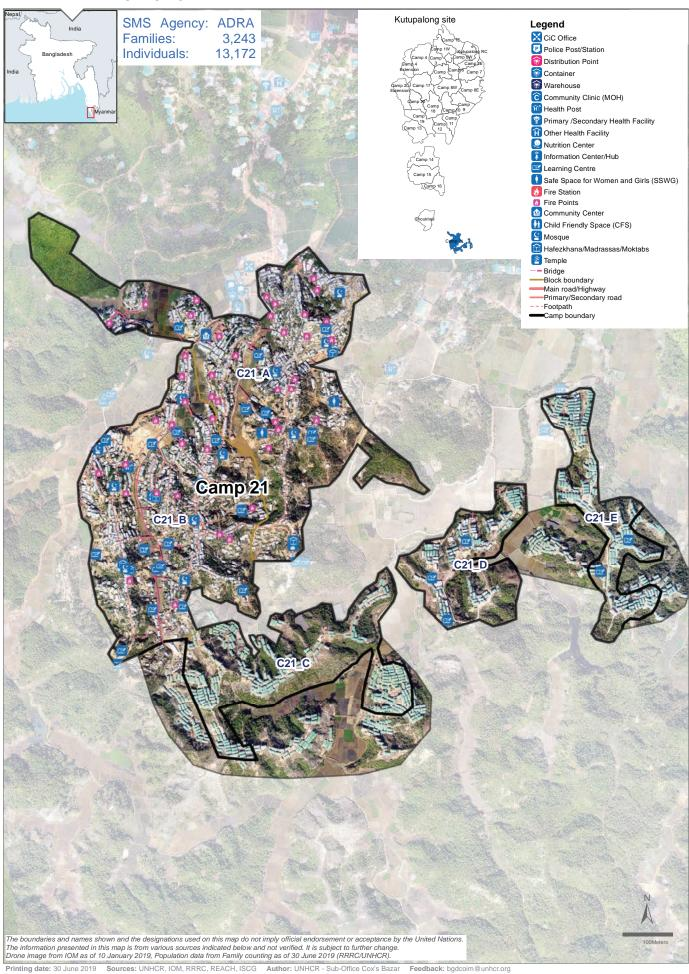


50-80%/minimum standard





ROHINGYA REFUGEE EMERGENCY - BANGLADESH Reference map - Camp 21 as of 30 June 2019





Camp profile: Camp 26 (NYP EXT)

June 2019

Refugees (individuals) by age and qender breakdown (Source: RRRC/UNHCR)



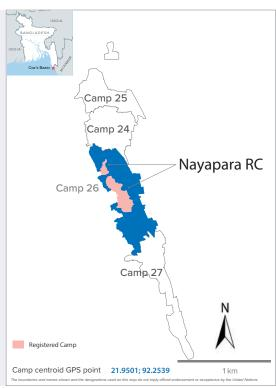
18-59

60+

5,204

6,756

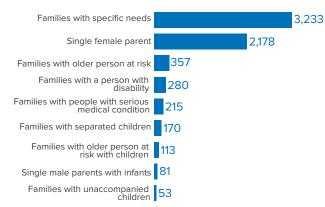
Camp in Charge RRRC Md. Khalid Hossain camp26@rrrc.gov.bd +880 17 1065 2783 **SMS** Agency **ADRA** Anwar Hossen anwarhossen@adrabd.org +880 18 1537 4842 Camp area 1,720,942 sq.m 9,392 Total households Total individuals 41,007 Population density 39 (sq.m per person) Children under 17 yrs. 23.261 Elephant watch towers 11 63 Fire points Information points 12 Distribution centers (all type) 0 Police posts Refugees (individuals) 16 relocated from the camp



Refugees (HHs) with specific needs (Source: RRRC/UNHCR)

2,971

9,800



Site Management (SM) (Source: UNHCR/ADRA)

| Camp coordination meeting | Bi-weekly |
|--|-----------|
| ■ Emergency response coordination meeting | Bi-weekly |
| Presence of service monitoring agency | Yes |
| ■ Feedback / complaint mechanism functioning | Yes |
| ■ Safety Unit Volunteer (SUVs) functioning | Yes |
| No. of partners reached by CCCM trainings | 6 |
| No. of refugees committees | 9 |

No. of partners' presence by sector (26) Protection (Source: Protection Sector, UNHCR/ADRA)



Assessment

HELVETAS/REACH, NPM/IOM

| No. of child friendly spaces | 20 |
|---|-------|
| No. of counselling centres | 4 |
| No. of mental health service centres (MHSC) | 1 |
| No. of health facility with GBV CM/PSS | 0 |
| No. of integrated community centres | 1 |
| No. of children benefitting from PSS activities | 2,807 |
| No. of individuals benefitting from life skills and | 611 |
| resilience programming | |
| No. of safe space for women and girls (SSWG) | 0 |
| No. of women led community centre (WLCC) | 1 |

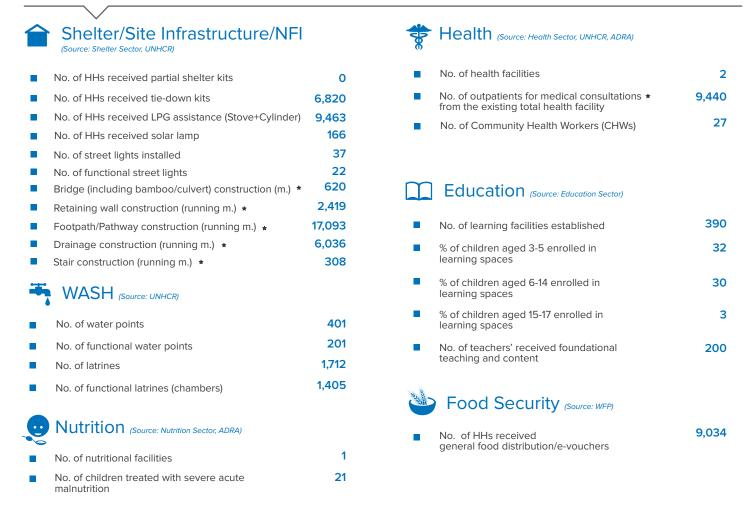
Camp Profile focused on the effective & efficient rolling out coordination and good governance at camp level, continuity and measuring of services & its minimum standard as being agreed by the respective sectors.

The data used in the camp profile have been extracted from secondary and tertiary sources such as ISCG/Sector/WGs,



Camp profile: Camp 26 (NYP EXT)

June 2019



Site management service monitoring

| Secto | r | Indicator | Sector standard | April, 2019 achievement | June, 2019 achievement |
|----------|-----------------|---|--------------------|----------------------------|---------------------------|
| P | Site Management | Presence of camp manager/administrator | Yes/No | Yes | Yes |
| | Protection | % of persons reached by community-led messaging on key protection risks | 100% | TBC | 13% |
| | Shelter | Usable area per person (sq.m) | 20 | 42 | 42 |
| - | WASH | No. of persons per water point | 250 | 102 | 102 |
| | | No. of persons per latrine | 20 | 24 | 24 |
| | Health | No. of persons per health facility | 6,000 | 5,859 | 20,504 |
| | Education | % of children access to teaching & learning centre | 100% | 51% | 62% |
| | Food Security | % of HHs received general food distribution/e-vouchers | 100% | 87% | 96% |
| | | | | | |



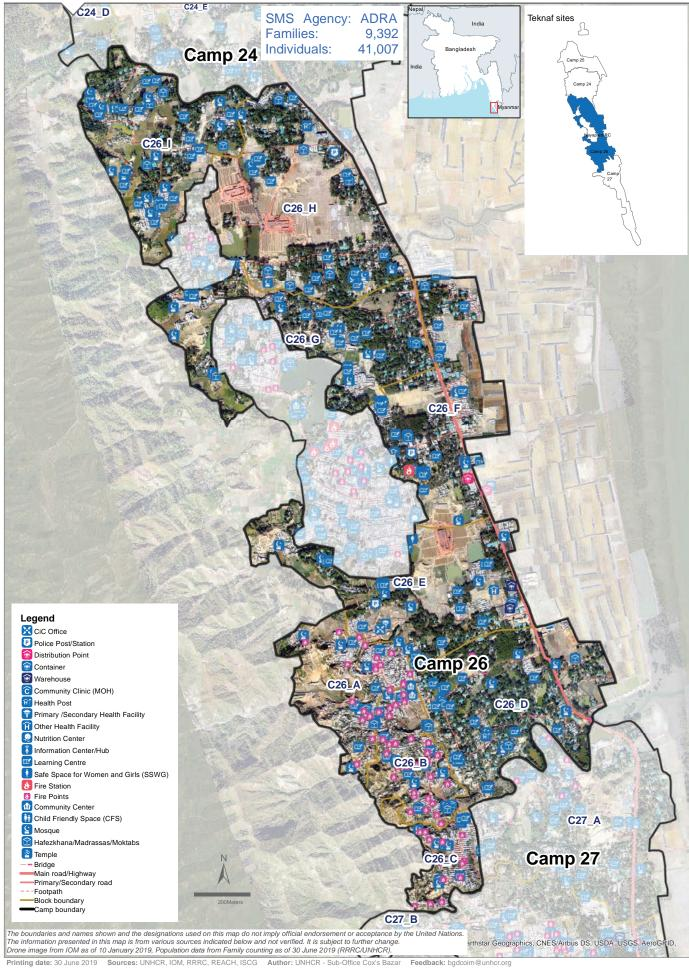
Less than 50%/minimum standard



50-80%/minimum standard





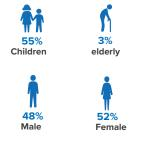


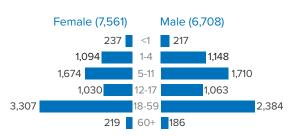


Camp profile: Camp 27

June 2019

Refugees (individuals) by age and qender breakdown (Source: RRRC/UNHCR)

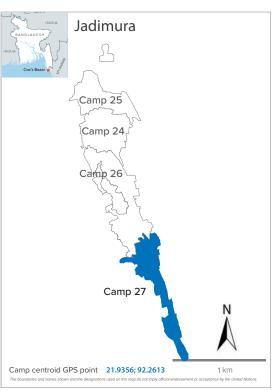




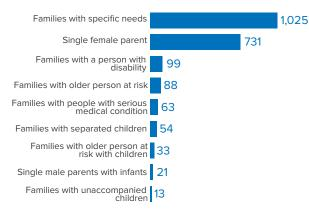
Md. Khalid Hossain camp27@rrrc.gov.bd +880 17 1065 2783 **SMS** Agency **ADRA** Khondoker Imtiaz Hossain khondoker@adrabd.org +880 18 8211 3007 Camp area 1,334,319 sq.m Total households Total individuals 14,269 Population density 66 (sq.m per person) 8.173 Children under 17 yrs. Elephant watch towers Fire points 42 2 Information points 4 Distribution centers (all type) 0 Police posts 0 Refugees (individuals) relocated from the camp

Camp in Charge

RRRC



Refugees (HHs) with specific needs (Source: RRRC/UNHCR)



Site Management (SM) (Source: UNHCR/ADRA)

| Camp coordination meeting | Bi-weekly |
|--|-----------|
| ■ Emergency response coordination meeting | Bi-weekly |
| ■ Presence of service monitoring agency | Yes |
| ■ Feedback / complaint mechanism functioning | Yes |
| Safety Unit Volunteer (SUVs) functioning | Yes |
| No. of partners reached by CCCM trainings | 1 |
| No. of refugees committees | 0 |

No. of partners' presence by sector (27) Protection (Source: Protection Sector, UNHCR/ADRA)

Assessment

| (Source | Sector/Sub-sector 4Ws, A | ADRA) |
|------------|--------------------------|---|
| AND | Site Management | ADRA (SMS) |
| | Protection | BNWLA, BRAC, TAI, HI, PIN/PULSE, TdH, RI, DSS, OXFAM, NGOF, CODEC |
| *1 | GBV | BNWLA, OXFAM, MUKTI, TAI, NGOF, PULSE |
| Siy. | Child Protection | CODEC, RI, HI, TdH, NGOF |
| | Shelter/NFIs | ADRA, OXFAM, BDRCS, SI |
| - | WASH | SI, WHH/ANANDO, HSI/WHH, BRAC, OXFAM, NGOF |
| *** | Health | BRAC, HI, SCI, IRC |
| \square | Education | CODEC, NRC, SCI, BRAC, DAM |
| | CwC | BRAC, SCI, PIN/PULSE, C4D |
| 3 | Food Security | BRAC, ACF, MUKTI, SI |
| | Environment | IUCN |



| No. of child friendly spaces | 7 |
|---|-------|
| No. of counselling centres | 4 |
| No. of mental health service centres (MHSC) | 2 |
| No. of health facility with GBV CM/PSS | 3 |
| No. of integrated community centres | 0 |
| No. of children benefitting from PSS activities | 1,833 |
| No. of individuals benefitting from life skills and | 510 |
| resilience programming | |
| No. of safe space for women and girls (SSWG) | 0 |
| No. of women led community centre (WLCC) | 0 |

Camp Profile focused on the effective & efficient rolling out coordination and good governance at camp level, continuity and measuring of services & its minimum standard as being agreed by the respective sectors.

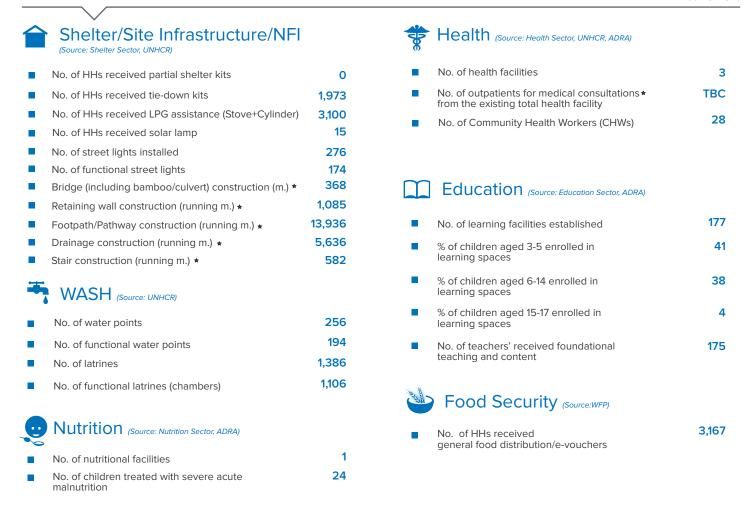
The data used in the camp profile have been extracted from secondary and tertiary sources such as ISCG/Sector/WGs,

HELVETAS/REACH, NPM/IOM, ADRA



Camp profile: Camp 27

June 2019



Site management service monitoring

| Sector | Indicator | | Sector standard | April, 2019 achievement | June, 2019 achievement | |
|------------|---|--|--------------------|----------------------------|---------------------------|--|
| Site Mar | nagement Presence of c | amp manager/administrator | Yes/No | Yes | Yes | |
| Protection | • • • | reached by community-led key protection risks | 100% | TBC | 1% | |
| Shelter | Usable area p | per person (sq.m) | 20 | 94 | 94 | |
| WASH | No. of person | s per water point | 250 | 56 | 56 | |
| | No. of person | s per latrine | 20 | 10 | 10 | |
| Health | No. of person | s per health facility | 6,000 | 4,756 | 4,756 | |
| Education | on % of children learning centi | access to teaching & re | 100% | 61% | 79% | |
| Food Se | curity % of HHs rece distribution/e- | eived general food -vouchers | 100% | 105% | 101% | |
| | | | | | | |

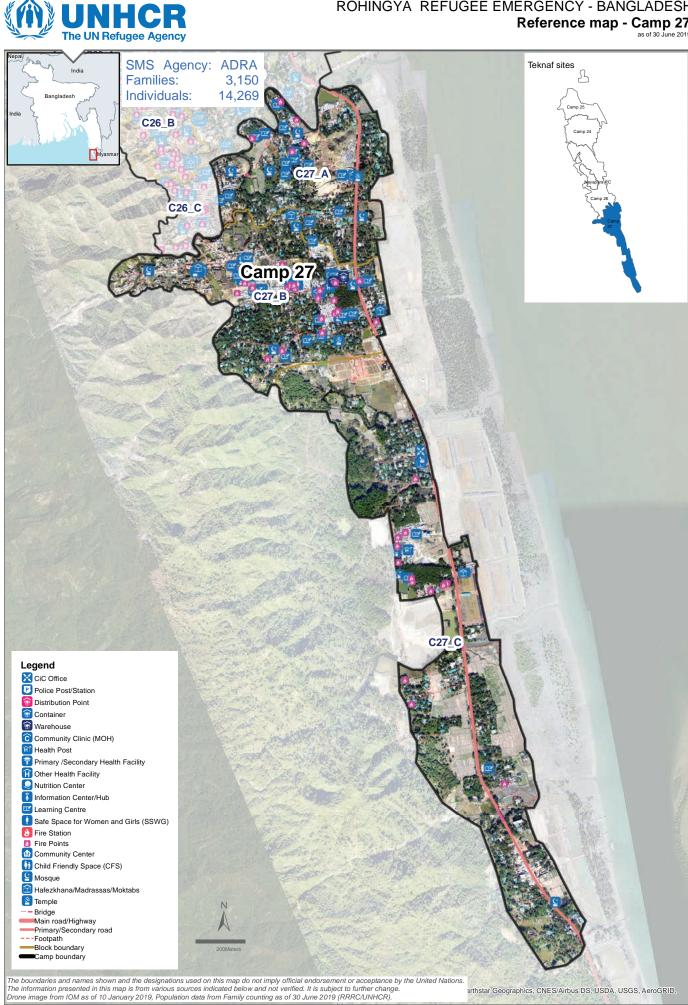


Less than 50%/minimum standard



50-80%/minimum standard





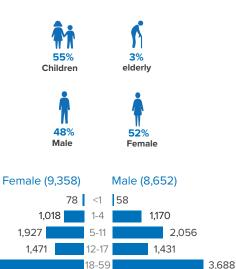
Printing date: 30 June 2019 Sources: UNHCR, IOM, RRRC, REACH, ISCG Author: UNHCR - Sub-Office Cox's Bazar Feedback: bgdcoim@unhcr.org



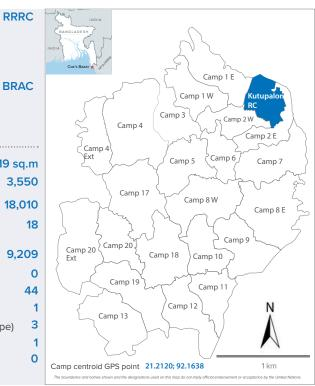
Camp profile: Kutupalong RC

June 2019

Refugees (individuals) by age and qender breakdown (Source: RRRC/UNHCR)



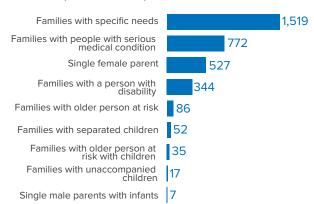
| Camp in Charge | RRRC | page |
|--|---------|------------------|
| Md. Rezaul Karim | | BANG |
| camp2rrrc@gmail.com | | INDIA |
| +880 18 1935 9953 | | C |
| SMS Agency | BRAC | |
| Roberts Sila Muthini | | |
| rs.muthini@brac.net | | |
| +880 17 0127 0739 | | |
| ••••• | | |
| Camp area 387,3° | 19 sq.m | |
| Total households | 3,550 | |
| Total individuals | 18,010 | |
| Population density (sq.m per person) | 18 | } |
| Children under 17 yrs. | 9,209 | C |
| Elephant watch towers | 0 | |
| Fire points | 44 | |
| Information points | 1 | |
| Distribution centers (all ty | pe) 3 | |
| Police posts | 1 | |
| Refugees (individuals) relocated from the camp | 0 | Camp The boun |
| | | |



Refugees (HHs) with specific needs (Source: RRRC/UNHCR)

264 60+ 249

4,600



Site Management (SM) (Source: UNHCR/BRAC)

| Camp coordination meeting | Monthly |
|--|---------|
| Emergency response coordination meeting | Monthly |
| Presence of service monitoring agency | Yes |
| Feedback / complaint mechanism functioning | Yes |
| Safety Unit Volunteer (SUVs) functioning | Yes |
| No. of partners reached by CCCM trainings | 7 |
| No. of refugees committees | 0 |

No. of partners' presence by sector (27) Protection (Source: Protection Sector, UNHCR)

(Source: Sector/Sub-sector 4Ws, BRAC)



| No. of child friendly spaces | 3 |
|---|-----|
| No. of counselling centres | 1 |
| No. of mental health service centres (MHSC) | 3 |
| No. of health facility with GBV CM/PSS | 115 |
| No. of integrated community centres | 1 |
| No. of children benefitting from PSS activities | 969 |
| No. of individuals benefitting from life skills and | 711 |
| resilience programming | |
| No. of safe space for women and girls (SSWG) | 1 |
| No. of women led community centre (WLCC) | 0 |

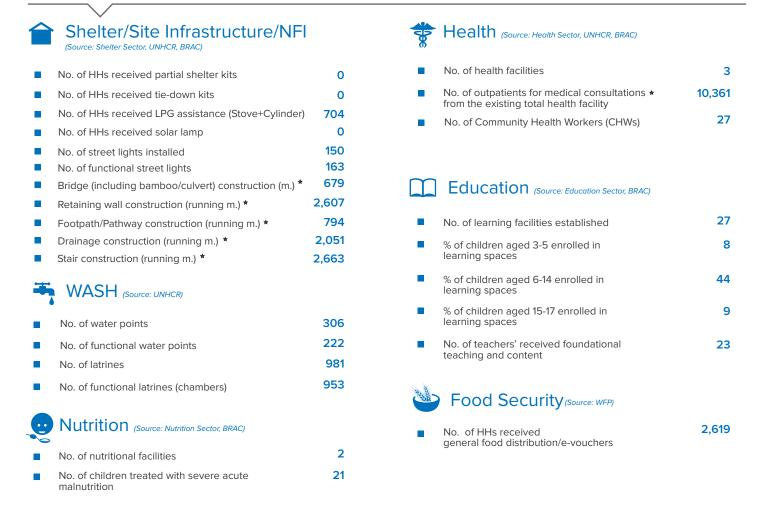
Camp Profile focused on the effective & efficient rolling out coordination and good governance at camp level, continuity and measuring of services & its minimum standard as being agreed by the respective sectors.

The data used in the camp profile have been extracted from secondary and tertiary sources such as ISCG/Sector/WGs,



Camp profile: Kutupalong RC

June 2019



Site management service monitoring

| Sector | Indicator | Sector standard | April, 2019 achievement | June, 2019 achievement |
|-----------------|---|--------------------|-------------------------|---------------------------|
| Site Management | Presence of camp manager/administrator | Yes/No | Yes | Yes |
| Protection | % of persons reached by community-led messaging on key protection risks | 100% | TBC | 109% |
| Shelter | Usable area per person (sq.m) | 20 | 22 | 22 |
| WASH | No. of persons per water point | 250 | 59 | 59 |
| | No. of persons per latrine | 20 | 18 | 18 |
| Health | No. of persons per health facility | 6,000 | 9,002 | 6,003 |
| Education | % of children access to teaching & learning centre | 100% | 59% | 60% |
| Food Security | % of HHs received general food distribution/e-vouchers | 100% | 74% | 74% |
| | | | | |



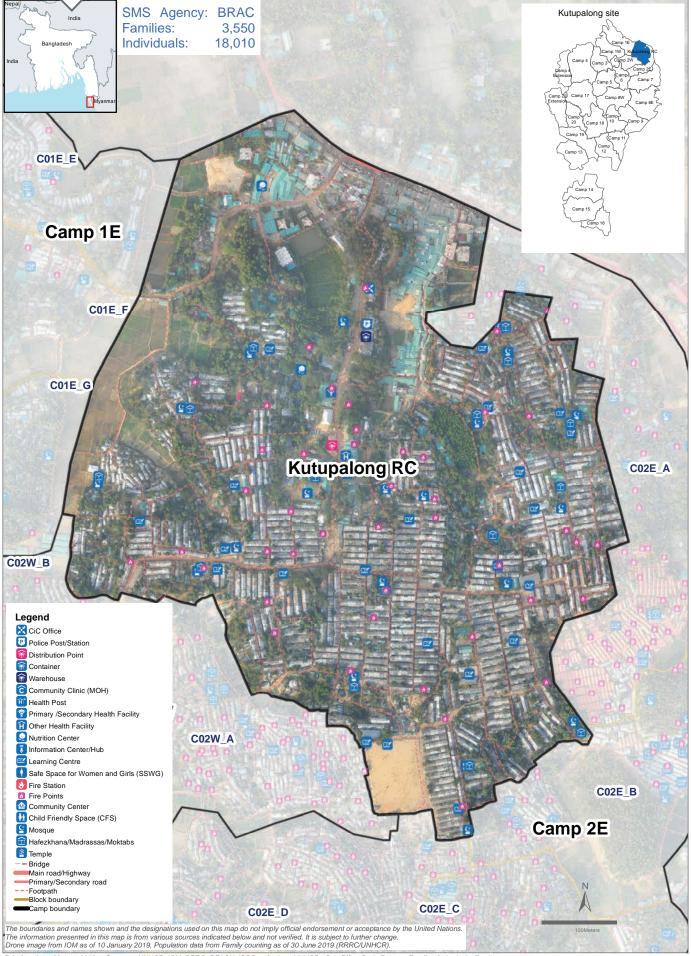
Less than 50%/minimum standard



50-80%/minimum standard



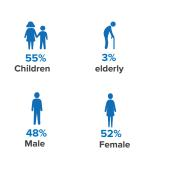


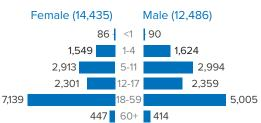


Camp profile: Nayapara RC

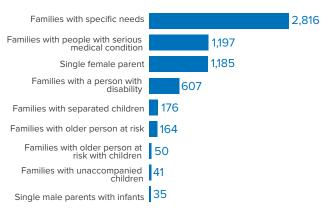
June 2019

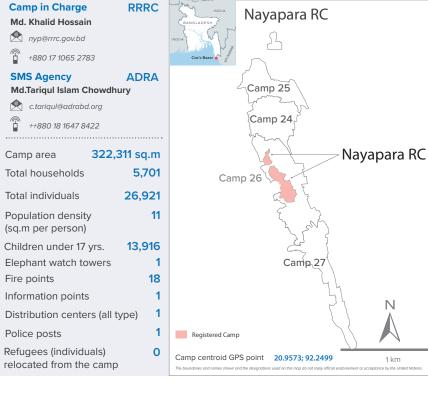
Refugees (individuals) by age and gender breakdown (Source: RRRC/UNHCR)





Refugees (HHs) with specific needs (Source: RRRC/UNHCR)





Site Management (SM) (Source: UNHCR/ADRA)

| Camp coordination meeting | Bi-weekly |
|--|-----------|
| ■ Emergency response coordination meeting | Bi-weekly |
| Presence of service monitoring agency | Yes |
| ■ Feedback / complaint mechanism functioning | Yes |
| Safety Unit Volunteer (SUVs) functioning | Yes |
| No. of partners reached by CCCM trainings | 1 |
| No. of refugees committees | 0 |



No. of partners' presence by sector (21) Protection (Source: Protection Sector, UNHCR/ADRA)

| No. of child friendly spaces | 1 |
|--|----|
| No. of counselling centres | 6 |
| No. of mental health service centres (MHSC) | 1 |
| No. of health facility with GBV CM/PSS | 2 |
| No. of integrated community centres | 1 |
| No. of children benefitting from PSS activities | 1 |
| No. of individuals benefitting from life skills and resilience programming | 27 |
| No. of safe space for women and girls (SSWG) | 0 |
| No. of women led community centre (WLCC) | 0 |
| | |

Camp Profile focused on the effective & efficient rolling out coordination and good governance at camp level, continuity and measuring of services & its minimum standard as being agreed by the respective sectors.

The data used in the camp profile have been extracted from secondary and tertiary sources such as ISCG/Sector/WGs,



Camp profile: Nayapara RC

June 2019

| Shelter/Site Infrastructure/NFI (Source: Shelter Sector, UNHCR) | | Health (Source: Health Sector, UNHCR, Protection Sector, ADRA) | |
|---|---------------------|--|---|
| ■ No. of HHs received partial shelter kits | 0 | No. of health facilities | 2 |
| No. of HHs received tie-down kitsNo. of HHs received LPG assistance (Stove+Cylinder) | 1 982 | No. of outpatients for medical consultations * from the existing total health facility |) |
| No. of HHs received solar lamp | 0 | No. of Community Health Workers (CHWs) | 7 |
| No. of street lights installed No. of functional street lights Bridge (including bamboo/culvert) construction (m.)* | 8 | Education (Source: Education Sector) | |
| Retaining wall construction (running m.)* Footpath/Pathway construction (running m.) * Drainage construction (running m.) * | 798 6,194 522 | = 70 01 01 mar on a goa o o o monoa m | 3 |
| Stair construction (running m.) * WASH (Source: UNHCR) | 15 | learning spaces % of children aged 6-14 enrolled in learning spaces 30 |) |
| No. of water points | 110 | % of children aged 15-17 enrolled in learning spaces | 4 |
| No. of functional water pointsNo. of latrines | 94 252 | No. of teachers' received foundational teaching and content | 5 |
| No. of functional latrines (chambers) | 238 | Food Security (Source: WFP) | |
| Nutrition (Source: Nutrition Sector, ADRA) No. of nutritional facilities | 3 | No. of HHs received general food distribution/e-vouchers 4,837 | 7 |
| No. of children treated with severe acute malnutrition | 61 | | |

Site management service monitoring

| Sector | | Indicator | Sector standard | April, 2019 achievement | June, 2019 achievement |
|------------|-----------------|---|--------------------|----------------------------|---------------------------|
| AND | Site Management | Presence of camp manager/administrator | Yes/No | Yes | Yes |
| | Protection | % of persons reached by community-led messaging on key protection risks | 100% | TBC | 29% |
| | Shelter | Usable area per person (sq.m) | 20 | 12 | 12 |
| - | WASH | No. of persons per water point | 250 | 245 | 245 |
| | | No. of persons per latrine | 20 | 107 | 107 |
| | Health | No. of persons per health facility | 6,000 | 6,730 | 13,461 |
| | Education | % of children access to teaching & learning centre | 100% | 41% | 40% |
| | Food Security | % of HHs received general food distribution/e-vouchers | 100% | 69% | 85% |
| | | | | | |



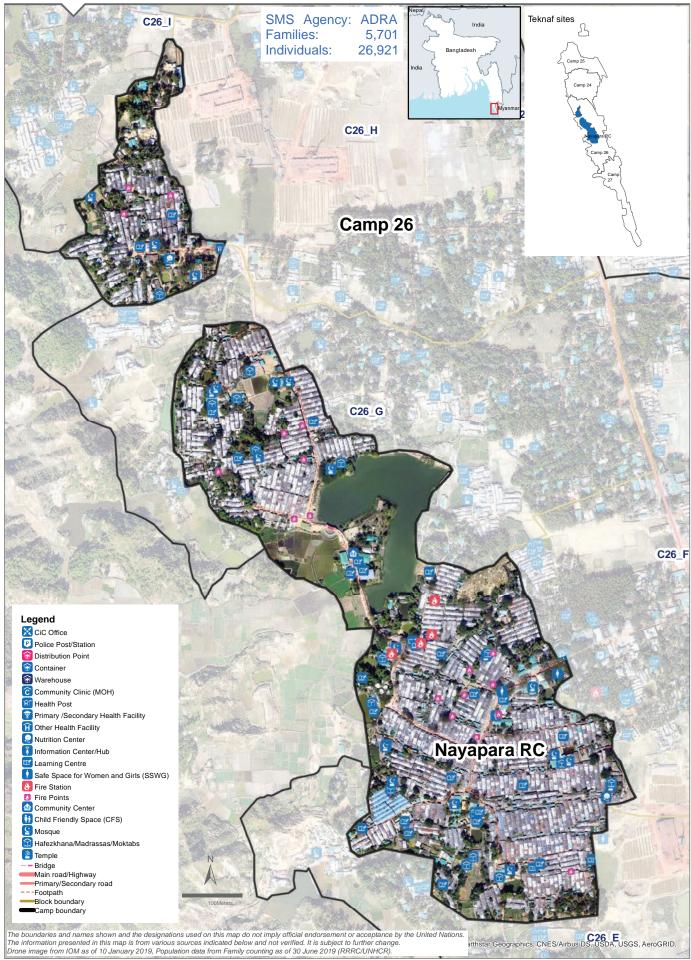
Less than 50%/minimum standard



50-80%/minimum standard







Printing date: 30 June 2019 Sources: UNHCR, IOM, RRRC, REACH, ISCG Author: UNHCR - Sub-Office Cox's Bazar Feedback: bgdcoim@unhcr.org