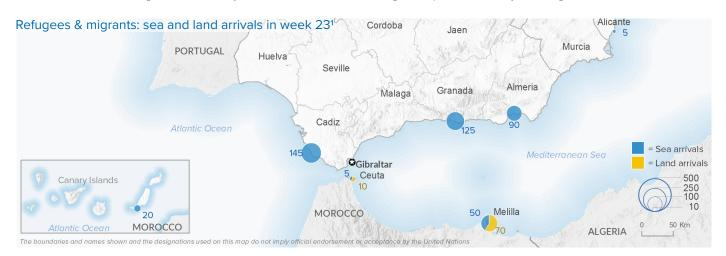


# SPAIN Weekly snapshot - Week 23 (3 - 9 Jun 2019)

The charts below are based on figures from the Ministry of Interior and UNHCR estimates. All figures are provisional and subject to change



### **Total Sea and Land**

10,982 Arrivals as of 9 Jun 2019<sup>2</sup>

Dif. 2018

Arrivals Week 231 Dif. last week: +123% Dif. 2018: -70%

74 Avg. daily arrivals Week 231 Dif. 2018: -70%

441 Avg. weekly arrivals in Jun so far1 Dif. 2018: -74%

Arrivals Week 23<sup>1</sup> Dif. last week: +306% Dif. 2018: -73%

Sea

Dif. 2018

63 Avg. daily arrivals Week 23<sup>1</sup> Dif. 2018: -73%

361 Avg. weekly arrivals in Jun so far1 Dif. 2018: -78%

# Land (Ceuta & Melilla)

2,487 Arrivals as of 9 Jun 2019<sup>2</sup>

Dif. 2018

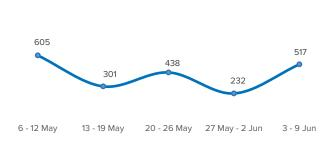
78 Arrivals Week 231 Dif. last week: -37%

Dif. 2018: -16%

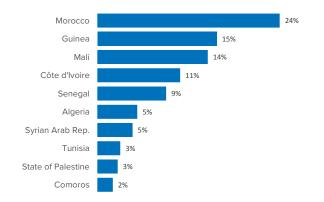
Avg. daily arrivals Week 23 Dif. 2018: -14%

Avg. weekly arrivals in Jun so far1 Dif. 2018: -16%

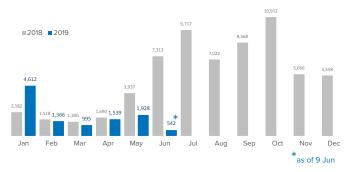
#### Sea and land arrivals during the last five weeks <sup>1</sup>



# Most common nationalities, Jan - Apr 2019 <sup>2</sup>



## Arrivals per month <sup>2</sup>



#### Demographic breakdown, Jan - Apr 2019 <sup>2</sup>

