

SGBV Dashboard

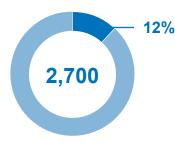
Uganda Refugee Response Plan (RRP) 2019-2020

January - March 2019

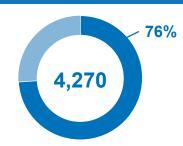
Overview

Awareness-raising remains key to improve understanding of SGBV, Sexual Exploitation and Abuse (SEA), human trafficking and existing mechanisms to report such these incidents, including through the development and dissemination of simplified referral pathways. Basic assistance for vulnerable individuals will continue with a view to reduce reliance on negative coping mechanisms and exposure to SGBV risk. Investment in infrastructure and assets is also crucial in preventing and responding to SGBV, including installation of security lights in common areas, establishment of safe spaces and wellness centres for women, psychosocial, medical and legal supports for SGBV survivors, and procurement of additional vehicles and motorcycles to enhance police mobility on patrol and outreach. Linkages with the Livelihood & Resilience sector are of particular importance, both in terms of prevention (economic empowerment of men and women) and response (livelihood support for SGBVs survivors).

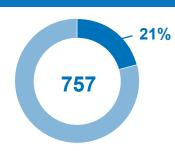
Key indicators



SGBV awareness campaigns conducted *Target: 21,706*



SGBV survivors receiving appropriate multi-sectoral support Target: 5,620



Functional structures trained and able to support survivors

Target: 3,628

Objective: Protection systems are strengthened and refugees women and girls are aware of the existing referral pathways with the aim of ensuring their full enjoyment of rights, reduction of SGBV risks and reinforced multi-sectoral response including through mainstreaming of SGBV across all sectors

Indicator	Actual	Target/Standard ('19)	Actual 📕 against annual target 📕 or standard 📗
SGBV awareness campaigns conducted			
- Congolese and other refugees	1,873	1,319	=
- South Sudanese refugees	3,210	20,087	
- Burundian refugees	0	300	
- Host community	487	6,945	0 5,000 10,000 15,000 20,000 25,000
SGBV survivors receiving appropriate multi-sectoral support			
- Congolese and other refugees	1,328	2,300	58%
- South Sudanese refugees	2,939	3,200	92%
- Burundian refugees	3	120	3%
Functional structures (duty bearers) trained and able to support survivors			
- Congolese and other refugees	139	550	25%
- South Sudanese refugees	273	2,993	9%
- Burundian refugees	0	85	0%
- Host community	345	1,497	23%

auma@unfpa.or +256772641050 Feedback: ugakaimug@unhcr.org
Published: May 2019

For more info: www.ugandarefugees.org

Operational Presence

