Regional overview of the Burundian refugee population **2019 BURUNDI REGIONAL RRP**

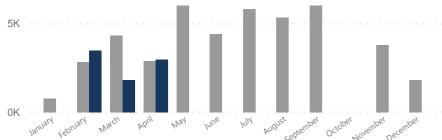
as of 30 April 2019

BURUNDI REGIONAL REFUGEE RESPONSE PLAN

KEY FIGURES 348,383 **BURUNDIAN REFUGEES**

The above total reflects the refugee population covered by the Burundi Regional Refugee Response Plan and includes Burundian refugees who fled since April 2015, as well as some 37,000 Burundian refugees who sought asylum in the region prior to April 2015. In addition to the population above, there are some 13,000 Burundian refugees and asylum seekers in Kenya, 8,700 in Mozambique, 7,700 in Malawi, 8,900 in South Africa and 4,900 in Zambia who are assisted within the respective country-level programmes. A further 42,000 Burundian refugees, who have lived for decades in Tanzania, no longer receive assistance and are not included in these figures.

ASSISTED RETURNS BY MONTH



2019 returns (1 Jan - 30 Apr): 8,253

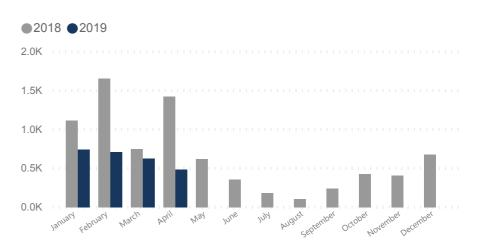
Assisted Burundian refugee returns from Tanzania to Burund

2019 REGIONAL RRRP FUNDING

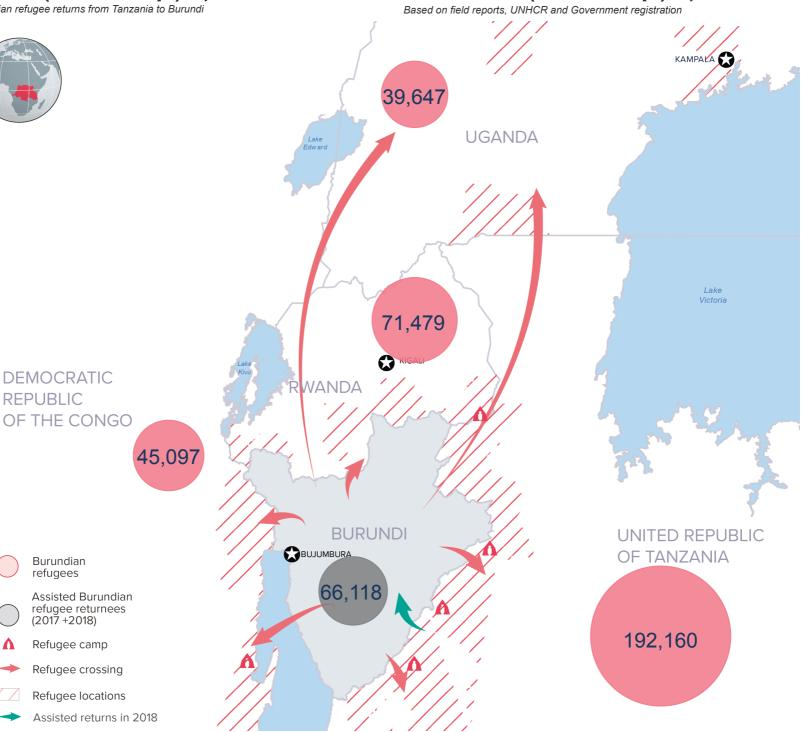
USD 296.4 M REQUESTED

BY 35 RRP PARTNERS IN 2019 FOR THE BURUNDI SITUATION

NEW ARRIVALS BY MONTH



2019 arrivals (1 Jan - 30 Apr): 2,569



tance by the United Nations The boundaries and names shown and the designations used on this map do not imply off Date: 30 April 2019 | Source: UNHCR, Government Feedback: minuto@unhcr.org