

Indicators at a glance		
1 Health utilisation rate	8.1	Х
2 Number of consultations per clinician per day	45	\checkmark
3 Crude Mortality Rate (CMR) (/1000/month)	0.1	\checkmark
4 Under-five Mortality Rate (U5MR) (/1000/month)	0.2	\checkmark
5 Neonatal Mortality Rate (NNMR) (/1000 livebirth	s) 8.2	\checkmark

Notes

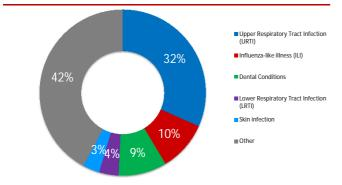
This public health profile for Azraq refugee camp is compiled from health facility data from the following partners:

•	IMC Clinics in Villages 3, 5, and 6
•	IMC Hospital
٠	Arab Medical Relief Clinics in Villages 2 and 6
•	IRC RH Services Villages 3,5, and 6

Data is collected using standardised Health Information System (HIS) data collection and reporting tools and aims to be as accurate as possible.

Morbidity

Acute health conditions (%)

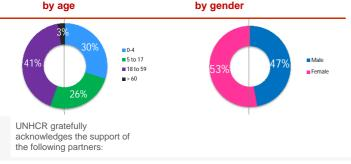


Top 5 acute health conditions

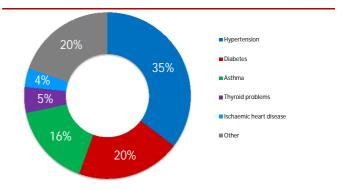
	% morbidity	# of cases
1 Upper Respiratory Tract Infection (URTI)	32%	16,773
2 Influenza-like illness (ILI)	10%	5,169
3 Dental Conditions	9%	5,000
4 Lower Respiratory Tract Infection (LRTI)	4%	2,007
5 Skin infection	3%	1,730
- Other	42%	22,358

Breakdown of acute health conditions

by gender



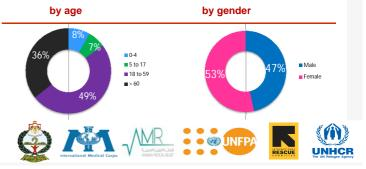
Chronic health conditions (%)



Top 5 chronic health conditions

	% morbidity	# of cases	Þ
1 Hypertension	35%	1,521	
2 Diabetes	20%	870	
3 Asthma	16%	694	
4 Thyroid problems	5%	217	
5 Ischaemic heart disease	4%	156	
- Other	20%	849	

Breakdown of chronic health conditions

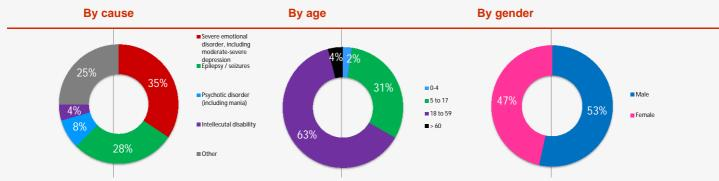


Public Health			
Health Impact	Indicator	Standard	
Crude Mortality Rate (CMR) (/1000/month)	0.1	< 0.5	\checkmark
Under-five Mortality Rate (U5MR) (/1000/month)	0.2	< 1.5	\checkmark
Neonatal Mortality Rate (NNMR) (/1000 livebirths)	8.2	< 14.9	
Access and utilization			
No. of health facilities	1 : 7299	1 : < 10,000	V
Total number of consultations	73,558		
Health utilisation rate	8.1	1 - 4	Х
No. of consultations per trained clinician per day	45	< 50	

Breakdown of mental health conditions

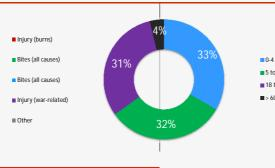
By cause

11%



Breakdown of injuries

By age







In-patient and referral

89%

In-patient department	Indicator	Standard	
Hospitalisation rate (/1000/year)	102.6	50 - 150	^
Bed occupancy rate	91%	> 75%	\checkmark
Mean length of stay for authorised discharges (days)	2.3		

Reproductive Health			
Antenatal care	Indicator	Standard	
Coverage of antenatal care (4 or more visits)	61%	≥ 90%	Х
Coverage of TT vaccination	17%	≥ 90%	Х
Coverage of anaemia screening in pregnancy	99%	≥ 90%	\checkmark
Delivery care			
Proportion of deliveries attended by skilled personnel	98%	≥ 90%	\checkmark
Proportion of deliveries performed by caesarean section	20.4%	5 - 15%	Х
Proportion of low birth weight deliveries (<2500g)	4%	< 15%	\checkmark
Maternal mortality			
Number of maternal deaths reported	0		
% of maternal deaths investigated	0%	100%	

Postnatal care	Indicator	Standard	
Coverage of postnatal care	58%	≥ 90%	Х

Sexual and Gender-based Violence Incidence of rape (reported cases/10,000/year)* 0.0 100% % of rape survivors who received $PEP^{**} < 72$ hours % of rape survivors who received ECP*** < 120 hours 100% ~ 100% % of rape survivors who received STI**** prophylaxis < 2 wks

es rapes reported at health facilities **Post-exposure prophylaxis ***Emergency contraceptive pill transmitted infection





http://twine.unhcr.org

Standard met A Standard borderline ret data with Pata missing

Legend:

Standard not met



(M)

1

1