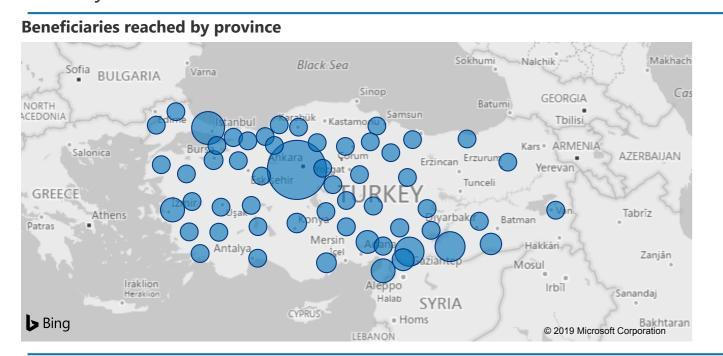
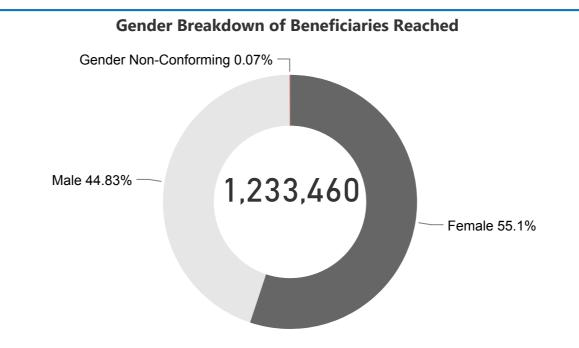
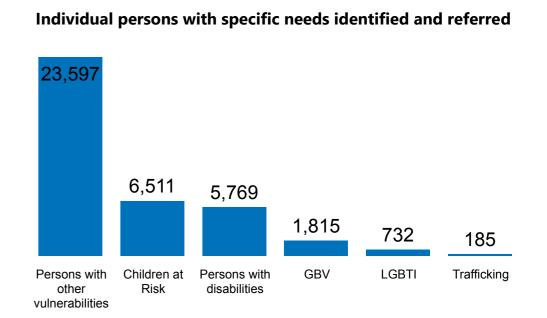
TURKEY PROTECTION SECTOR DASHBOARD

January-December 2018









PROGRESS TOWARDS INDICATORS Target | Female (%) Male (%) **Target** | Female (%) Male (%) 2.1.1 # of individuals benefitting from protection services in community centres 3.2.2 # of individuals reached through community-based initiatives for prevention and mitigation of GBV 824,232 57.27% 42.63% 574,306 93,900 2.1.2 # of individual persons with specific needs identified and referred 4.1.2 # of children with protection needs identified and assessed 168,400 108,419 50% 54.37% 38,609 88.387 2.1.3 # of individuals receiving material assistance to meet their urgent protection needs target 4.1.3 # of children who are referred to specialized services 50,060 49% 30,549 49,000 53,657 45.12% 54.88% 2.1.4. # of individual persons assisted through case management service 4.3.1 # of children participating in structured, sustained child protection or psycho-social support (PSS) programmes 86,228 19,100 46% 122,000 50.37% 49.63% 120,653 3.1.1 # of individual GBV survivors receiving support, including PSS and specialized support 4.4.1 # of individuals trained on child protection mechanisms and PSS in emergencies 15,130 36,118 3,215 40.84% 59.16% 96% 5.262













CARE











































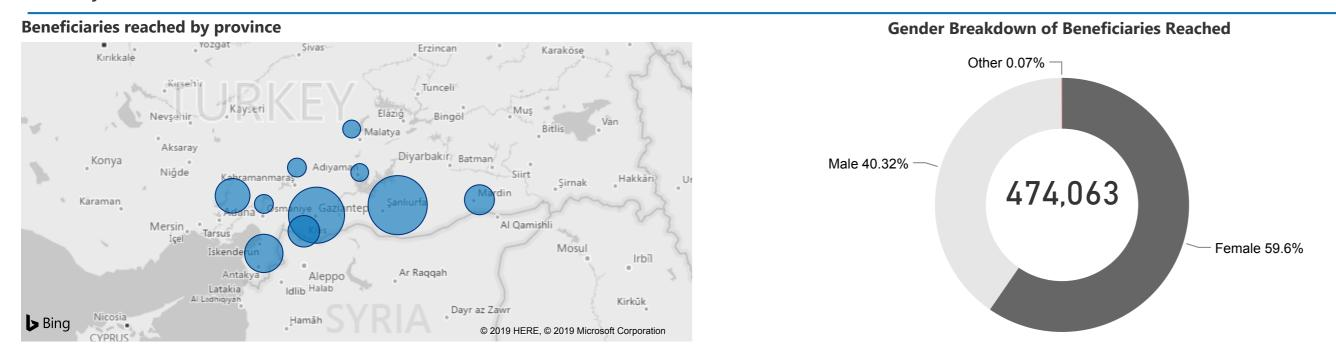


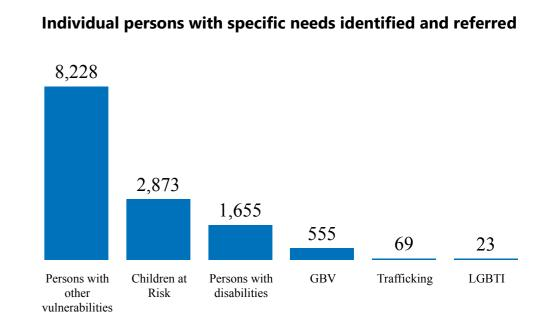
UNHCR

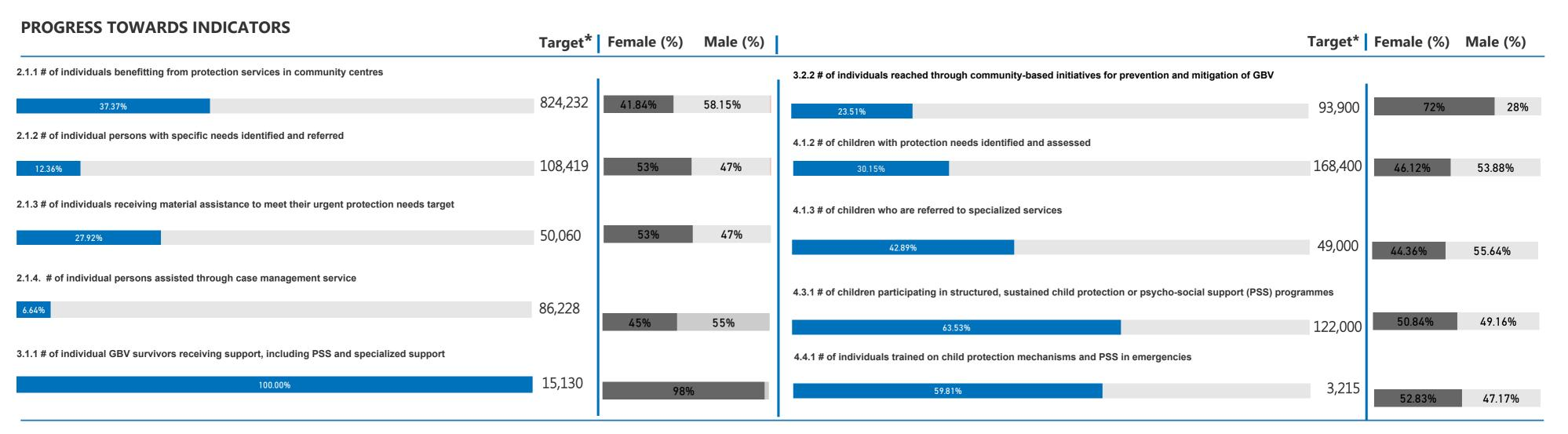
TURKEY PROTECTION SECTOR DASHBOARD | SOUTHEAST|

January-December 2018









*Please note that targets are national targets. Number of registered Syrian refugees in Southeast is 1,951,289 and 3,622,366 in Turkey.







ASAM



CARE





HUMAN /







MoFSP





STL





TRC





UNFPA



UNHCR



WHH

