Activity Mapping

(as of 15 November 2018)

Key figures







Partner breakdown

International partners

National partners

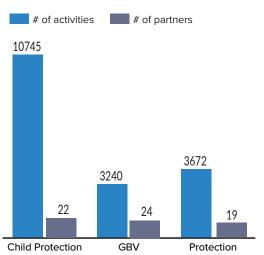
Activity breakdown

15,445

(with secured funding)

Completed activities

of activities and partners per sub-sector



Breakdown of beneficiaries

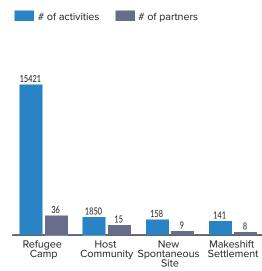
26%

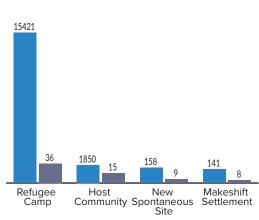
Boys

25% Women

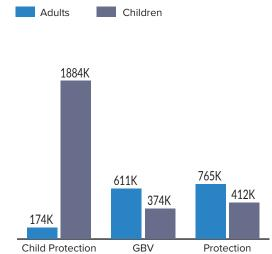
> 12% Men

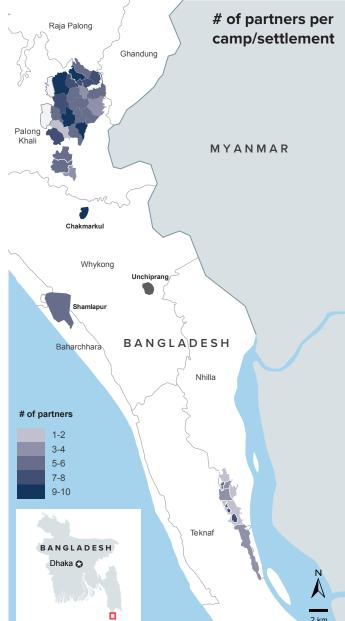
of activities and partners per site





Age of beneficiaries per sub-sector





37%

Girls