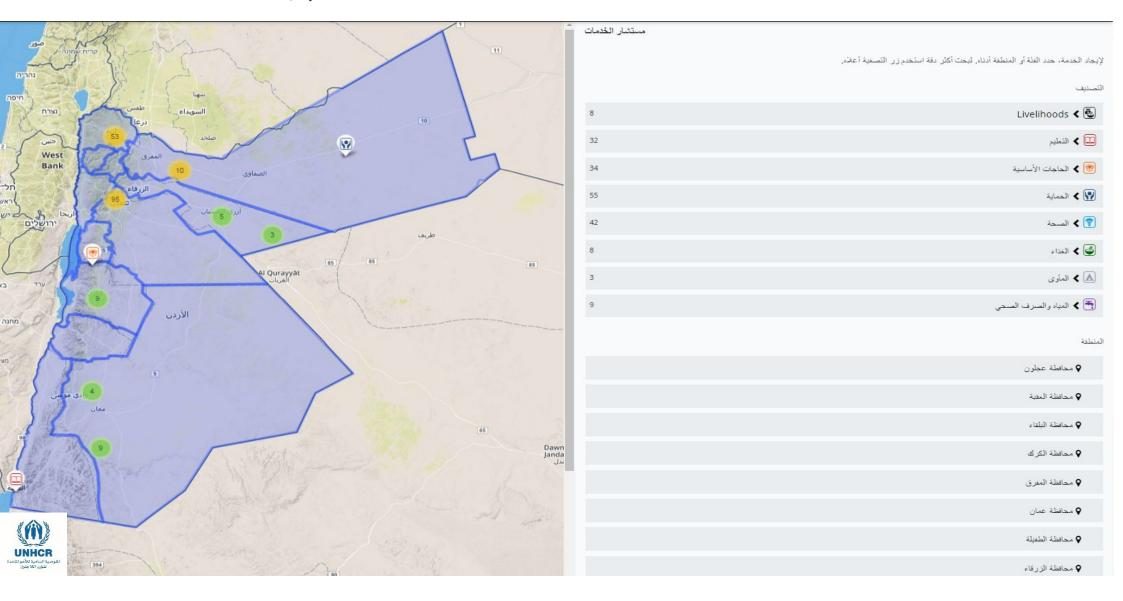
Services Advisor

User Guide



Landing Page

http://admin.jordan.ser vicesadvisor.org/

Takes you to the front end –interactive map at http://jordan.services advisor.org/

Direct you to the login page for user



HOME / WELCOME TO THE UNHOR SERVICES ADVISOR

Welcome to the UNHCR Services Advisor



Click here to view the interactive map to find the services you are looking for.

If you are an administrator of a service location you can login here. If you do not have a login then please contact our offices to have your account setup today.



Jordan Inter Agency Coordination



Login Page

Enter Your User name and Password that you received to login into the system

If you forgot your password, you can — request new one from here



HOME / MY ACCOUNT My Account Log in Create new account Request new password Username * firasimunhcr_301 More information? Password * More information? Log in



Jordan Inter Agency Coordination



User Page

Information about the user with a brief on the Organization and logo

You can Edit your account details from here (password, time zone, language ...etc.)

You can see the projects entered by the organization from here



firasimunher_301

English -





UNHCR

The UN Refugee Agency

http://www.unhcr.org/

The Office of the United Nations High Commissioner for Refugees (UNHCR), also known as the UN Refugee Agency, is the world's leading organization aiding and protecting people forced to flee their homes due to violence, conflict and persecution. UNHCR provides shelter, food, water, medical care and other life-saving assistance to refugees around the world.

The dream of most refugees is to return home. When possible, UNHCR helps refugees make this dream a reality. When refugees can't go back home, we work to find opportunities for them to rebuild their lives in another country. Since its formation by the United Nations General Assembly in 1950, UNHCR has helped millions of refugees restart their lives and has twice received the Nobel Peace Prize.

\Aew Services

You can also choose the language from here (Arabic or English)

You can navigate to four pages within the user page:

- Service/Data Entry Page
- My account/User page
- Organization page
- Log out of the system





UNHCR

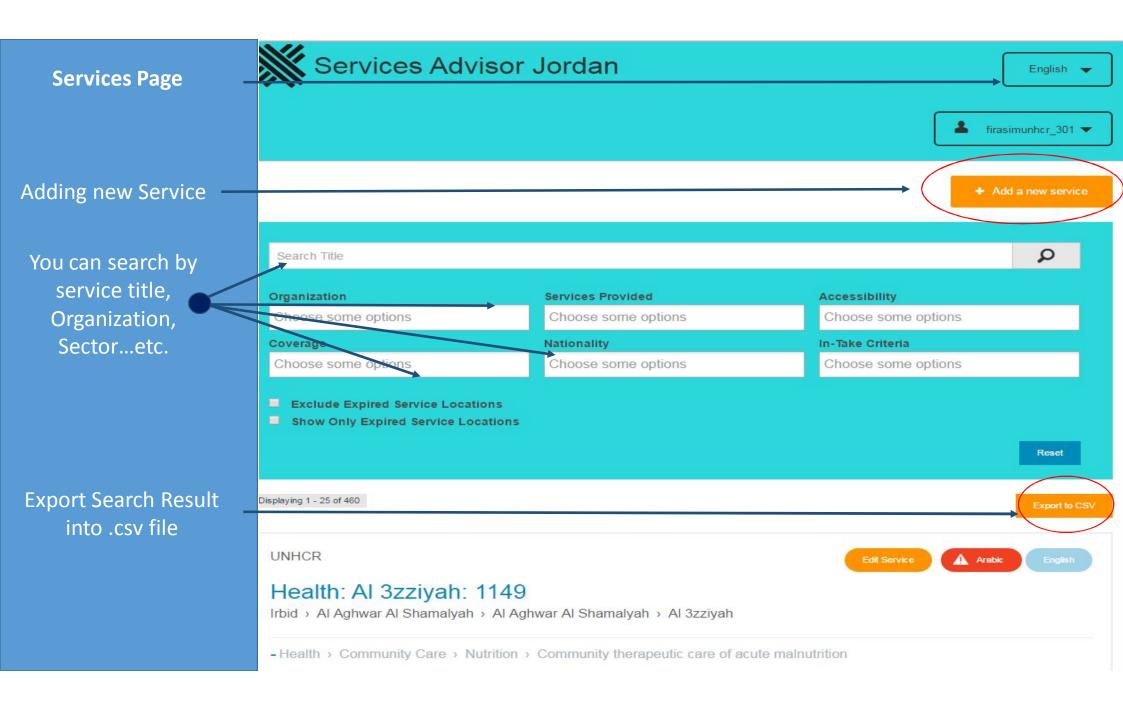
The UN Refugee Agency

http://www.unhcr.org/

The Office of the United Nations High Commissioner for Refugees (UNHCR), also known as the UN Refugee Agency, is the world's leading organization aiding and protecting people forced to flee their homes due to violence, conflict and persecution. UNHCR provides shelter, food, water, medical care and other life-saving assistance to refugees around the world.

The dream of most refugees is to return home. When possible, UNHCR helps refugees make this dream a reality. When refugees can't go back home, we work to find opportunities for them to rebuild their lives in another country. Since its formation by the United Nations General Assembly in 1950, UNHCR has helped millions of refugees restart their lives and has twice received the Nobel Peace Prize.

View Services



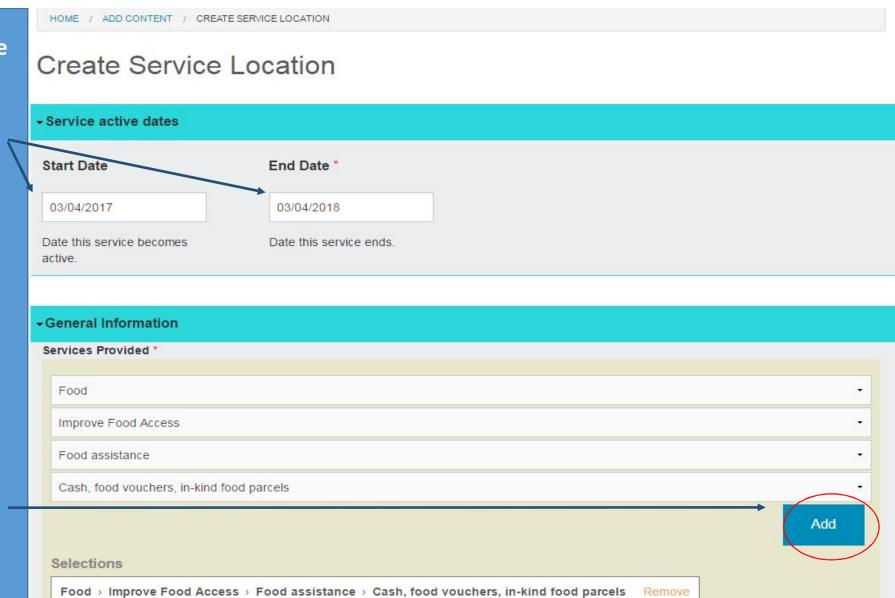


Enter the start and end date of the service/project

Based on each sector taxonomy, enter the correct details for each service

Do not Forget to click "Add" to record the Services

You can add more services for the same location and click Add



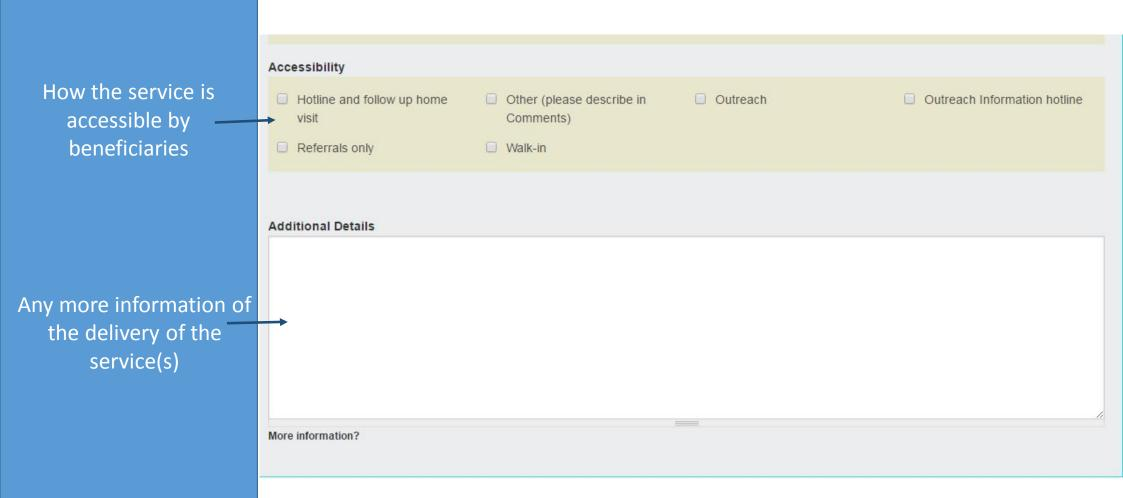
2- Creating New Service

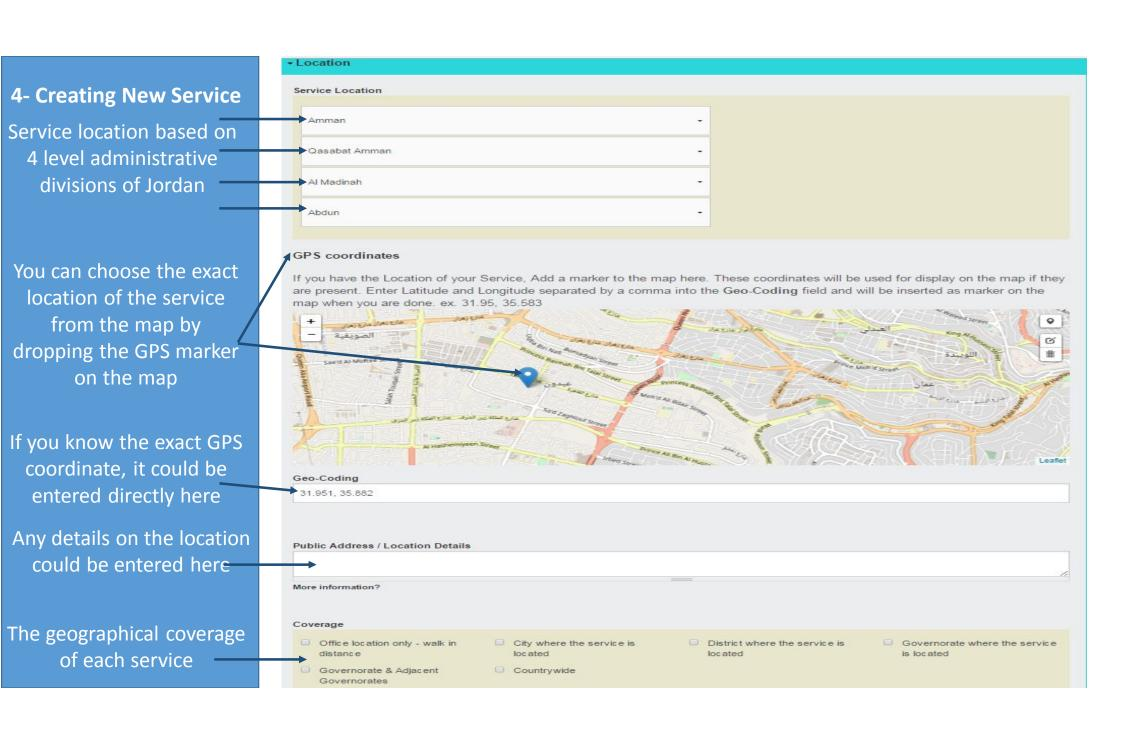
Availability of the service, and if it is periodic or not and what is the frequency of it.

Exact timing of availability for each day of the week (if applicable)

Availability			
Availability *			
Monthly	Twice a month	On public holidays	Once per trimester or more
One time	Ongoing		
Hours:			
Sunday	→ to → Remove		
Add new Time			
Monday	to • Remove		
Add new Time			
Tuesday +	→ to → Remove		
Add new Time			
Wednesday -	to		
Veullesday	Kelliove		
Add new Time			
Thursday -	→ to → Remove		
Add new Time			
Friday	→ to → Remove		
,			
Add new Time			
Saturday -	→ to → Remove		

3- Creating New Service





F Creating New Service	→ Documentations and Specific	Needs		
5- Creating New Service What kind of	Legal Documents Required			
locumentation is needed	☐ Jordanian ID Card	Ration card (camp spec)	□ UNHCR RC	 Valid UNHCR ASC and MOI card
to access the service	Expired and Valid UNHCR ASC and MOI Copy of Proof of Syrian ID	UNHCR ASC	■ MOI card	Orginal Proof of Syrian ID
	Nationality *			
Nationalities eligible to receive the service	No restriction	Jordanians	Syrians	Palestinians
	□ Iraqis	Egyptians	Somalis	Sudanese
	☐ Yemenis	Other nationalities	Stateless	
	Intake Criteria			
	Legal Needs	Medical Condition	Open to all	Vulnerability
The criteria (if needed)	☐ Youth/ Adolescence	 Specific Vulnerability Calculation/Scoring 	☐ Child at risk	Unaccompanied or separated child
to receive the service	Woman at risk	Older person at risk	Single parent or caregiver	Disability
	Children with disabilities	 Serious medical condition 	☐ Chronic diseases	Family unity
	 Specific legal and physical protection needs 	☐ Torture	SGBV	Children out of school
	Children 6 up to 12 y/o	Children up to 17 y/o	☐ War Wounded	Persons with Impairment
	 Other (please describe in Comments) 			

	→Referral and Feedback			
	Viciental and Feedback			
6- Creating New Service	Referral Method			
	□ No Referral	 Urgent - Requires 24-48 hours response 	 Email on a per case basis 	□ IA Form
	□ RAIS	 Telephone on a per case basis 		
	Referral Contact Name			
Referral methods (if exists)	Referral Contact Phone			
	Referral Contact Email			
	Immediate Next Step after Refere	al		
	☐ Call to arrange home visit	 Client approaches receiving organisation 	☐ Follow up call	
	Response Delay after Referral			
	- None -			•
	Feedback Mechanism			
Feedback mechanism	☐ Acknowledgment Received	 No feedback mechanism 	 Event entered in RAIS 	 Sending back IA form signed
and details	☐ To be requested by the sending organisation	 With consent of the beneficiary 	Case Conference	 Excel Tracking table
	 Email to refering organisation 	Phone call to sender organisation		
	Feedback Delay			
	- None -			
	Complaints Mechanism			
	 Central email for complaints / suggestions 	 Collection Box in Offices 	Hotline	

7- Creating New Service

Additional information on the services, details, updates...etc.

More Info Link

Comments

- Additional Information

You can view you entry or save it from here



1- Saving, Translating and Cloning

After Saving your service entry, you will be asked to translate it

You will need to click on the link to open the "Arabic" page of the service details

You still need to translate this Service.

One node translation has been synchronized.

Service Location *Livelihoods: Abdun* has been created.

HOME / UNHCR / LIVELIHOODS: ABDUN

Livelihoods: Abdun



· Clone content

Translations of a piece of content are managed with translation sets. Each translation set has one source post and any number of translations in any of the enabled languages. All translations are tracked to be up to date or outdated based on whether the source post was modified significantly.

HOME / LIVELIHOODS: ABDUN / TRANSLATIONS OF LIVELIHOODS: ABDUN

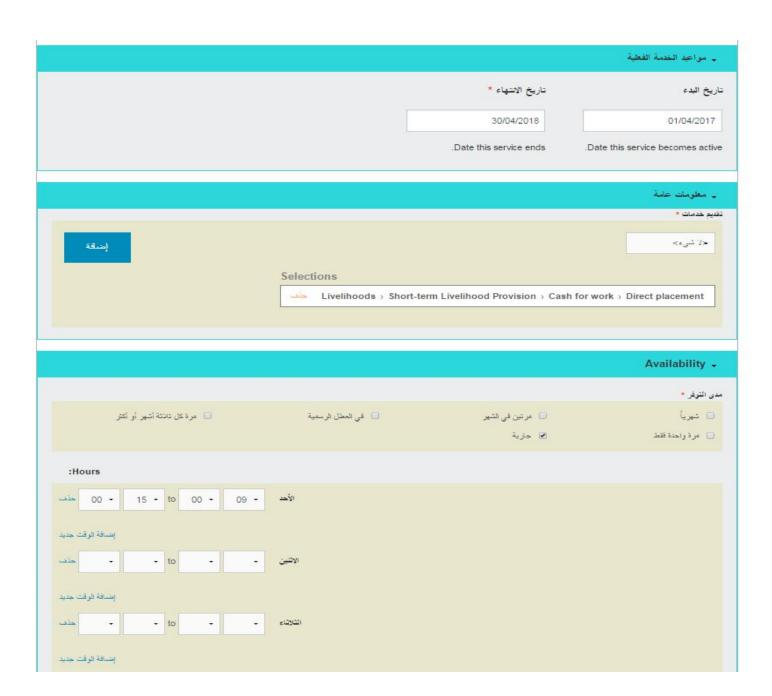
Translations of Livelihoods: Abdun

View Edit Translate

Language	Title	Status	Operations
Arabic	عبدرن: Livelihoods: 1151	Published - outdated	edit
English (source)	Livelihoods: Abdun	Published	edit

2- Saving, Translating and Cloning

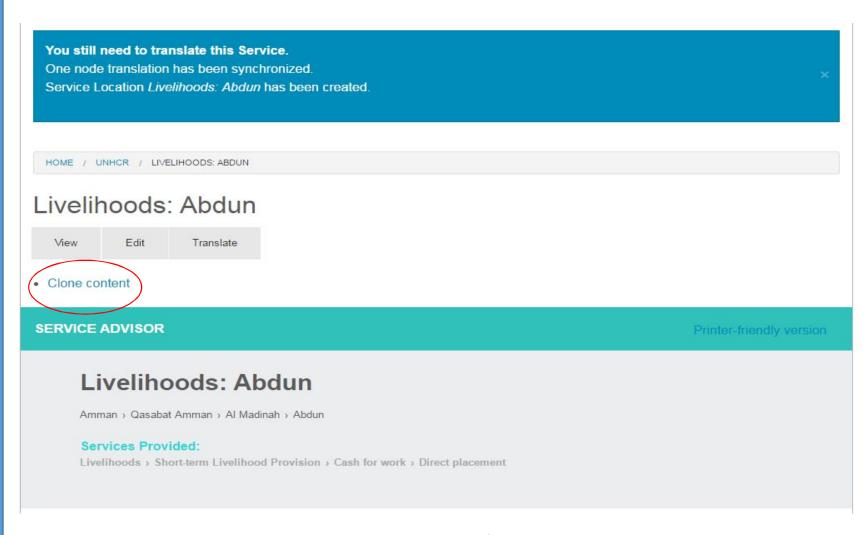
Most of the contents in the Arabic page is already translated in the system, you will mostly need to add the comments and details in Arabic
When you done, you need to save the service again



2- Saving, Translating and Cloning

Clone is a very powerful addition that help the user to clone as many services as needed and change only some of the details without spending much time on creating them from scratch

an organization is providing the same type o service in many locations, so you can create only one and clone the rest with changing the location details only

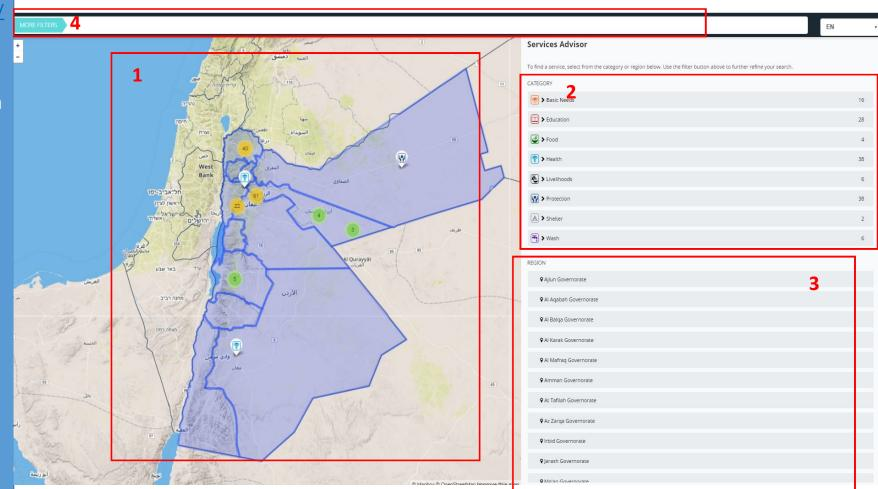


Saving and translating needs to be done for each service separately

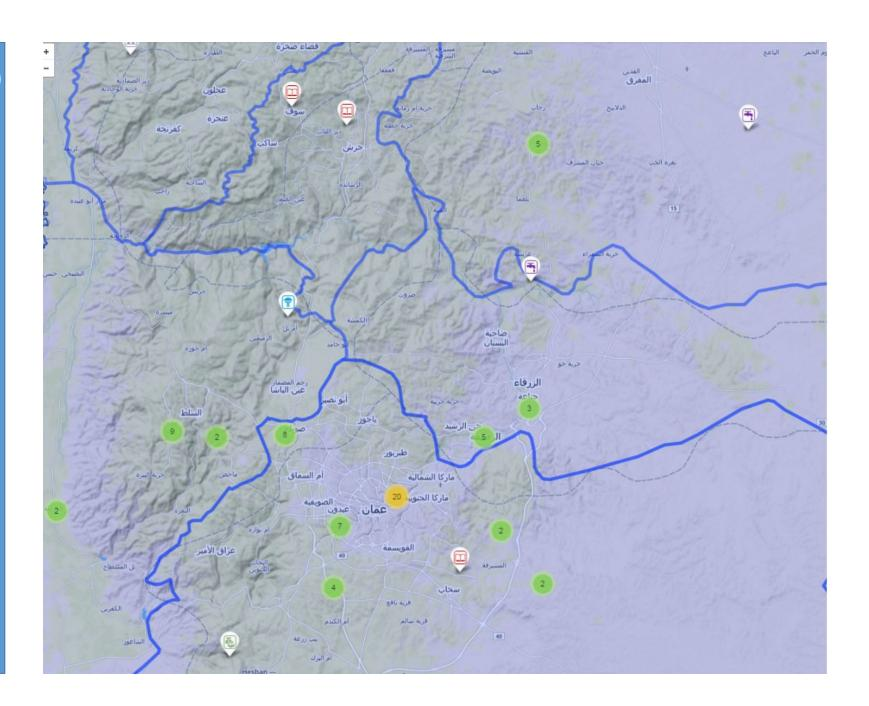
http://jordan.servicesadvisor.org/

There are Four main components of the system front end

- 1. The interactive map section
- The category (sector) section
- The region (governorate) section
- 4. The filter section

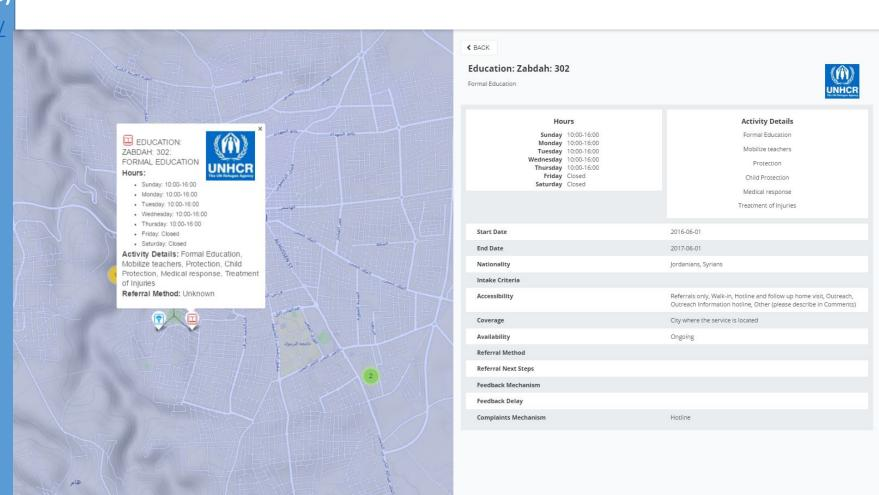


The map could be used to zoom ina certain location to show the available services at that location



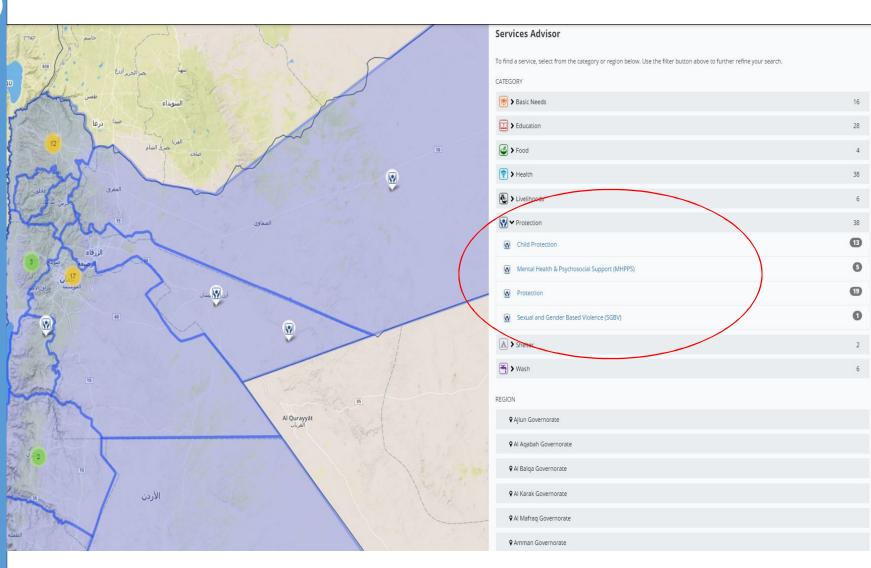
http://jordan.servicesadvisor.org/

Clicking on a certain activity will gives the exact details of the service as it was entered into the system



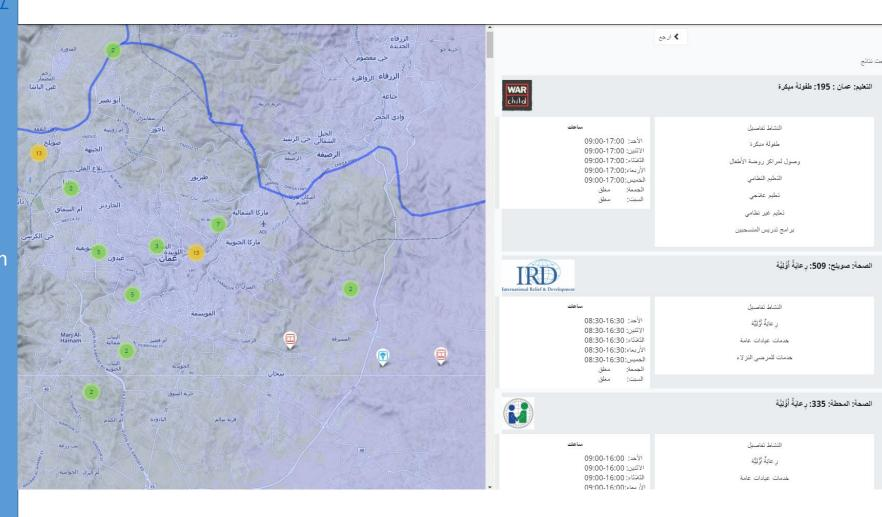
http://jordan.servicesadvisor.org/

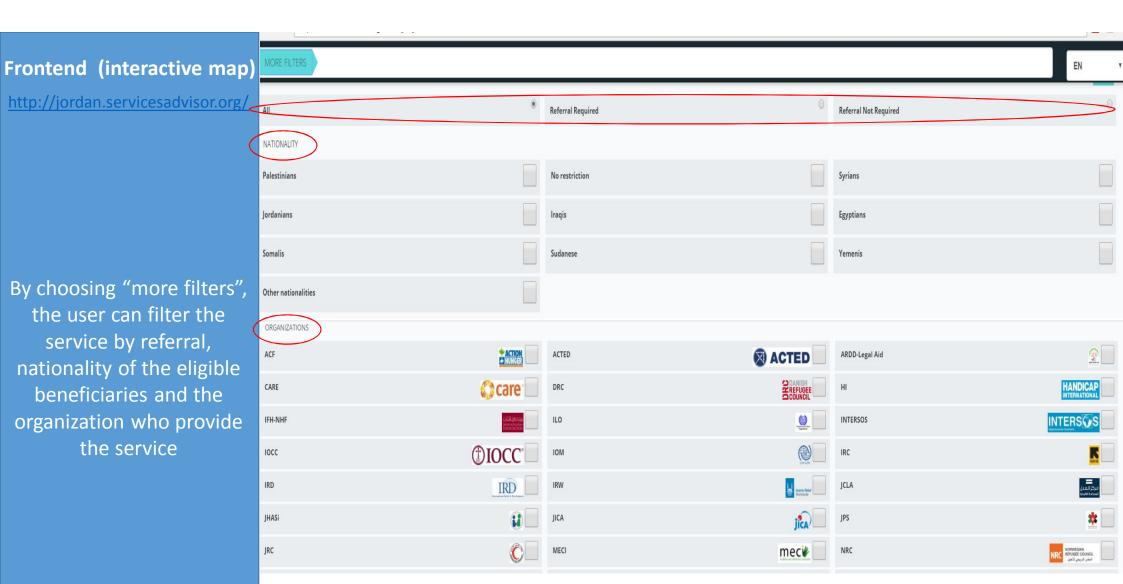
Choosing one of the sectors will show on the map all the active services belongs to that sector in addition to show the services by sub-sector



http://jordan.servicesadvisor.org/

Clicking on a certain region (governorate) will shoe the service in that governorate (here Amman as example)







UNHCR Jordan Inter Agency Coordination Unit

