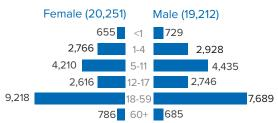


#### Monthly camp profile: Camp 1E

September 2018

# Refugees (individuals) by age and





## Trend of new arrivals (individuals)





## Refugees (HHs) with specific

needs (Source: RRRC/UNHCR)

Families with specific needs		2,878
Single female parent	1,134	
Families with a person with disability	550	
Families with people with serious medical condition	483	
Families with older person at risk	450	
Families with older person at risk with children	318	
Families with separated children	168	
Single male parents with infants	56	
Families with unaccompanied children	41	

## No. of actors' presence by sector (34) Protection (Source: Protection Sector, UNHCR/BRAC)

(Source: Sector/Sub-sector 4Ws, BRAC)

$\mathbf{h}$			
<b>M</b>	Site Management	RRRC, BRAC (SMS)	
<b>\</b>	Protection	TAI, HI, COAST, MUKTI, WWC, BITA, SCI, CARE	
*I	GBV	RTMI, TAI, MUKTI, COAST, BRAC, SCI	
Ŵ	Child Protection	COAST, MUKTI, TAI	
1	Shelter/NFI	BRAC, BDRCS	
-	WASH	BRAC, ACF, CCDB, COAST, DPHE, IOM, ICCO/ACT-A, MoDMR, OBAT, OXFAM, TDH, CARE, MUKTI, SHED	
Q	Nutrition	TDH, BRAC, ACF	
*	Health	RTMI, HI, FRIENDSHIP, GK/MI, BRAC, OH, HF, WHO	
	Education	CODEC, MUKTI, YPSA, PLAN, BRAC	
٩	Food Security	WFP, MUKTI	
NP2	Environment	IUCN	
Ø	Assessment	HELVETAS/REACH, NPM/IOM	

#### **Camp in Charge** RRRC Shamimul Haq Pavel paveladmin24@gmail.com; camp3rrrc@qmail.com 7 +880 17 1331 4757/18 4746 6803 **SMS** Agency BRAC **Roberts Sila Muthini** Reference in the second 1 +880 17 0127 0739

Camp area	633,583 sq.m
Total household	s 9,082
Total individuals	39,463
Population dens	sity 15 sq.m
Children (≲17)	21,085
Elephant watch	towers 2
Fire points	30
Information poir	nts <b>2</b>
Distribution cen	ters 1
Police stations	0
Refugees (indivi relocated from t	'



## Site Management (SM) (Source: UNHCR/BRAC)

Camp coordination meeting	Weekly
Emergency response coordination meeting	Weekly
Presence of service monitoring agency	Yes
Feedback / complaint mechanism functioning	Yes
Safety Unit Volunteer (SUVs) functioning	Yes
No. of camp actors reached by CCCM trainings	1
No. of community committees	4

 -	
No. of child friendly spaces	21
No. of multipurpose centres	1
No. of community centers	1
No. of women friendly spaces	5
No. of unaccompanied and separated children reunified with primary caregiver	TBC
No. of individuals benefitting from life skills	TBC
and resilience programme	
No. of individuals at risk of GBV receiving PSS services	1,092
No. of individuals participating in GBV	TBC
prevention programs	
No. of individuals benefitting from legal assistance/	TBC
counselling	
Presence of camp protection focal point	Yes

Note: TBC (To Be Confirmed)



#### Monthly camp profile: Camp 1E

September 2018

#### Shelter/Site Infrastructure/NFI (Source: Shelter Sector, UNHCR)

No. of HHs received upgraded shelter kits	9,677
No. of HHs received tie-down kits	8,609
No. of HHs received LPG and cylinder	320
No. of HHs received solar lamp	1,306
No. of street lights	42
Bridge construction (Bamboo/Culvert) (m.)	TBC
Retaining wall construction (sq.m)	844
Road construction (Footpath/Pathway) (m.)	TBC
Drainage construction (m.)	6,897
Stair construction (m.)	1,780

## WASH (Source: REACH)

No. of water points	875
No. of functional water points	652
No. of latrines	1,933
No. of functional latrines	1,669

#### Nutrition (Source: Nutrition Sector, BRAC)

No. of nutritional facilities	4
No. of children screened and referred	TBC
No. of children treated with severe acute malnutrition	TBC

## Health (Source: Health Sector, UNHCR, Protection Sector)

8		
	No. of health facilities	4
	No. of children benefitted from psycho-social activities	337
	No. of outpatients for medical consultations from the existing total health facility	111,322
	No. of Community Health Workers (CHWs)	14
	Education (Source: Education Sector, BRAC)	
	No. of learning facilities established	98
•	% of children aged 3-5 enrolled in learning spaces	5
•	% of children aged 6-14 enrolled in learning spaces	10

- % of children aged 15-17 enrolled in 0 learning spaces No. of teachers' received foundational TBC

teaching and content

## Food Security (Source: WFP, July 2018)

9,343 No. of HHs received general food distribution/e-vounchers

## Site management service monitoring

Secto	r	Indicator	Sector standard	Achievement
Î	Site Management	Presence of camp manager/administrator	Yes/No	Yes
	Protection	% of persons benefitted from community based protection	100%	64%
	Shelter	Usable area per person (sq.m)	20	15
-	WASH	No. of persons per water point	250	45
		No. of persons per latrine	20	20
*	Health	No. of persons per health facility	6,000	4,385
	Education	% of children access to teaching & learning centre	100%	15%
	Food Security	% of HHs received general food distribution/e-vouchers	100%	103%

Less than 50%/minimum standard \_\_\_\_\_ 50-80%/minimum standard


>80%/minimum standard reached

Note: TBC (To Be Confirmed)



Monthly camp profile: Camp 1E

#### September 2018



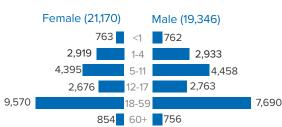
Feedback: bgdcoim@unhcr.org



#### Monthly camp profile: Camp 1W

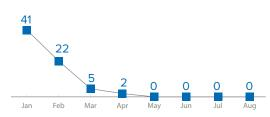
September 2018

## Refugees (individuals) by age and gender breakdown (Source: RRRC/UNHCR)



## Trend of new arrivals (individuals)

in 2018 (Source: RRRC/UNHCR)



## Refugees (HHs) with specific

needs (Source: RRRC/UNHCR)

#### No. of actors' presence by sector (29) Protection (Source: Protection Sector, UNHCR) (Source: Sector/Sub-sector 4Ws, BRAC)

Site Mana	-	BRAC (SMS)
Protection	I IAI, П	I, BITA, MoWCA
🗰 GBV	MUKT	I, TAI, MoWCA, CARE, BRAC
Child Pro	tection RI, CC CARE	DEC, SCI, BRAC, COAST, MoWCA,
Shelter/N	FI BRAC	, HI, BDRCS, CCDB
WASH	BRAC	, NGOF, ACF, COAST, SHED, BGS
. Nutrition	ACF, \	WWC, TDH
🐓 Health	GK, A	CF, HI, AMDA, RTMI, HAEFA
Education	CODE BRAC	C, MUKTI, YPSA, PLAN, COAST,
Even Sec	urity WFP, I	MUKTI
Privironm	ent IUCN	
Assessme	ent HELVI	ETAS/REACH, NPM/IOM

#### **Camp in Charge** RRRC Shamimul Haq Pavel paveladmin24@gmail.com; camp3rrrc@qmail.com **A** +880 17 1331 4757/18 4746 6803 **SMS** Agency BRAC Joshua Ogola joshua.ogola@brac.net

+880 17 0127 0940	
Camp area 534,39	93 sq.m
Total households	9,349
Total individuals	40,516
Population density	11 sq.m
Children (≤17)	21,656
Elephant watch towers Fire points	3 30
Information points	0
Distribution centers	1
Police stations	0
Refugees (individuals) relocated from the camp	782

2,751



## Site Management (SM) (Source: UNHCR/BRAC)

Camp coordination meeting	Weekly
Emergency response coordination meeting	Weekly
Presence of service monitoring agency	Yes
Feedback / complaint mechanism functioning	Yes
Safety Unit Volunteer (SUVs) functioning	Yes
No. of camp actors reached by CCCM trainings	TBC
No. of community committees	4

No. of child friendly spaces	3
No. of multipurpose centres	TBC
No. of community centers	TBC
No. of women friendly spaces	4
No. of unaccompanied and separted children reunified with primary caregiver	93
No. of individuals benefitting from life skills	356
and resilience programme	
No. of individuals at risk of GBV receiving	1,730
PSS services No. of individuals participating in GBV prevention programs	409
No. of individuals benefitting from legal assistance/ counselling	20
Presence of camp protection focal point	Yes

Note: TBC (To Be Confirmed)



#### Monthly camp profile: Camp 1W

September 2018

## Shelter/Site Infrastructure/NFI

(Source:	Shelter	Sector,	UNHCR,

No. of HHs received upgraded shelter kits	9,863
No. of HHs received tie-down kits	9,916
No. of HHs received LPG and cylinder	281
No. of HHs received solar lamp	660
No. of street lights	79
Bridge construction (Bamboo/Culvert) (m.)	133
Retaining wall construction (sq.m)	937
Road construction (Footpath/Pathway) (m.)	TBC
Drainage construction (m.)	9,516
Stair construction (m.)	1,515

## WASH (Source: REACH)

No. of water points	839
No. of functional water points	622
No. of latrines	1,815
No. of functional latrines	1,363

#### Nutrition (Source: Nutrition Sector/BRAC)

No. of nutritional facilities	5
No. of children screened and referred	TBC
No. of children treated with severe acute malnutrition	TBC

## Health (Source: Health Sector, UNHCR, Protection Sector)

8	I CUILIT (Source: Health Sector, UNHCR, Protection Sector)	
	No. of health facilities	10
	No. of children benefitted from psycho-social activities	7,739
	No. of outpatients for medical consultations from the existing total health facility	66,996
	No. of Community Health Workers (CHWs)	56
	Education (Source: Education Sector, BRAC)	
	No. of learning facilities established	32
	% of children aged 3-5 enrolled in learning spaces	5
	% of children aged 6-14 enrolled in learning spaces	14
	% of children aged 15-17 enrolled in learning spaces	0
	No. of teachers' received foundational	25

Food Security (Source: WFP, July 2018)

teaching and content

9,360 No. of HHs received general food distribution/e-vounchers

## Site management service monitoring

Secto	r	Indicator	Sector standard	Achievement
	Site Management	Presence of camp manager/administrator	Yes/No	Yes
	Protection	% of persons benefitted from community based protection	100%	63%
	Shelter	Usable area per person (sq.m)	20	11
-	WASH	No. of persons per water point	250	48
		No. of persons per latrine	20	22
*	Health	No. of persons per health facility	6,000	4,052
	Education	% of children access to teaching & learning centre	100%	19%
	Food Security	% of HHs received general food distribution/e-vouchers	100%	100%

Less than 50%/minimum standard \_\_\_\_\_ 50-80%/minimum standard

>80%/minimum standard reached

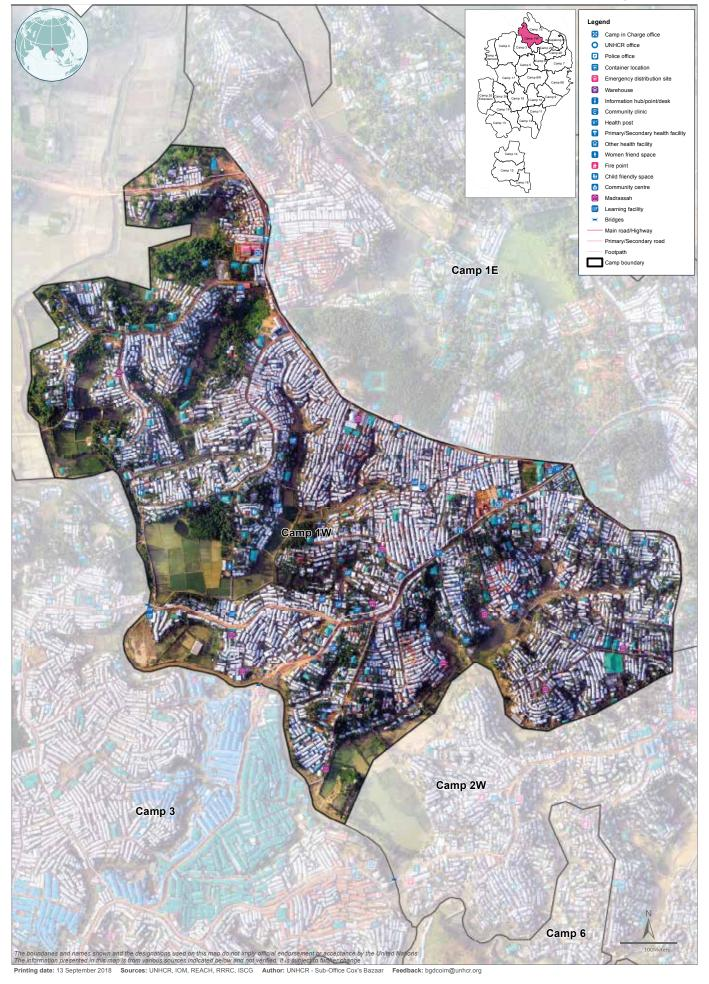
Note: TBC (To Be Confirmed)

Data extracted as of Aug 2018 unless specified



Monthly camp profile: Camp 1W

September 2018

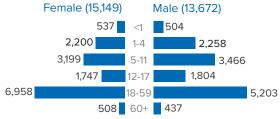




#### Monthly camp profile: Camp 2E

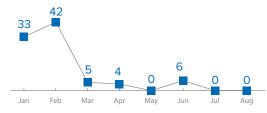
September 2018





## Trend of new arrivals (individuals)





## Refugees (HHs) with specific

needs (Source: RRRC/UNHCR)

Families with specific needs			2,171
Single female parent		1,187	
Families with people with serious medical condition	312		
Families with a person with disability	256		
Families with older person at risk	247		
Families with older person at risk with children	200		
Families with separated children	158		
Families with unaccompanied children	52		
Single male parents with infants	50		

#### No. of actors' presence by sector (21) (Source: Sector/Sub-sector 4Ws, DRC)

	Site Management	RRRC, DRC (SMS)
	Protection	TAI, DRC, BRAC, MoWCA, RTC
*İ	GBV	MUKTI
	Child Protection	DRC, CODEC, BRAC
	Shelter/NFI	DRC, BDRCS, ACF, BRAC, MHI, BDRC
-	WASH	BRAC, ACF
Q	Nutrition	ACF, SAPRV
*	Health	IOM, GK, RTMI
	Education	BRAC, MUKTI, CODEC, COAST, TRUST
2	Food Security	MUKTI, BA
	Environment	IUCN
Ø	Assessment	HELVETAS/REACH, NPM/IOM, SHED/IOM, ACF





## Site Management (SM) (Source: UNHCR/DRC)

Camp coordination meeting	Weekly
Emergency response coordination meeting	Weekly
Presence of service monitoring agency	Yes
Feedback / complaint mechanism functioning	Yes
Safety Unit Volunteer (SUVs) functioning	Yes
No. of camp actors reached by CCCM trainings	TBC
No. of community committees	2

## Protection (Source: Protection Sector, UNHCR/DRC)

No. of child friendly spaces	4
No. of multipurpose centres	0
No. of community centers	0
No. of women friendly spaces	1
No. of unaccompanied and separated children reunified with caregiver	13
No. of individuals benefitting from life skills	TBC
and resilience programme	
No. of individuals at risk of GBV receiving	1,014
PSS services	
No. of individuals participating in GBV	TBC
prevention programs	
No. of individuals benefitting from legal assistance/	ТВС
counselling	
Presence of camp protection focal point	Yes

Note: TBC (To Be Confirmed)



#### Monthly camp profile: Camp 2E

September 2018

## Shelter/Site Infrastructure/NFI

No. of HHs received upgraded shelter kits	6,987
No. of HHs received tie-down kits	6,478
No. of HHs received LPG and cylinder	TBC
No. of HHs received solar lamp	5,758
No. of street lights	68
Bridge construction (Bamboo/Culvert) (m.)	TBC
Retaining wall construction (sq.m)	TBC
Road construction (Footpath/Pathway) (m.)	5,313
Drainage construction (m.)	386
Stair construction (m.)	997

## WASH (Source: REACH)

No. of water points	498
No. of functional water points	408
No. of latrines	821
No. of functional latrines	756

#### Nutrition (Source: Nutrition Sector)

No. of nutritional facilities	TBC
No. of children screened and referred	TBC
No. of children treated with severe acute malnutrition	TBC

## Health (Source: Health Sector, UNHCR, Protection Sector)

•		
	No. of health facilities	1
	No. of children benefitted from psycho-social activities	TBC
	No. of outpatients for medical consultations from the existing total health facility	TBC
	No. of Community Health Workers (CHWs)	30
	Education (Source: Education Sector)	
	No. of learning facilities established	25
	% of children aged 3-5 enrolled in learning spaces	21

learning spaces	
% of children aged 6-14 enrolled in learning spaces	25
% of children aged 15-17 enrolled in learning spaces	0

No. of teachers' received foundational 25 teaching and content

Food Security (Source: WFP, July 2018)

7,603 No. of HHs received general food distribution/e-vounchers

## Site management service monitoring

Secto	or	Indicator	Sector standard	Achievement
Î	Site Management	Presence of camp manager/administrator	Yes/No	Yes
	Protection	% of persons benefitted from community based protection	100%	ТВС
	Shelter	Usable area per person (sq.m)	20	8
-	WASH	No. of persons per water point	250	58
-		No. of persons per latrine	20	35 🔴
*	Health	No. of persons per health facility	6,000	14,411
	Education	% of children access to teaching & learning centre	100%	46%
	Food	% of HHs received general food distribution/e-vouchers	100%	110%

Less than 50%/minimum standard \_\_\_\_\_ 50-80%/minimum standard

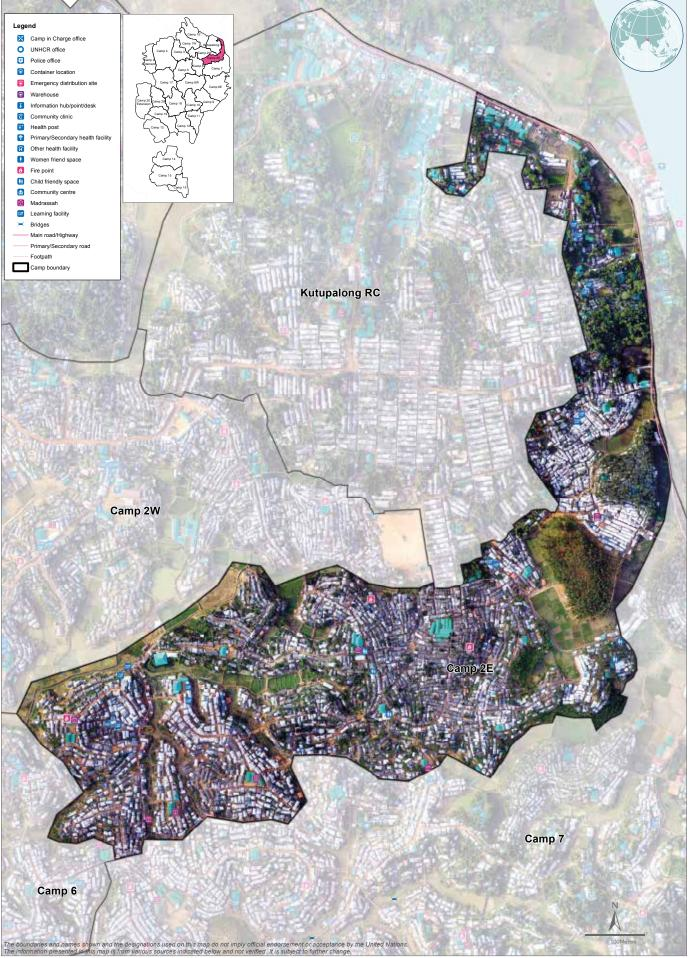
>80%/minimum standard reached

Note: TBC (To Be Confirmed)



## BANGLADESH REFUGEE EMERGENCY Monthly camp profile: Camp 2E

September 2018



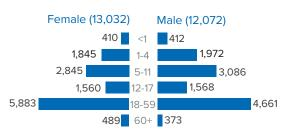
Ine information presented in this map is from various sources indicated below and not verified. It is subject to further change. Printing date: 13 September 2018 Sources: UNHCR, IOM, REACH, RRRC, ISCG Author: UNHCR - Sub-Office Cox's Bazaar Feedback: bgdcoim@unhcr.org



## Monthly camp profile: Camp 2W

September 2018





#### Trend of new arrivals (individuals) in 2018 (Source: RRRC/UNHCR)



#### Refugees (HHs) with specific needs (Source: RRRC/UNHCR)

Families with specific needs			1,693
Single female parent		796	
Families with a person with disability	280		
Families with people with serious medical condition	264		
Families with older person at risk	239		
Families with older person at risk with children	112		
Families with separated children	106		
Single male parents with infants	62		
Families with unaccompanied children	18		

# No. of actors' presence by sector (21)

(Source: Sector/Sub-sector 4Ws, DRC)

Site Management	RRRC, DRC (SMS)
Protection	DRC, TAI, BRAC, MoWCA, RTC
🗰 GBV	TAI
Child Protection	DRC, CODEC, BRAC
Shelter/NFI	DRC, BDRCS, BRAC, MHI, BDRC
🗮 WASH	BRAC, ACF, SHED
	ACF
🚏 Health	GK, IOM, RTMI
Education	CODEC, MUKTI, BRAC, COAST, TRUST
Sood Security	MUKTI, BA
Assessment	HELVETAS/REACH, NPM/IOM, SHED/IOM, ACF

Camp in Charge	RRRC
Md. Rezaul Karim	
🖄 camp2rrrc@gmail.com	
+880 18 1935 9953	
SMS Agency	DRC
Lindsey Grimshaw	
Reference index in	
+880 18 8598 0242	
Camp area <b>398,44</b>	<mark>5 sq.</mark> m

Camp area	398,445 sq.m
Total households	5 <b>,736</b>
Total individuals	25,104
Population densi	ity <b>10 sq.m</b>
Children (≲17)	13,698
Elephant watch t	owers 0
Fire points	60
Information poin	ts 3
Distribution cent	ers 6
Police stations	0
Refugees (indivic relocated from th	,



## Site Management (SM) (Source: UNHCR/DRC)

Camp coordination meeting	Weekly
Emergency response coordination meeting	Weekly
Presence of service monitoring agency	Yes
Feedback / complaint mechanism functioning	Yes
Safety Unit Volunteer (SUVs) functioning	Yes
No. of camp actors reached by CCCM trainings	TBC
No. of community committees	2

## Protection (Source: Protection Sector, UNHCR)

No. of child friendly spaces	5
No. of multipurpose centres	0
No. of community centers	2
No. of women friendly spaces	1
No. of unaccompanied and separated children reunified with caregiver	159
No. of individuals benefitting from life skills	2,323
and resilience programme	
No. of individuals at risk of GBV receiving	107
PSS services	
No. of individuals participating in GBV	866
prevention programs	
No. of individuals benefitting from legal assistance/	4
counselling	
Presence of camp protection focal point	Yes

Note: TBC (To Be Confirmed)



#### Monthly camp profile: Camp 2W

September 2018

## Shelter/Site Infrastructure/NFI

(Source:	Shelter	Sector,	UNHCR

No. of HHs received upgraded shelter kits	5,554
No. of HHs received tie-down kits	5,729
No. of HHs received LPG and cylinder	TBC
No. of HHs received solar lamp	3,206
No. of street lights	59
Bridge construction (Bamboo/Culvert) (m.)	TBC
Retaining wall construction (sq.m)	325
Road construction (Footpath/Pathway) (m.)	880
Drainage construction (m.)	TBC
Stair construction (m.)	TBC

## WASH (Source: REACH)

No. of water points	428
No. of functional water points	324
No. of latrines	1,039
No. of functional latrines	711

#### Nutrition (Source: Nutrition Sector)

No. of nutritional facilities	1
No. of children screened and referred	TBC
No. of children treated with severe acute malnutrition	TBC

## Health (Source: Health Sector, UNHCR, Protection Sector)

	No. of health facilities	7
	No. of children benefitted from psycho-social activities	24,621
	No. of outpatients for medical consultations from the existing total health facility	103,877
•	No. of Community Health Workers (CHWs)	43
	Education (Source: Education Sector)	
	No. of learning facilities established	43

No. of learning facilities established	75
% of children aged 3-5 enrolled in learning spaces	15
% of children aged 6-14 enrolled in learning spaces	20
% of children aged 15-17 enrolled in learning spaces	1
No. of teachers' received foundational teaching and content	44

Food Security (Source: WFP, July 2018)

5,877 No. of HHs received general food distribution/e-vounchers

## Site management service monitoring

Secto	r	Indicator	Sector standard	Achievement
Î	Site Management	Presence of camp manager/administrator	Yes/No	Yes
	Protection	% of persons benefitted from community based protection	100%	3%
	Shelter	Usable area per person (sq.m)	20	10
-	WASH	No. of persons per water point	250	59
		No. of persons per latrine	20	24
*	Health	No. of persons per health facility	6,000	4,184
	Education	% of children access to teaching & learning centre	100%	36%
	Food Security	% of HHs received general food distribution/e-vouchers	100%	102%

Less than 50%/minimum standard 🛑 50-80%/minimum standard

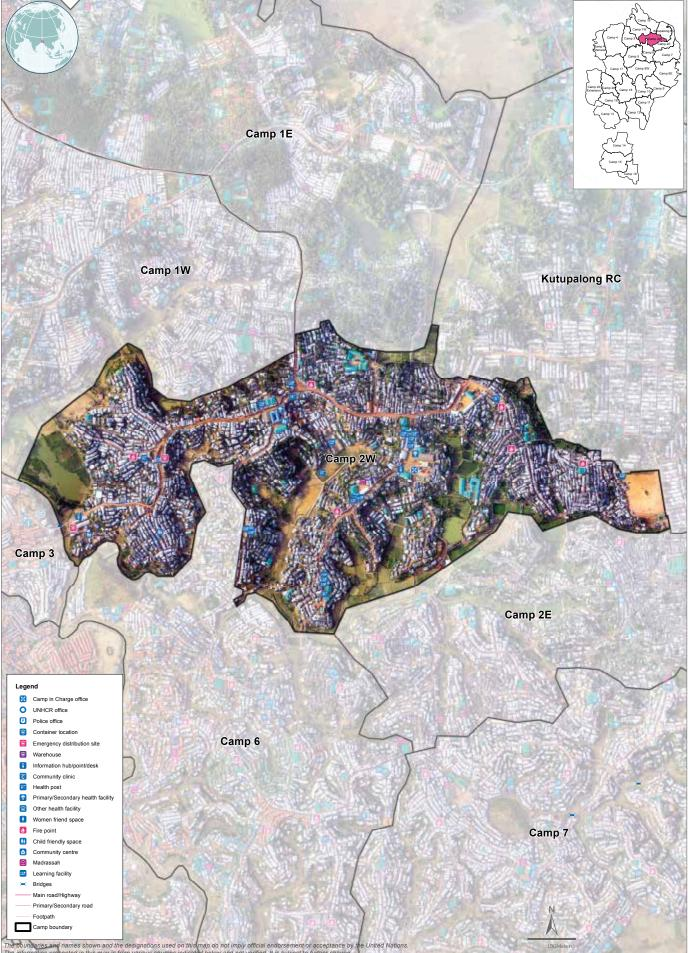
>80%/minimum standard reached

Note: TBC (To Be Confirmed)



Monthly camp profile: Camp 2W

September 2018



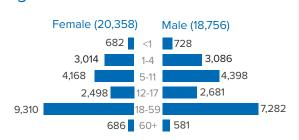
The bounderies and names shown and the designations used on this map do not imply official endorsement or acceptance by the United Nations. The information prevented in this map is from various sources indicated below and not verified. It is subject to further change. Printing date: 13 September 2018 Sources: UNHCR, IOM, REACH, RRRC, ISCG Author: UNHCR - Sub-Office Cox's Bazaar Feedback: bgdcoim@unhcr.org



#### Monthly camp profile: Camp 3

September 2018

# Refugees (individuals) by age and gender breakdown (Source: RRRC/UNHCR)



#### Trend of new arrivals (individuals)



## Refugees (HHs) with specific

needs (Source: RRRC/UNHCR)

Families with specific needs			2,649
Single female parent		1,411	
Families with a person with disability	375	-	
Families with older person at risk	355		
Families with people with serious medical condition	328		
Families with older person at risk with children	292		
Families with separated children	198		
Single male parents with infants	6		
Families with unaccompanied children	62		

## No. of actors' presence by sector (43)

(Source: Sector/Sub-sector 4Ws, ACTED)

Site Management	RRRC, HELVETAS/ACTED (SMS)
Protection	BNWLA, BRAC, OXFAM, HI
GBV	BNWLA, BRAC, RI, RTMI, CCDB, MoWCA, OXFAM
Child Protection	BRAC, RI, HI, MUKTI, SCI, ACF
Shelter/NFI	BRAC, BDRCS, ACF, CARITAS, OBAT, CI, WWC, MHI, KA, AFF, ACT-A, OXFAM, DF
WASH	OXFAM, NGOF, ACF, BRAC, BA, PLAN, WATERAID
	TDH, SARPV, WWC/MEDAIR, ACF, KA
tealth	RTMI, RI, BRAC, HI, PHD, DALIT, IRC, CI, FRIENDSHIP, MSF, IOM, TMSS, AFF, DAM, RCDS
Education	CODEC, MUKTI, PLAN, BRAC
Sood Security	MUKTI, OXFAM, SCI, YPSA, WFP
Privironment	IUCN
Assessment	HELVETAS/REACH, NPM/IOM, ACTED

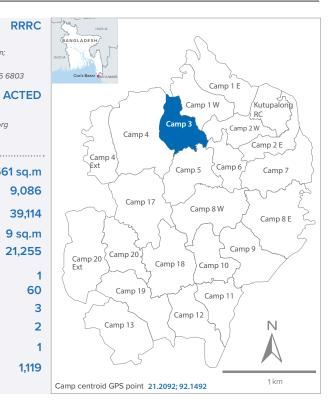
## e and Camp in Charge



- +880 17 1331 4757/18 4746 6803
- SMS Agency

#### Erini Kakavoulia

eirini,kakavoulia@acted.or	rg
+880 18 5120 1369	
Camp area 453,5	61 sq.m
Total households	9,086
Total individuals	39,114
Population density	9 sq.m
Children (≲17)	21,255
Elephant watch towers	1
Fire points	60
Information points	3
Distribution centers	2
Police stations	1
Refugees (individuals) relocated from the camp	1,119



## Site Management (SM) (Source: UNHCR/ACTED)

Camp coordination meeting	Weekly
Emergency response coordination meeting	Weekly
Presence of service monitoring agency	Yes
Feedback / complaint mechanism functioning	Yes
Safety Unit Volunteer (SUVs) functioning	Yes
No. of camp actors reached by CCCM trainings	TBC
No. of community committees	2

## Protection (Source: Protection Sector, UNHCR/ACTED)

No. of child friendly spaces	34
No. of multipurpose centres	TBC
No. of community centers	1
No. of women friendly spaces	3
No. of unaccompanied and separated children reunified with caregiver	TBC
No. of individuals benefitting from life skills and resilience programme	3,322
No. of individuals at risk of GBV receiving PSS services	518
No. of individuals participating in GBV prevention programs	223
No. of individuals benefitting from legal assistance/ counselling	TBC
Presence of camp protection focal point	Yes

Note: TBC (To Be Confirmed)



#### Monthly camp profile: Camp 3

September 2018

## Shelter/Site Infrastructure/NFI

(Source: Shelter Sector,	UNHCR)
--------------------------	--------

No. of HHs received upgraded shelter kits	5,407
No. of HHs received tie-down kits	6,149
No. of HHs received LPG and cylinder	3,875
No. of HHs received solar lamp	7,402
No. of street lights	281
Bridge construction (Bamboo/Culvert) (m.)	179
Retaining wall construction (sq.m)	451
Road construction (Footpath/Pathway) (m.)	TBC
Drainage construction (m.)	4,532
Stair construction (m.)	518

## WASH (Source: REACH)

No. of water points	709
No. of functional water points	409
No. of latrines	1,987
No. of functional latrines	1,524

#### Nutrition (Source: Nutrition Sector, ACTED)

No. of nutritional facilities	4
No. of children screened and referred	28,724
No. of children treated with severe acute malnutrition	146

# Health (Source: Health Sector, UNHCR, Protection Sector, ACTED)

	No. of health facilities	8
	No. of children benefitted from psycho-social activities	8,731
	No. of outpatients for medical consultations from the existing total health facility	90,926
	No. of Community Health Workers (CHWs)	96
	Education (Source: Education Sector, ACTED)	
	No. of learning facilities established	29
•	% of children aged 3-5 enrolled in learning spaces	6
	% of children aged 6-14 enrolled in learning spaces	12
•	% of children aged 15-17 enrolled in learning spaces	0
	No. of teachers' received foundational teaching and content	192

## Food Security (Source: WFP, July 2018)

8,838 No. of HHs received general food distribution/e-vounchers

## Site management service monitoring

Sector		Indicator	Sector standard	Achievement
s s	Site Management	Presence of camp manager/administrator	Yes/No	Yes
₽	Protection	% of persons benefitted from community based protection	100%	58%
숱 s	Shelter	Usable area per person (sq.m)	20	9
V	VASH	No. of persons per water point	250	55
-		No. of persons per latrine	20	20
-	Health	No. of persons per health facility	6,000	4,889
E	Education	% of children access to teaching & learning centre	100%	18%
۶ و	Food Security	% of HHs received general food distribution/e-vouchers	100%	97%

Less than 50%/minimum standard \_\_\_\_\_ 50-80%/minimum standard

>80%/minimum standard reached

Note: TBC (To Be Confirmed)

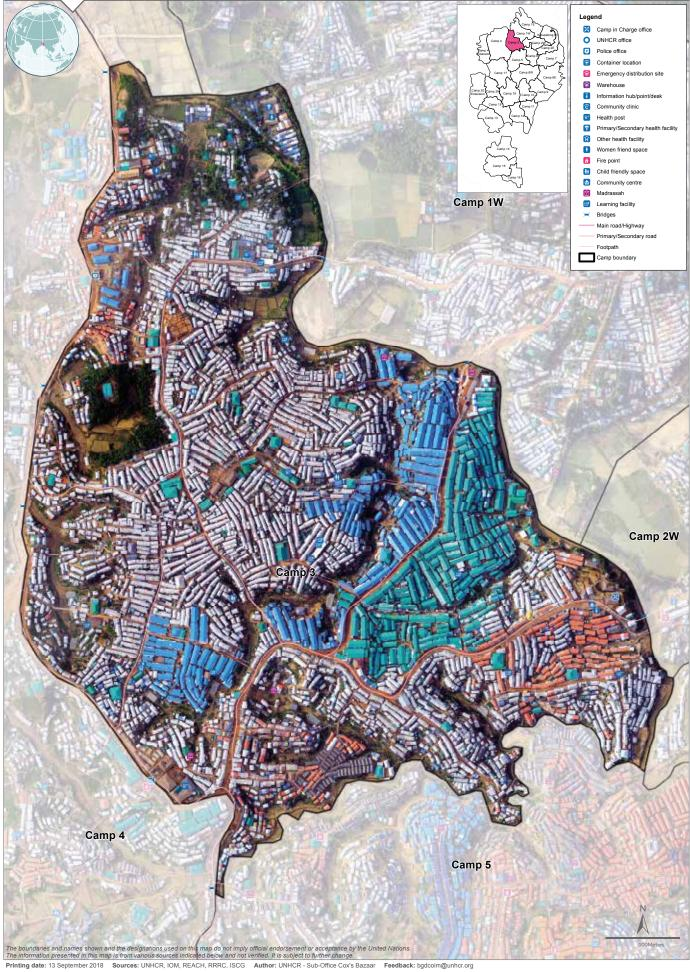
Data as of Aug 2018 unless specified

Next update: October 2018 Sources: UNHCR, ISCG/4Ws, RRRC/UNHCR/Family Counting, REACH, WFP, ACTED Feedback: bgdcoim@unhcr.org



Monthly camp profile: Camp 3

September 2018

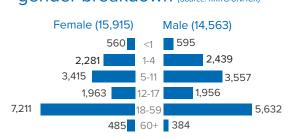




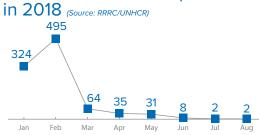
## Monthly camp profile: Camp 4

September 2018

# Refugees (individuals) by age and gender breakdown (Source: RRRC/UNHCR)



## Trend of new arrivals (individuals)



# Refugees (HHs) with specific needs (Source: RRRC/UNHCR)

Families with specific needs	
Single female parent	1,432
Families with older person at risk	290
Families with people with serious medical condition	268
Families with separated children	239
Families with older person at risk with children	196
Families with a person with disability	180
Single male parents with infants	100
Families with unaccompanied children	88

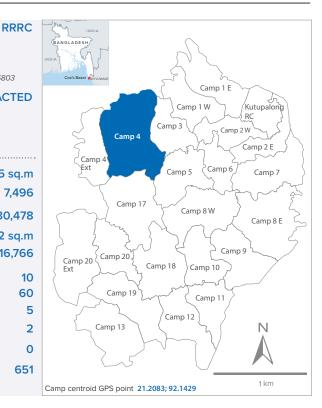
#### No. of actors' presence by sector (39) (Source: Sector/Sub-sector 4Ws, ACTED)

Site Manageme	ent RRRC, HELVETAS/ACTED (SMS)
Protection	BNWLA, BRAC, HI, OXFAM, HOPE
👬 GBV	BNWLA, BRAC, RTMI, CCDB, MoWCA, OXFAM
Child Protection	SCI, TDH, RI, CODEC, CARITAS, BRAC, HI, MUKTI, UTSA
Shelter/NFI	BRAC, CARITAS, BDRCS, OXFAM, KA, CI, MHI
WASH	OXFAM, NGOF, BRAC, ACF, WATERAID, BA, PLAN
	SCI, TDH, ACF, SARPV, WVI
Health	GK, RTMI, OBAT, HI, SCI, HOPE, BDRCS, BGS, PHD
Education	CODEC, SCI/DAM, MUKTI, OBAT, YPSA, UTSA
bood Security	AAB/YPSA, OXFAM, SCI, MUKTI, WFP
Privironment	IUCN
Assessment	HELVETAS/REACH, NPM/IOM, ACTED

# e and Camp in Charge

2,455

Shamimul Haq Pavel		
paveladmin24@g. camp3rrrc@gmail		
+880 17 1331 4757	//18 4746 6803	
SMS Agency	ACTED	
Pauline Hede		
pauline.hede@ac		
+880 18 2948 861	16	
Camp area 1;	148,345 sq.m	
Total households	7,496	
Total individuals	30,478	
Population density	12 sq.m	
Children (≤17)	16,766	
Elephant watch to	wers 10	
Fire points	60	
Information points	5	
Distribution center	s 2	
Police stations	C	
Refugees (individu relocated from the	,	



## Site Management (SM) (Source: UNHCR/ACTED)

Camp coordination meeting	Weekly
Emergency response coordination meeting	Weekly
Presence of service monitoring agency	Yes
Feedback / complaint mechanism functioning	Yes
Safety Unit Volunteer (SUVs) functioning	Yes
No. of camp actors reached by CCCM trainings	TBC
No. of community committees	2

## Protection (Source: Protection Sector, UNHCR/ACTED)

<ul> <li>No. of multipurpose centres</li> <li>No. of community centers</li> <li>No. of community centers</li> <li>No. of women friendly spaces</li> <li>No. of unaccompanied and separated children reunified with primary caregiver</li> <li>No. of individuals benefitting from life skills</li> <li>No. of individuals benefitting from life skills</li> <li>No. of individuals at risk of GBV receiving</li> <li>No. of individuals participating in GBV</li> <li>prevention programs</li> <li>No. of individuals benefitting from legal assistance/ TBC counselling</li> </ul>		
<ul> <li>No. of community centers</li> <li>No. of women friendly spaces</li> <li>No. of unaccompanied and separated children</li> <li>no. of unaccompanied and separated children</li> <li>no. of individuals benefitting from life skills</li> <li>No. of individuals benefitting from life skills</li> <li>No. of individuals at risk of GBV receiving</li> <li>No. of individuals participating in GBV</li> <li>no. of individuals benefitting from legal assistance/</li> <li>No. of individuals benefitting from legal assistance/</li> </ul>	No. of child friendly spaces	28
<ul> <li>No. of women friendly spaces</li> <li>No. of unaccompanied and separated children</li> <li>reunified with primary caregiver</li> <li>No. of individuals benefitting from life skills</li> <li>and resilience programme</li> <li>No. of individuals at risk of GBV receiving</li> <li>Services</li> <li>No. of individuals participating in GBV</li> <li>assistance/</li> <li>TBC counselling</li> </ul>	No. of multipurpose centres	6
<ul> <li>No. of unaccompanied and separated children 140 reunified with primary caregiver</li> <li>No. of individuals benefitting from life skills 704 and resilience programme</li> <li>No. of individuals at risk of GBV receiving 3,413 PSS services</li> <li>No. of individuals participating in GBV 351 prevention programs</li> <li>No. of individuals benefitting from legal assistance/ TBC counselling</li> </ul>	No. of community centers	3
<ul> <li>reunified with primary caregiver</li> <li>No. of individuals benefitting from life skills 704 and resilience programme</li> <li>No. of individuals at risk of GBV receiving 3,413 PSS services</li> <li>No. of individuals participating in GBV 351 prevention programs</li> <li>No. of individuals benefitting from legal assistance/ TBC counselling</li> </ul>	No. of women friendly spaces	4
<ul> <li>and resilience programme</li> <li>No. of individuals at risk of GBV receiving</li> <li>3,413         PSS services         No. of individuals participating in GBV         351         prevention programs         No. of individuals benefitting from legal assistance/         TBC counselling     </li> </ul>		140
PSS services       No. of individuals participating in GBV       351         prevention programs       No. of individuals benefitting from legal assistance/       TBC         counselling       Yes	3	704
<ul> <li>prevention programs</li> <li>No. of individuals benefitting from legal assistance/ counselling</li> </ul>	5	3,413
counselling		351
Presence of camp protection focal point Yes	5 5	ТВС
	Presence of camp protection focal point	Yes

Note: TBC (To Be Confirmed)



Health (Source: Health Sector, UNHCR, Protection Sector)

No. of children benefitted from psycho-social

No. of outpatients for medical consultations from the existing total health facility

No. of Community Health Workers (CHWs)

No. of learning facilities established % of children aged 3-5 enrolled in

% of children aged 6-14 enrolled in

% of children aged 15-17 enrolled in

No. of teachers' received foundational

general food distribution/e-vounchers

Food Security (Source: WFP, July 2018)

Education (Source: Education Sector, ACTED)

No. of health facilities

activities

learning spaces

learning spaces

learning spaces

teaching and content

No. of HHs received

#### Monthly camp profile: Camp 4

September 2018

10

88

8

46

1

161

6,957

11,268

64,203 100

#### Shelter/Site Infrastructure/NFI (Source: Shelter Sector, UNHCR)

	No. of HHs received upgraded shelter kits	10,380 *
	No. of HHs received tie-down kits	9,969 *
	No. of HHs received LPG and cylinder	4,578
	No. of HHs received solar lamp	9,514 *
	No. of street lights	238
	Bridge construction (Bamboo/Culvert) (m.)	210
	Retaining wall construction (sq.m)	18,032
	Road construction (Footpath/Pathway) (m.)	398
	Drainage construction (m.)	14,473
	Stair construction (m.)	10,637
* Inc	ludes HHs of FF zone established last year and does not necessarily	

and does not necessa co-relates within the current HHs in camp

## WASH (Source: REACH)

No. of water points	1152
No. of functional water points	970
No. of latrines	2,357
No. of functional latrines	2,025

## Nutrition (Source: Nutrition Sector, ACTED)

No. of nutritional facilities	5
No. of children screened and referred	25,800
No. of children treated with severe acute malnutrition	98

## Site management service monitoring

Secto	r	Indicator	Sector standard	Achievement
Î	Site Management	Presence of camp manager/administrator	Yes/No	Yes
	Protection	% of persons benefitted from community based protection	100%	61%
	Shelter	Usable area per person (sq.m)	20	12
-	WASH	No. of persons per water point	250	26
		No. of persons per latrine	20	13
	Health	No. of persons per health facility	6,000	3,048
	Education	% of children access to teaching & learning centre	100%	54%
	Food Security	% of HHs received general food distribution/e-vouchers	100%	93%

Less than 50%/minimum standard \_\_\_\_\_ 50-80%/minimum standard

>80%/minimum standard reached

Note: TBC (To Be Confirmed)

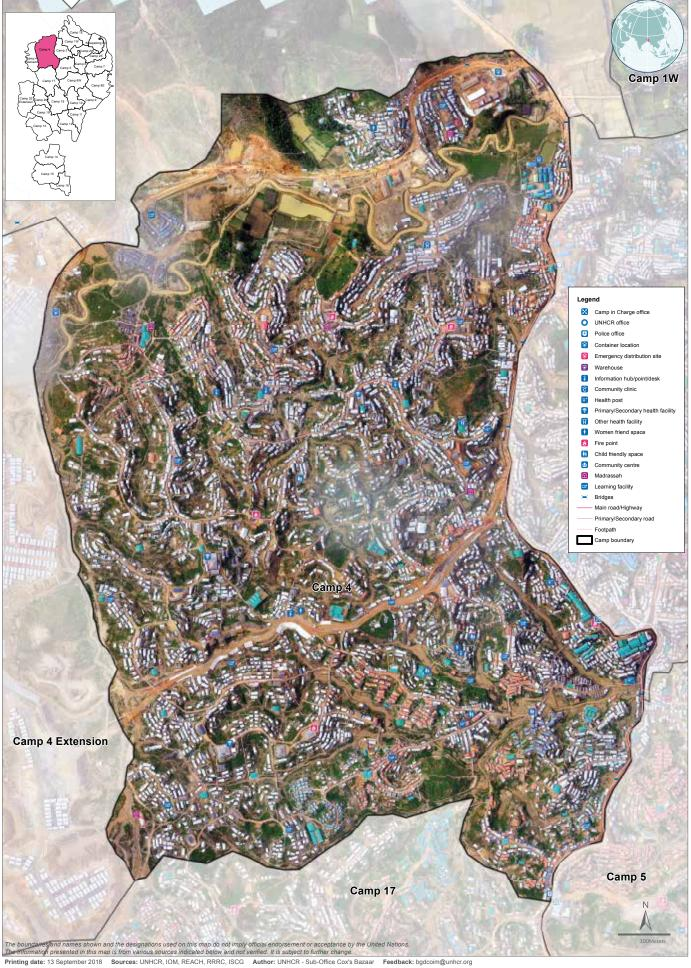
Data as of Aug 2018 unless specified

Next update: October 2018 Sources: UNHCR, ISCG/4Ws, RRRC/UNHCR/Family Counting, REACH, WFP, ACTED Feedback: bgdcoim@unhcr.org



## BANGLADESH REFUGEE EMERGENCY Monthly camp profile: Camp 4

September 2018



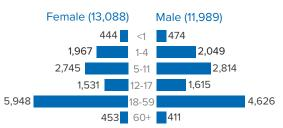
Printing date: 13 September 2018



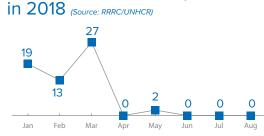
#### Monthly camp profile: Camp 5

September 2018





## Trend of new arrivals (individuals)



#### Refugees (HHs) with specific needs (Source: RRRC/UNHCR)

Families with specific needs			1,953
Single female parent		1,094	
Families with older person at risk	288		
Families with people with serious medical condition	210		
Families with a person with disability	208		
Families with older person at risk with children	166		
Families with separated children	161		
Families with unaccompanied children	70		
Single male parents with infants	61		

#### No. of actors' presence by sector (26) Protection (Source: Protection Sector, UNHCR/DRC) (Source: Sector/Sub-sector 4Ws, DRC)

-		
M	Site Management	RRRC, DRC (SMS)
	Protection	TAI, DRC
*İ	GBV	TAI, BRAC, HELP
1	Child Protection	TDH, BRAC, MUKTI, FRIENDSHIP
1	Shelter/NFI	DRC, BDRCS, AFAD, DIYANET, BDRC, OBAT, HELPERS, AL MANAHEL, MWL
-	WASH	NGOF, BRAC, ACF, DPHE, IOM, MoDMR, MSF-H, OXFAM, SCI, SPACE, MUKTI, WATERAID
	Nutrition	ACF, CWW, SARPV
	Health	FH/MTI, GK, HELP, MSF, RTMI, MoWCA, DGHS
$\square$	Education	CODEC, MUKTI, SCI, AM, BRAC
	Food Security	WFP, MUKTI, SCI
Q	Assessment	HELVETAS/REACH, NPM/IOM

#### **Camp in Charge** RRRC Abu Saleh Md. Obaidullah obaidollah@gmail.com; camp5rrrc@qmail.com 7 +880 17 3129 1855/18 4746 6805 **SMS** Agency DRC Isabella Kalogiannis isabella.kalogiannis@drc.ngo 6 +880 18 6823 7420 Camp area 615,297 sq.m

Total households	6,02
Total individuals	25,07
Population density	12 sq.n
Children (≤17)	13,63
Elephant watch towers	(
Fire points	(
Information points	
Distribution centers	(
Police stations	(
Refugees (individuals) relocated from the camp	2,32



## Site Management (SM) (Source: UNHCR/DRC)

Camp coordination meeting	Monthly
Emergency response coordination meeting	Ad-hoc
Presence of service monitoring agency	Yes
Feedback / complaint mechanism functioning	Yes
Safety Unit Volunteer (SUVs) functioning	Yes
No. of camp actors reached by CCCM trainings	TBC
No. of community committees	5

No. of child friendly spaces	27
No. of multipurpose centres	1
No. of community centers	ТВС
No. of women friendly spaces	1
No. of unaccompanied and separated children reunified with primary caregiver	TBC
No. of individuals benefitting from life skills	185
and resilience programme	
No. of individuals at risk of GBV receiving	53
PSS services	
No. of individuals participating in GBV	14,141
prevention programs	
No. of individuals benefitting from legal assistance/	TBC
counselling	
Presence of camp protection focal point	Yes

Note: TBC (To Be Confirmed)



#### Monthly camp profile: Camp 5

September 2018

4

1.240

# Shelter/Site Infrastructure/NFI

(Source:	Shelter	Sector,	UNHCR

No. of HHs received upgraded shelter kits	5,472
No. of HHs received tie-down kits	1,687
No. of HHs received LPG and cylinder	2,007
No. of HHs received solar lamp	4,736
No. of street lights	50
Bridge construction (Bamboo/Culvert) (m.)	70
Retaining wall construction (sq.m)	TBC
Road construction (Footpath/Pathway) (m.)	3,475
Drainage construction (m.)	532
Stair construction (m.)	228

## WASH (Source: REACH)

No. of water points	811
No. of functional water points	621
No. of latrines	1,902
No. of functional latrines	1,542

#### Nutrition (Source: Nutrition Sector)

<u> </u>		
	No. of nutritional facilities	1
	No. of children screened and referred	TBC
	No. of children treated with severe acute malnutrition	TBC

#### Health (Source: Health Sector, UNHCR, Protection Sector) No. of health facilities No. of children benefitted from psycho-social activities

No. of outpatients for medical consultations from the existing total health facility	39,165
No. of Community Health Workers (CHWs)	40

## Education (Source: Education Sector, DRC)

No. of learning facilities established	47
% of children aged 3-5 enrolled in learning spaces	14
% of children aged 6-14 enrolled in learning spaces	42
% of children aged 15-17 enrolled in learning spaces	0
No. of teachers' received foundational teaching and content	TBC

Food Security (Source: WFP, July 2018)

6,354 No. of HHs received general food distribution/e-vounchers

## Site management service monitoring

Secto	r	Indicator	Sector standard	Achievement
Î	Site Management	Presence of camp manager/administrator	Yes/No	Yes
	Protection	% of persons benefitted from community based protection	100%	91%
	Shelter	Usable area per person (sq.m)	20	12
-	WASH	No. of persons per water point	250	31
		No. of persons per latrine	20	13
*	Health	No. of persons per health facility	6,000	6,269
	Education	% of children access to teaching & learning centre	100%	56%
	Food Security	% of HHs received general food distribution/e-vouchers	100%	105%

Less than 50%/minimum standard \_\_\_\_\_ 50-80%/minimum standard

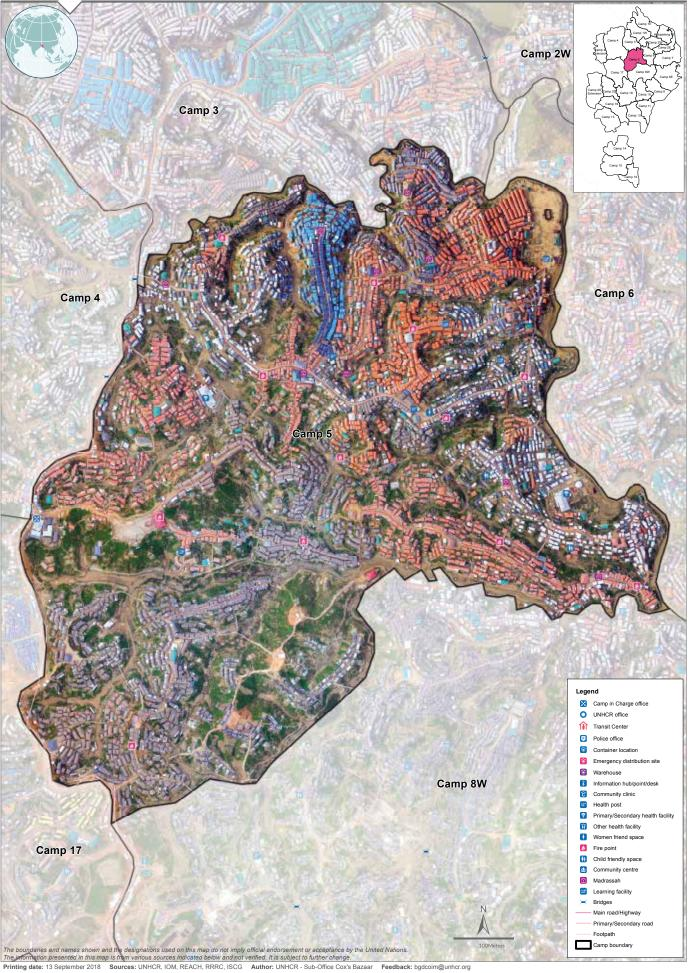
>80%/minimum standard reached

Note: TBC (To Be Confirmed)



Monthly camp profile: Camp 5

September 2018

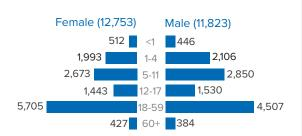




## Monthly camp profile: Camp 6

September 2018





## Trend of new arrivals (individuals)



## Refugees (HHs) with specific

needs (Source: RRRC/UNHCR)

Families with specific needs		1,809
Single female parent	815	
Families with people with serious medical condition	316	
Families with older person at risk	241	
Families with a person with disability	219	
Families with separated children	166	
Families with older person at risk with children	125	
Families with unaccompanied children	44	
Single male parents with infants	39	

# or (37)

No. of actors' presence by sector (Source: Sector/Sub-sector 4Ws, DRC)				
Site Management	RRRC, DRC (SMS)			
Protection	DRC, MoWCA			
<b>₩</b> GBV	BRAC, BNWLA			
Child Protection	DRC			
Shelter/NFI	DRC, BDRCS, ACF, BRAC, GUSS, MHI, BDRC			
🔫 WASH	BRAC, ACF, FRIENDSHIP, NGOF, PLAN, GRC, GUSS,			
	ACF, BRAC, CWW/MEDAIR, SARPV			
Health	GK, FH/MTI, RTMI, MoWCA			
Education	CODEC, MUKTI, PLAN			
Sood Security	MUKTI, WFP			
Assessment	HELVETAS/REACH, NPM/IOM			
Next we deter Oate have 2010				

Camp in Charge	RRRC
Md. Atiqul Islam	
atiqpostcueb@gmail.com	
+880 17 3101 1964	
SMS Agency	DRC
Md. Shabbir Mortuja	
shabbir.mortuja@drc.ngo	
+880 17 7750 0746	
Camp area 362,0	)13 sq.m
Total households	5,723
Total individuals	24,576
Population density	1 sq.m
Children (≤17)	13,553
Elephant watch towers	0
Fire points	152
Information points	1
Distribution centers	0
Police stations	0
Refugees (individuals) relocated from the camp	620



## Site Management (SM) (Source: UNHCR/DRC)

Camp coordination meeting	<b>Bi-weekly</b>
Emergency response coordination meeting	<b>Bi-weekly</b>
Presence of service monitoring agency	Yes
Feedback / complaint mechanism functioning	Yes
Safety Unit Volunteer (SUVs) functioning	Yes
No. of camp actors reached by CCCM trainings	TBC
No. of community committees	5

## Protection (Source: Protection Sector, UNHCR/DRC)

No. of child friendly spaces	2
No. of multipurpose centres	TBC
No. of community centers	TBC
No. of women friendly spaces	1
No. of unaccompanied and separated children	твс
reunified with primary caregiver	
No. of individuals benefitting from life skills	TBC
and resilience programme	
No. of individuals at risk of GBV receiving	TBC
PSS services	
No. of individuals participating in GBV	50
prevention programs	
No. of individuals benefitting from legal assistance/	TBC
counselling	
Presence of camp protection focal point	Yes

Note: TBC (To Be Confirmed)



#### Monthly camp profile: Camp 6

September 2018

## Shelter/Site Infrastructure/NFI

(Source:	Shelter	Sector,	UNHCR,

No. of HHs received upgraded shelter kits	4,860
No. of HHs received tie-down kits	3,824
No. of HHs received LPG and cylinder	TBC
No. of HHs received solar lamp	4,988
No. of street lights	26
Bridge construction (Bamboo/Culvert) (m.)	36
Retaining wall construction (sq.m)	434
Road construction (Footpath/Pathway) (m.)	TBC
Drainage construction (m.)	860
Stair construction (m.)	1,093

## WASH (Source: REACH)

	No. of water points	434
	No. of functional water points	361
	No. of latrines	1,061
	No. of functional latrines	768
_		

#### ··· Nutrition (Source: Nutrition Sector)

No. of nutritional facilities	3
No. of children screened and referred	1,023
No. of children treated with severe acute malnutrition	5,256

## Health (Source: Health Sector, UNHCR, Protection Sector)

8		
	No. of health facilities	4
	No. of children benefitted from psycho-social activities	TBC
•	No. of outpatients for medical consultations from the existing total health facility	10,973
	No. of Community Health Workers (CHWs)	34
	Education (Source: Education Sector, DRC)	
	No. of learning facilities established	16
	% of children aged 3-5 enrolled in learning spaces	2
	% of children aged 6-14 enrolled in learning spaces	9
	% of children aged 15-17 enrolled in learning spaces	0
	No. of teachers' received foundational teaching and content	TBC

Food Security (Source: WFP, July 2018)

5,927 No. of HHs received general food distribution/e-vounchers

## Site management service monitoring

Secto	r	Indicator	Sector standard	Achievement
	Site Management	Presence of camp manager/administrator	Yes/No	Yes
	Protection	% of persons benefitted from community based protection	100%	6%
	Shelter	Usable area per person (sq.m)	20	1
	WASH	No. of persons per water point	250	57
		No. of persons per latrine	20	23
*	Health	No. of persons per health facility	6,000	6,144
	Education	% of children access to teaching & learning centre	100%	12%
	Food Security	% of HHs received general food distribution/e-vouchers	100%	104%

Less than 50%/minimum standard \_\_\_\_\_ 50-80%/minimum standard

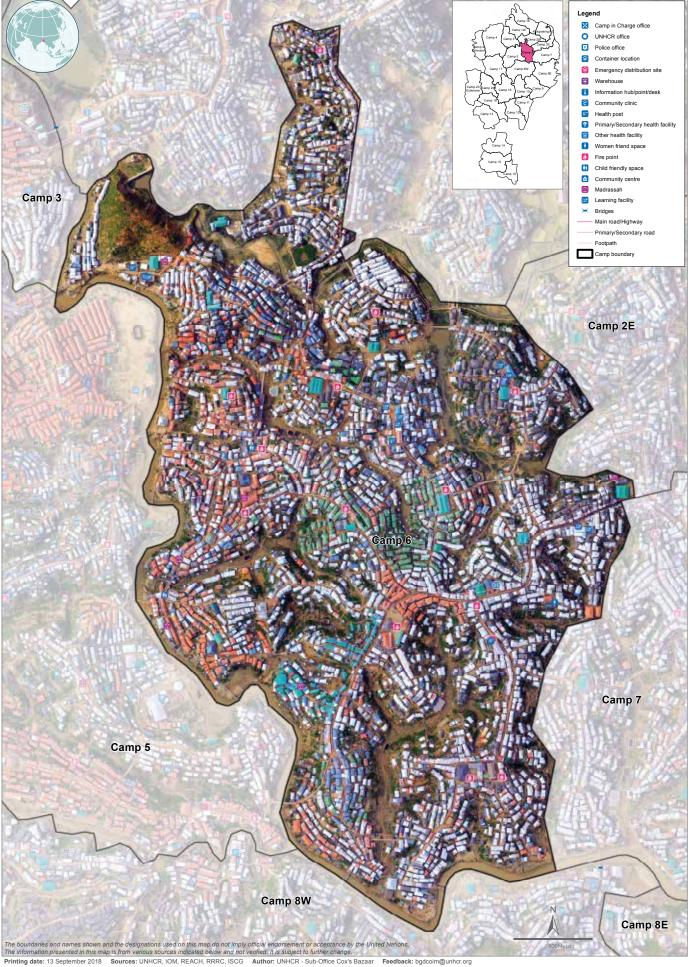
>80%/minimum standard reached

Note: TBC (To Be Confirmed)



Monthly camp profile: Camp 6

September 2018





#### Monthly camp profile: Camp 7

September 2018





## Trend of new arrivals (individuals)



## Refugees (HHs) with specific

needs (Source: RRRC/UNHCR)

Families with specific needs		2,754
Single female parent	1,261	
Families with people with serious medical condition	454	
Families with older person at risk	361	
Families with a person with disability	353	
Families with older person at risk with children	244	
Families with separated children	220	
Single male parents with infants	106	
Families with unaccompanied children	29	

## No. of actors' presence by sector (23)

(Source: Sector/Sub-sector 4Ws, DRC)

Î	Site Management	RRRC, DRC (SMS)
<b>\</b>	Protection	DRC
*	GBV	MUKTI, PULSE, BNWLA
\$	Child Protection	DRC, CODEC, FRIENDSHIP
	Shelter/NFI	DRC, ADRA, BDRCS, ACF
-	WASH	BRAC, ACF, DPHE, FRIENDSHIP, NGOF, TDH, WVI
Q	Nutrition	ACF, BRAC, SHED
*	Health	CZM, FRIENDSHIP, IOM, SALT, MSF, CIMCH
	Education	CODEC, MUKTI, PLAN, FRIENDSHIP
٩	Food Security	MUKTI
Ø	Assessment	HELVETAS/REACH, NPM/IOM

Camp in Charge RRRC					
Md. Rezaul Karim	Md. Rezaul Karim				
🖄 camp2rrrc@gmail.com					
+880 18 1935 9953					
SMS Agency	DRC				
Md. Ashraf Uddin Arif					
ashrafuddin.arif@drc.ngo					
+880 18 7473 9262					
Camp area 714,08	85 sq.m				
Total households	9,120				
Total individuals	38,359				
Population density	5 sq.m				
Children (≤17)	21,015				
Elephant watch towers	0				
Fire points	60				
Information points	0				
Distribution centers	2				
Police stations	0				
Refugees (individuals) relocated from the camp	3,662				



## Site Management (SM) (Source: UNHCR/DRC)

Camp coordination meeting	<b>Bi-weekly</b>
Emergency response coordination meeting	Ad-hoc
Presence of service monitoring agency	Yes
Feedback / complaint mechanism functioning	Yes
Safety Unit Volunteer (SUVs) functioning	Yes
No. of camp actors reached by CCCM trainings	TBC
No. of community committees	5

## Protection (Source: Protection Sector, UNHCR)

No. of child friendly spaces	твс
No. of multipurpose centres	TBC
No. of community center s	твс
No. of women friendly spaces	1
No. of unaccompanied and separated children	66
reunified with primary caregiver	
No. of individuals benefitting from life skills	390
and resilience programme	
No. of individuals at risk of GBV receiving	1,985
PSS services	
No. of individuals participating in GBV	60
prevention programs	
No. of individuals benefitting from legal assistance/	TBC
counselling	
Presence of camp protection focal point	Yes

Note: TBC (To Be Confirmed)



#### Monthly camp profile: Camp 7

September 2018

## Shelter/Site Infrastructure/NFI

(Source:	Shelter	Sector,	UNHCR

No. of HHs received upgraded shelter kits	9,991	
No. of HHs received tie-down kits	9,103	
No. of HHs received LPG and cylinder	TBC	
No. of HHs received solar lamp	5,348	
No. of street lights	134	
Bridge construction (Bamboo/Culvert) (m.)	519	
Retaining wall construction (sq.m)	1,745	
Road construction (Footpath/Pathway) (m.)	5,406	
Drainage construction (m.)	1,650	
Stair construction (m.)	2,417	

## WASH (Source: REACH)

No. of water points	983
No. of functional water points	735
No. of latrines	1,713
No. of functional latrines	1,391

#### Nutrition (Source: Nutrition Sector)

No. of nutritional facilities	TBC
No. of children screened and referred	923
No. of children treated with severe acute malnutrition	11

# Health (Source: Health Sector, UNHCR, Protection Sector)

	No. of health facilities	12
	No. of children benefitted from psycho-social activities	3,972
	No. of outpatients for medical consultations from the existing total health facility	158,074
	No. of Community Health Workers (CHWs)	19
	Education (Source: Education Sector)	
	No. of learning facilities established	36
•	% of children aged 3-5 enrolled in learning spaces	7
•	% of children aged 6-14 enrolled in learning spaces	34
	% of children aged 15-17 enrolled in learning spaces	1

No. of teachers' received foundational 33 teaching and content

## Food Security (Source: WFP, July 2018)

9,579 No. of HHs received general food distribution/e-vounchers

## Site management service monitoring

Secto	r	Indicator	Sector standard	Achievement
<b>i</b>	Site Management	Presence of camp manager/administrator	Yes/No	Yes
	Protection	% of persons benefitted from community based protection	100%	0%
	Shelter	Usable area per person (sq.m)	20	5
-	WASH	No. of persons per water point	250	39
		No. of persons per latrine	20	22
*	Health	No. of persons per health facility	6,000	3,197
	Education	% of children access to teaching & learning centre	100%	41%
	Food Security	% of HHs received general food distribution/e-vouchers	100%	105%

Less than 50%/minimum standard \_\_\_\_\_ 50-80%/minimum standard

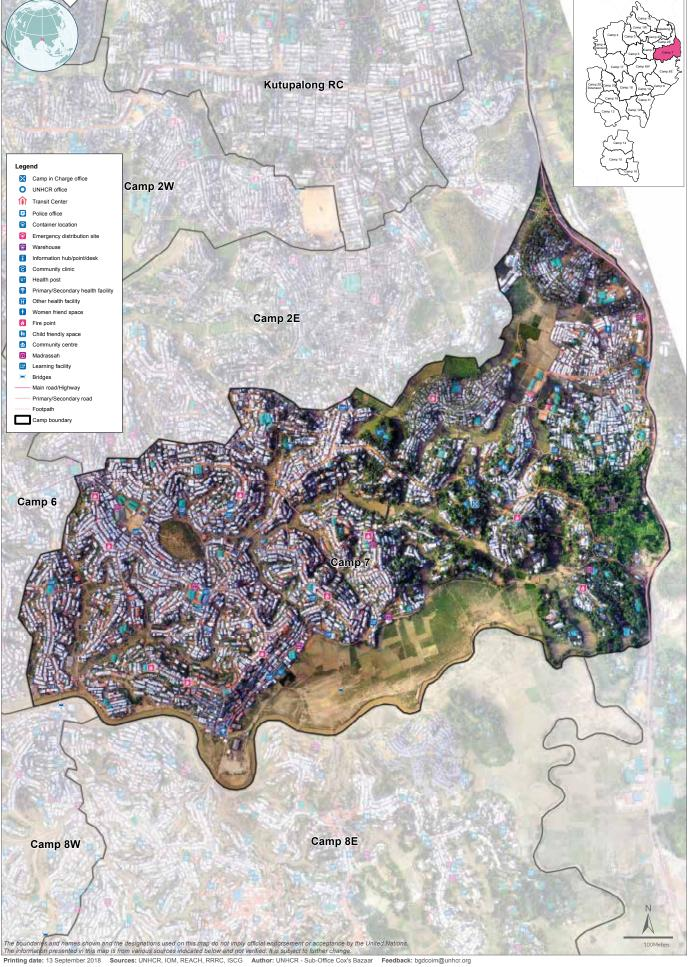
>80%/minimum standard reached

Note: TBC (To Be Confirmed)



Monthly camp profile: Camp 7

September 2018

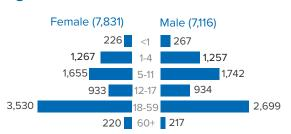




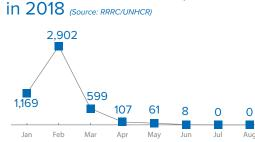
#### Monthly camp profile: Camp 17

September 2018





## Trend of new arrivals (individuals)



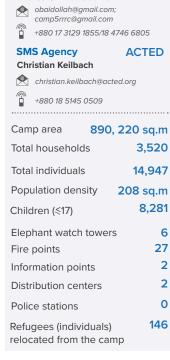
# Refugees (HHs) with specific needs (Source: RRC/UNHCR)

Families with specific needs			1,101
Single female parent		637	
Families with older person at risk	138		
Families with a person with disability	128		
Families with people with serious medical condition	108		
Families with separated children	101		
Families with older person at risk with children	74		
Single male parents with infants	36		
Families with unaccompanied children	19		

# No. of actors' presence by sector (25)

Site Mana	gement RRR	RC, ACTED (SMS)
Protection	RI, H	-1
🗰 GBV	RI	
Child Prot	ection RI, F	PLAN, SCI, TDH, AMURT/SKUS, BRAC
Shelter/N	=I BRA	AC, BDRCS, BDRC
WASH		DF, BDRCS, BRAC, DSK, IOM, CARITAS, ENDSHIP, MSF-F, MSF-H, OBAT, SCI
. Nutrition	SCI,	ACF, CWW, SARPV, SHED
🟶 Health	FRI	ENDSHIP, HI, RI, RTMI, SCI
Education	BRA	AC, SCI/DAM
Sood Sect	urity SCI	
Penvironme	ent IUC	Ν
Assessme	ent HEL	VETAS/REACH, NPM/IOM

#### Camp in Charge Abu Saleh Md. Obaidullah



RRRC



## Site Management (SM) (Source: UNHCR/ACTED)

Camp coordination meeting	<b>Bi-weekly</b>
Emergency response coordination meeting	<b>Bi-weekly</b>
Presence of service monitoring agency	Yes
Feedback / complaint mechanism functioning	Yes
Safety Unit Volunteer (SUVs) functioning	Yes
No. of camp actors reached by CCCM trainings	TBC
No. of community committees	5

## Protection (Source: Protection Sector, UNHCR/ACTED)

No. of child friendly spaces	19
No. of multipurpose centres	TBC
No. of community centers	4
No. of women friendly spaces	10
No. of unaccompanied and separated children reunified with primary caregiver	TBC
No. of individuals benefitting from life skills	1,382
and resilience programme	
No. of individuals at risk of GBV receiving	1,176
PSS services	
No. of individuals participating in GBV	149
prevention programs	
No. of individuals benefitting from legal assistance/	TBC
counselling	
Presence of camp protection focal point	Yes

Note: TBC (To Be Confirmed)



#### Monthly camp profile: Camp 17

September 2018

# Shelter/Site Infrastructure/NFI

(Source: Shelter Sector, UNHCR)	
No. of HHs received upgraded shelter kits	2,841
No. of HHs received tie-down kits	1,968
No. of HHs received LPG and cylinder	1,259
No. of HHs received solar lamp	8,564
No. of street lights	230
Bridge construction (Bamboo/Culvert) (m.)	196
Retaining wall construction (sq.m)	6,620
Road construction (Footpath/Pathway) (m.)	2,369
Drainage construction (m.)	999
Stair construction (m.)	4,453

## WASH (Source: REACH)

No. of water points	555
No. of functional water points	458
No. of latrines	1,191
No. of functional latrines	1,074

## Nutrition (Source: Nutrition Sector, ACTED)

No. of nutritional facilities	3
No. of children screened and referred	TBC
No. of children treated with severe acute malnutrition	43

## Health (Source: Health Sector, UNHCR, Protection Sector)

8	TCartin (source: Health Sector, ONHCR, Protection Sector)	
	No. of health facilities	4
	No. of children benefitted from psycho-social activities	166
•	No. of outpatients for medical consultations from the existing total health facility	32,525
	No. of Community Health Workers (CHWs)	55
	Education (Source: Education Sector)	
	No. of learning facilities established	23
	% of children aged 3-5 enrolled in learning spaces	11
	% of children aged 6-14 enrolled in learning spaces	22
	% of children aged 15-17 enrolled in learning spaces	0
	No. of teachers' received foundational	34

Food Security (Source: WFP, July 2018)

teaching and content

3,526 No. of HHs received general food distribution/e-vounchers

## Site management service monitoring

Secto	r	Indicator	Sector standard	Achievement
Î	Site Management	Presence of camp manager/administrator	Yes/No	Yes
	Protection	% of persons benefitted from community based protection	100%	99%
	Shelter	Usable area per person (sq.m)	20	208
-	WASH	No. of persons per water point	250	26
		No. of persons per latrine	20	12
	Health	No. of persons per health facility	6,000	3,609
	Education	% of children access to teaching & learning centre	100%	34%
	Food Security	% of HHs received general food distribution/e-vouchers	100%	100%

Less than 50%/minimum standard \_\_\_\_\_ 50-80%/minimum standard

>80%/minimum standard reached

Note: TBC (To Be Confirmed)

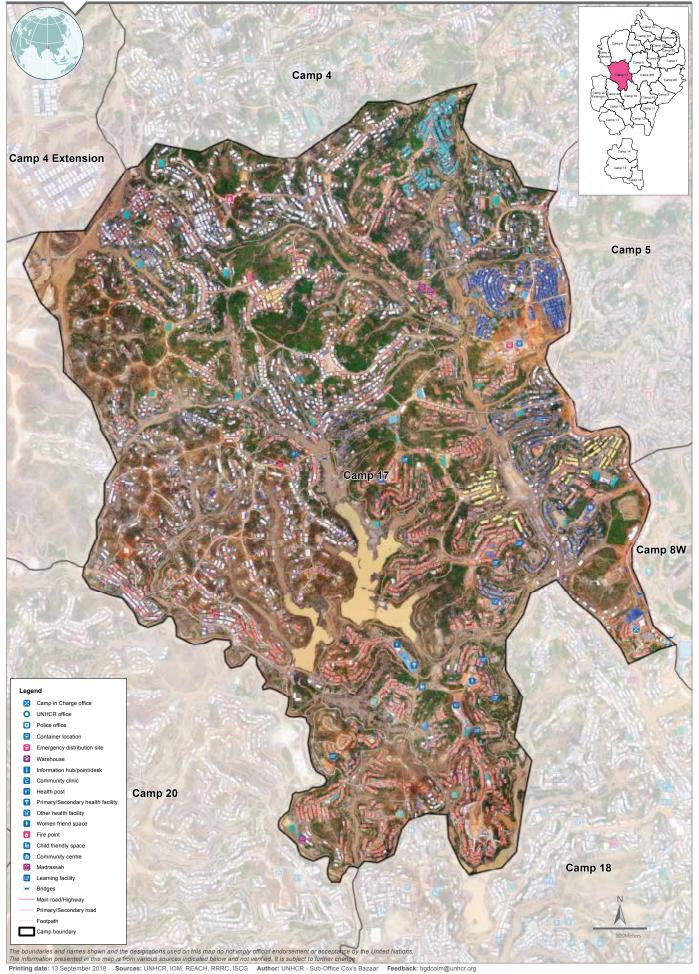
Data as of Aug 2018 unless specified

Next update: October 2018 Sources: UNHCR, ISCG/4Ws, RRRC/UNHCR/Family Counting, REACH, WFP, ACTED Feedback: bgdcoim@unhcr.org



Monthly camp profile: Camp 17

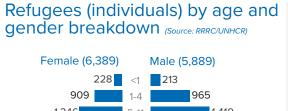
September 2018

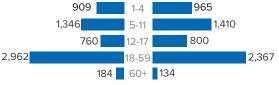




#### Monthly camp profile: Camp 21

September 2018





## Trend of new arrivals (individuals)




#### Refugees (HHs) with specific needs (Source: RRRC/UNHCR)

Families with specific needs		901
Single female parent		515
Families with a person with disability	110	
Families with people with serious medical condition	108	
Families with older person at risk	96	
Families with separated children	66	
Single male parents with infants	35	
Families with older person at risk with children	32	
Families with unaccompanied children	23	

#### No. of actors' presence by sector (17) (Source: Sector/Sub-sector 4Ws, ADRA)

î	Site Management	RRRC, ADRA (SMS)
	Protection	BNWLA, SI, BRAC
*	GBV	BNWLA, BRAC
\$	Child Protection	SCI
	Shelter/NFI	ADRA, BDRCS, DCA
-	WASH	BRAC, SI, QC
٢	Nutrition	ACF, SCI, BRAC
	Health	ACF, SCI, IRC, DGHS, QC, MOONLIGHT
	Education	CODEC, SCI/DAM
<u>مە</u>	Food Security	SCI
.13	Environment	IUCN
Ø	Assessment	HELVETAS/REACH, NPM/IOM, ADRA

Camp in Charge	RRRC
Md. M. Rahman Bhuiyan	
mahbub20th@gmail.com	
+880 17 1262 3494	
SMS Agency	ADRA
Anwar Hossain	
anwar@adra.org.bd	
+880 18 6015 4030	
Camp area 344,4	56 sq.m
Total households	3,010
Total individuals	12,278
Population density	22 sq.m
Children (≲17)	6,631
Elephant watch towers	4
Fire points	60
Information points	2
Distribution centers	3
Police stations	0
Refugees (individuals) relocated from the camp	<b>1,136</b>



## Site Management (SM) (Source: UNHCR/ADRA)

Camp coordination meeting	<b>Bi-weekly</b>
Emergency response coordination meeting	<b>Bi-weekly</b>
Presence of service monitoring agency	Yes
Feedback / complaint mechanism functioning	Yes
Safety Unit Volunteer (SUVs) functioning	Yes
No. of camp actors reached by CCCM trainings	0
No. of community committees	3

## Protection (Source: Protection Sector, UNHCR/ADRA)

No. of child friendly spaces	9
No. of multipurpose centres	1
No. of community centers	1
No. of women friendly spaces	5
No. of unaccompanied and separated children reunified with primary caregiver	TBC
No. of individuals benefitting from life skills and resilience programme	TBC
No. of individuals at risk of GBV receiving PSS services	TBC
No. of individuals participating in GBV prevention programs	TBC
No. of individuals benefitting from legal assistance/ counselling	TBC
Presence of camp protection focal point	Yes

Note: TBC (To Be Confirmed)



#### Monthly camp profile: Camp 21

September 2018

## Shelter/Site Infrastructure/NFI

(Source:	Shelter	Sector,	UNHCR,

No. of HHs received upgraded shelter kits	2,851
No. of HHs received tie-down kits	2,909
No. of HHs received LPG and cylinder	2,400
No. of HHs received solar lamp	3,747
No. of street lights	143
Bridge construction (Bamboo/Culvert) (m.)	120
Retaining wall construction (sq.m)	1,573
Road construction (Footpath/Pathway) (m.)	TBC
Drainage construction (m.)	986
Stair construction (m.)	2,160

## WASH (Source: REACH)

No. of water points	242
No. of functional water points	197
No. of latrines	508
No. of functional latrines	442

#### Nutrition (Source: Nutrition Sector, ADRA)

No. of nutritional facilities	2
No. of children screened and referred	TBC
No. of children treated with severe acute malnutrition	TBC

## Health (Source: Health Sector, UNHCR, Protection Sector)

8		
	No. of health facilities	4
	No. of children benefitted from psycho-social activities	TBC
•	No. of outpatients for medical consultations from the existing total health facility	28,217
	No. of Community Health Workers (CHWs)	25
	Education (Source: Education Sector, ADRA)	
	No. of learning facilities established	12
•	% of children aged 3-5 enrolled in learning spaces	5
•	% of children aged 6-14 enrolled in learning spaces	25
	% of children aged 15-17 enrolled in learning spaces	1
	No. of teachers' received foundational	27

Food Security (Source: ICRC/ADRA)

teaching and content

3,105 No. of HHs received general food distribution/e-vounchers

## Site management service monitoring

Secto	r	Indicator	Sector standard	Achievement
Î	Site Management	Presence of camp manager/administrator	Yes/No	Yes
	Protection	% of persons benefitted from community based protection	100%	97%
	Shelter	Usable area per person (sq.m)	20	22
-	WASH	No. of persons per water point	250	51
		No. of persons per latrine	20	24
*	Health	No. of persons per health facility	6,000	3,070
	Education	% of children access to teaching & learning centre	100%	34%
	Food Security	% of HHs received general food distribution/e-vouchers	100%	103%

Less than 50%/minimum standard 🛑 50-80%/minimum standard 👔

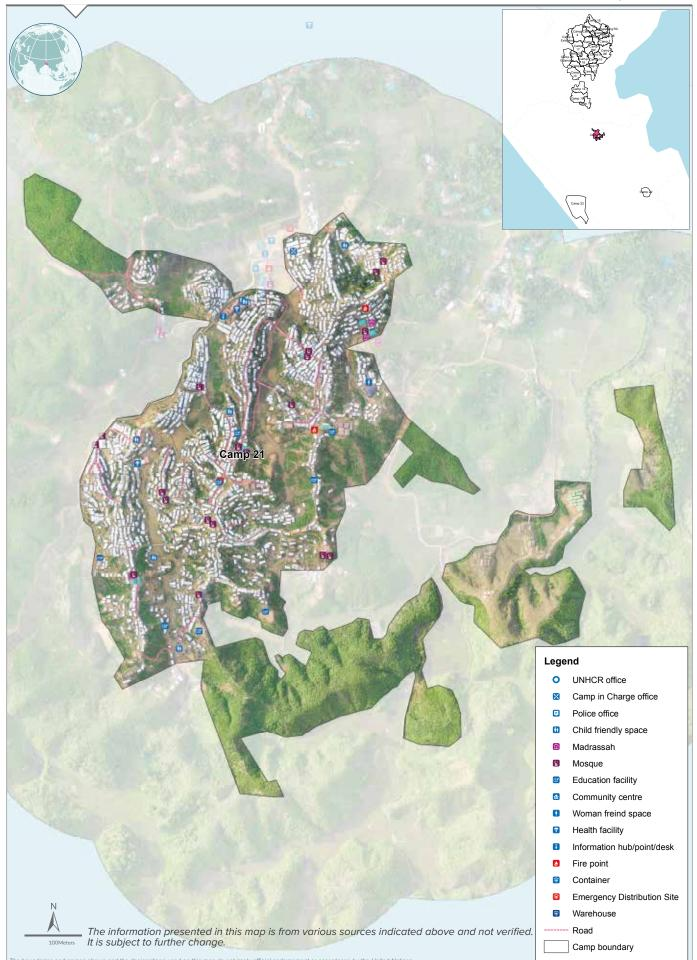
>80%/minimum standard reached

Note: TBC (To Be Confirmed)



#### Monthly camp profile: Camp 21

September 2018

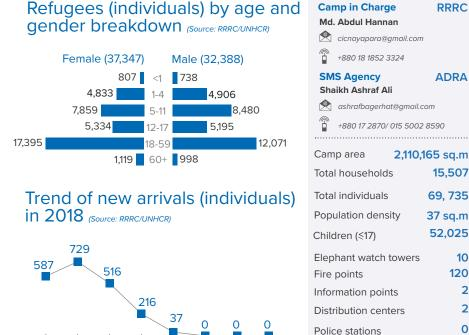


The boundaries and names shown and the designations used on this map do not imply official endorsement or acceptance by the United Nations.
Printing date: 05 August 2018 Sources: UNHCR, IOM, REACH, RRRC, ISCG Author: UNHCR - Sub-Office Cox's Bazaar Feedback: bgdcoim@unhcr.org



#### Monthly camp profile: Camp 26

September 2018



## RRRC Nayapara RC & Extension Camp 25 Camp 24 Camp 26 Camp 10 120 2 2 N 0 Registered Camp 1,519 1 km Camp centroid GPS point 21.9501; 92.2539

#### Refugees (HHs) with specific needs (Source: RRRC/UNHCR)

Apr

Mav

Feb

Mar

Families with specific needs		
Families with people with serious medical condition		1,203
Single female parent		1,198
Families with a person with disability	608	
Families with separated children	178	
Families with older person at risk	168	
Families with older person at risk with children	51	
Families with unaccompanied children	41	
Single male parents with infants	35	

#### No. of actors' presence by sector (23) Protection (Source: Protection Sector, UNHCR/ADRA) (Source: Sector/Sub-sector 4Ws, ADRA)

Site Management	RRRC, ADRA (SMS)
Protection	BNWLA, TAI, SI, RI
💥 GBV	BNWLA, TAI, RI
Child Protection	SCI, RI
Shelter/NFI	ADRA, BDRCS, BDRC, SI
WASH	NGOF, OXFAM, NABOLOK, UNICEF, BGS, SI
	ACF, SCI
🚼 Health	MoDMR/RRRC, ACF, GK, FH/MTI, RTMI
Education	CODEC, SCI/DAM
Even Security	ACF, WFP
Privironment	IUCN
Assessment	HELVETAS/REACH, NPM/IOM
S Assessment	HELVETAS/REACH, NPM/IOM

## Site Management (SM) (Source: UNHCR/ADRA)

Camp coordination meeting	<b>Bi-weekly</b>
Emergency response coordination meeting	<b>Bi-weekly</b>
Presence of service monitoring agency	Yes
Feedback / complaint mechanism functioning	Yes
Safety Unit Volunteer (SUVs) functioning	Yes
No. of camp actors reached by CCCM trainings	TBC
No. of community committees	2

No. of child friendly spaces	4
No. of multipurpose centres	29
No. of community centers	2
No. of women friendly spaces	3
No. of unaccompanied and separated children reunified with primary caregiver	30
No. of individuals benefitting from life skills	66
and resilience programme	
No. of individuals at risk of GBV receiving	TBC
PSS services	
No. of individuals participating in GBV	11,314
prevention programs	
No. of individuals benefitting from legal assistance/	31
counselling	
Presence of camp protection focal point	Yes

Note: TBC (To Be Confirmed)

Refugees (individuals)

2,837

relocated from the camp



#### Monthly camp profile: Camp 26

September 2018

## Shelter/Site Infrastructure/NFI

(Sour	ce: She	elter Se	ector, U	NHCR

No. of HHs received upgraded shelter kits	12,042
No. of HHs received tie-down kits	9,296
No. of HHs received LPG and cylinder	5,303
No. of HHs received solar lamp	17,256
No. of street lights	154
Bridge construction (Bamboo/Culvert) (m.)	298
Retaining wall construction (sq.m)	165
Road construction (Footpath/Pathway) (m.)	560
Drainage construction (m.)	3,890
Stair construction (m.)	443

## WASH (Source: REACH)

No. of water points	464
No. of functional water points	389
No. of latrines	3,379
No. of functional latrines	2,103

#### Nutrition (Source: Nutrition Sector)

No. of nutritional facilities	3
No. of children screened and referred	TBC
No. of children treated with severe acute malnutrition	TBC

## Health (Source: Health Sector, UNHCR, Protection Sector)

. w		
	No. of health facilities	8
	No. of children benefitted from psycho-social activities	1,531
	No. of outpatients for medical consultations from the existing total health facility	35,674
	No. of Community Health Workers (CHWs)	44
	Education (Source: Education Sector)	
•	No. of learning facilities established	56

% of children aged 3-5 enrolled in learning spaces	4
% of children aged 6-14 enrolled in learning spaces	21
% of children aged 15-17 enrolled in learning spaces	3
No. of teachers' received foundational teaching and content	77

# Food Security (Source: WFP/ADRA)

17,704 No. of HHs received general food distribution/e-vounchers

## Site management service monitoring

Secto	r	Indicator	Sector standard	Achievement
Î	Site Management	Presence of camp manager/administrator	Yes/No	Yes
	Protection	% of persons benefitted from community based protection	100%	53%
	Shelter	Usable area per person (sq.m)	20	37
-	WASH	No. of persons per water point	250	150
		No. of persons per latrine	20	29
*	Health	No. of persons per health facility	6,000	8,717
	Education	% of children access to teaching & learning centre	100%	28%
	Food Security	% of HHs received general food distribution/e-vouchers	100%	114%

Less than 50%/minimum standard \_\_\_\_\_ 50-80%/minimum standard

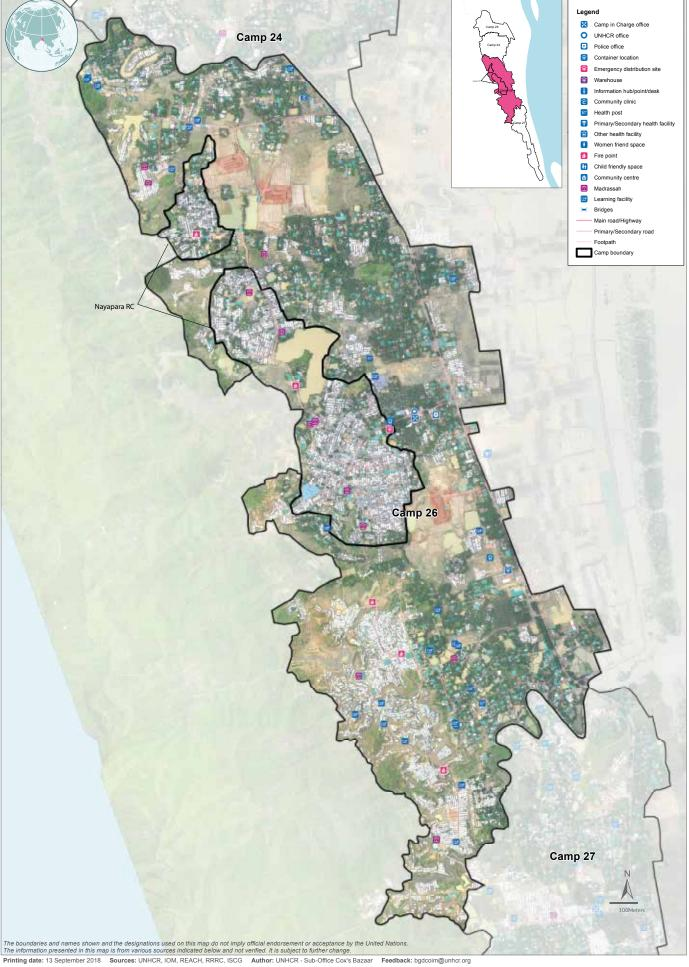
>80%/minimum standard reached

Note: TBC (To Be Confirmed)



Monthly camp profile: Camp 26

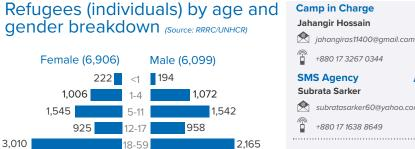
September 2018





#### Monthly camp profile: Camp 27

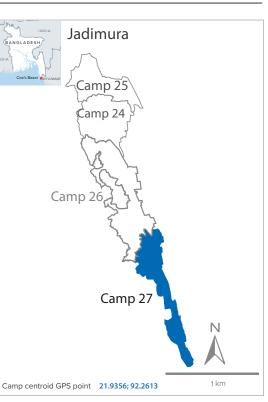
September 2018



198 60+ 168

#### 7 +880 17 3267 0344 **SMS** Agency **ADRA** Subrata Sarker subratasarker60@yahoo.com 1 +880 17 1638 8649 Camp area 1,697,843 sq.m Total households 2,891 Trend of new arrivals (individuals) Total individuals 13,005 Population density 72 sq.m 7,464 Children (≤17) Elephant watch towers 2 Fire points 60 1 Information points 1 Distribution centers 0 Police stations 0 Refugees (individuals) relocated from the camp

RRRC



### Refugees (HHs) with specific needs (Source: RRRC/UNHCR)

67

Apr

10

May

Mar

in 2018 (Source: RRRC/UNHCR)

296

Feb

137

Jan

Families with specific needs			945
Single female parent		680	
Families with a person with disability	93		
Families with older person at risk	76		
Families with people with serious medical condition	49		
Families with separated children	49		
Families with older person at risk with children	33		
Single male parents with infants	21		
Families with unaccompanied children	13		

## No. of actors' presence by sector (21)

(Source: Sector/Sub-sector 4Ws, ADRA)

î	Site Management	RRRC, ADRA (SMS)
	Protection	BNWLA, SI, RI, HI, NGOF
*	GBV	BNWLA, OXFAM
Ŵ	Child Protection	RI, NGOF
	Shelter/NFI	ADRA, BDRC, ACF, SI, BGS, UPPO
-	WASH	SCI, SI, OXFAM, BGS, UNICEF, NGOF
٢	Nutrition	SCI
	Health	SCI, WHO, BRAC
	Education	CODEC, DAM, SCI
2	Food Security	ACF, WFP
N <sup>ee</sup>	Environment	IUCN
Ø	Assessment	HELVETAS/REACH, NPM/IOM, ADRA

## Site Management (SM) (Source: UNHCR/ADRA)

Camp coordination meeting	<b>Bi-weekly</b>
Emergency response coordination meeting	<b>Bi-weekly</b>
Presence of service monitoring agency	Yes
Feedback / complaint mechanism functioning	Yes
Safety Unit Volunteer (SUVs) functioning	Yes
No. of camp actors reached by CCCM trainings	TBC
No. of community committees	1

## Protection (Source: Protection Sector, UNHCR/ADRA)

No. of child friendly spaces	2
No. of multipurpose centres	TBC
No. of community centers	2
No. of women friendly spaces	TBC
No. of unaccompanied and separated children reunified with primary caregiver	TBC
No. of individuals benefitting from life skills and resilience programme	897
No. of individuals at risk of GBV receiving PSS services	216
No. of individuals participating in GBV prevention programs	115
No. of individuals benefitting from legal assistance/ counselling	TBC
Presence of camp protection focal point	Yes

Note: TBC (To Be Confirmed)



#### Monthly camp profile: Camp 27

September 2018

#### Shelter/Site Infrastructure/NFI (Source: Shelter Sector, UNHCR)

No. of HHs received upgraded shelter kits	3,427
No. of HHs received tie-down kits	4,693
No. of HHs received LPG and cylinder	TBC
No. of HHs received solar lamp	7,457
No. of street lights	174
Bridge construction (Bamboo/Culvert) (m.)	19
Retaining wall construction (sq.m)	TBC
Road construction (Footpath/Pathway) (m.)	2,517
Drainage construction (m.)	314
Stair construction (m.)	10

## WASH (Source: REACH)

No. of water points	207
No. of functional water points	169
No. of latrines	721
No. of functional latrines	622

#### Nutrition (Source: Nutrition Sector)

No. of nutritional facilities	TBC
No. of children screened and referred	TBC
No. of children treated with severe acute malnutrition	TBC

## Health (Source: Health Sector, UNHCR, Protection Sector)

O D		
	No. of health facilities	2
	No. of children benefitted from psycho-social activities	TBC
	No. of outpatients for medical consultations from the existing total health facility	19,517
	No. of Community Health Workers (CHWs)	19
	Education (Source: Education Sector, ADRA)	
	No. of learning facilities established	29
•	% of children aged 3-5 enrolled in learning spaces	9
	% of children aged 6-14 enrolled in learning spaces	29
•	% of children aged 15-17 enrolled in learning spaces	0
	No. of teachers' received foundational teaching and content	20

Food Security (Source: WFP/ADRA)

748 No. of HHs received general food distribution/e-vounchers

## Site management service monitoring

Secto	r	Indicator	Sector standard	Achievement
	Site Management	Presence of camp manager/administrator	Yes/No	Yes
	Protection	% of persons benefitted from community based protection	100%	2%
	Shelter	Usable area per person (sq.m)	20	72
	WASH	No. of persons per water point	250	63
		No. of persons per latrine	20	18
*	Health	No. of persons per health facility	6,000	6,503
	Education	% of children access to teaching & learning centre	100%	39%
	Food Security	% of HHs received general food distribution/e-vouchers	100%	26%

Less than 50%/minimum standard 🛑 50-80%/minimum standard 👔

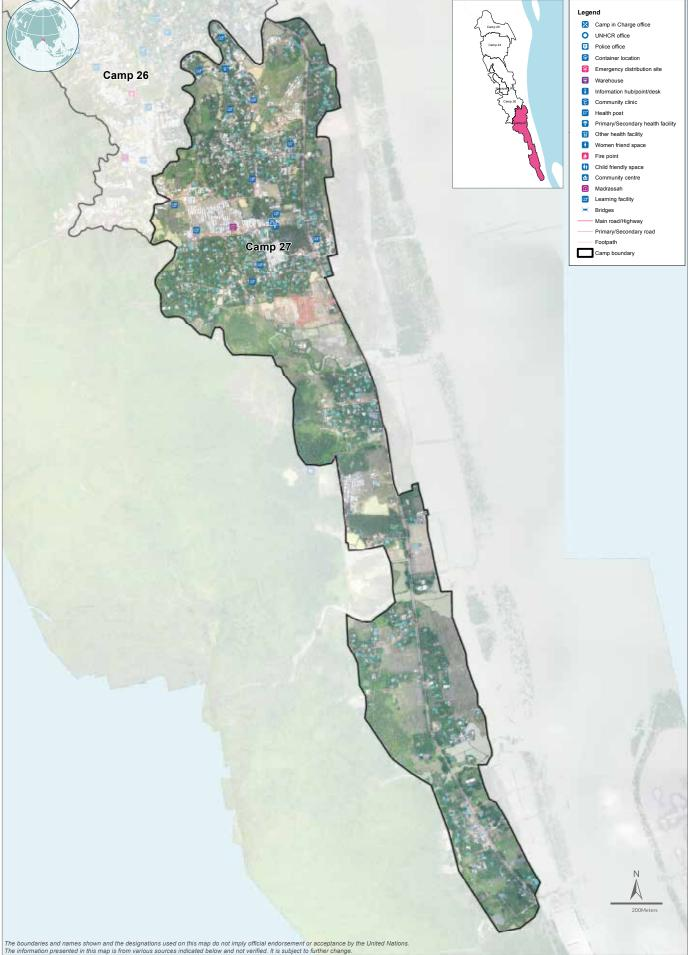
>80%/minimum standard reached

Note: TBC (To Be Confirmed)



Monthly camp profile: Camp 27

September 2018



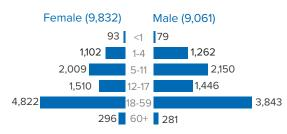
Printing date: 13 September 2018 Sources: UNHCR, IOM, REACH, RRRC, ISCG Author: UNHCR - Sub-Office Cox's Bazaar Feedback: bgdcoim@unhcr.org



#### Monthly camp profile: Kutupalong RC

September 2018





## Trend of new arrivals (individuals)

in 2018 (Source: RRRC/UNHCR)



# Refugees (HHs) with specific needs (Source: RRC/UNHCR)

	Families with specific needs
	Families with people with serious medical condition
	Single female parent
	Families with a person with disability
106	Families with older person at risk
60	Families with separated children
39	Families with older person at risk with children
15	Families with unaccompanied children
10	Single male parents with infants

# No. of actors' presence by sector (14)

(Source:	Sector/Sub-sector	4Ws,	BRAC)

<b>M</b>	Site Management	RRRC, BRAC (SMS)
	Protection	TAI
Ŵ	Child Protection	SCI
*İ	GBV	TAI
	Shelter/NFI	BDRCS, BRAC
=	WASH	NGOF, DPHE
C	Nutrition	ACF
	Health	MoDMR/RRRC, GK, ACF, RTMI
	Education	CODEC
3	Food Security	WFP
Ø	Assessment	HELVETAS/REACH, NPM/IOM

Camp in Charge         Md. Rezaul Karim	RRRC
Camp area 381,3	39 sq.m
Total households	3,784
Total individuals	18,893
Population density	18 sq.m
Children (≤17)	9,651
Elephant watch towers	0
Fire points	15
Information points	0
Distribution centers	1
Police stations	1
Refugees (individuals) relocated from the camp	8

1,600

768 584

351



## Site Management (SM) (Source: UNHCR/BRAC)

Camp coordination meeting	Monthly
Emergency response coordination meeting	Ad-hoc
Presence of service monitoring agency	Yes
Feedback / complaint mechanism functioning	Yes
Safety Unit Volunteer (SUVs) functioning	Yes
No. of camp actors reached by CCCM trainings	TBC
No. of community committees	TBC

## Protection (Source: Protection Sector, UNHCR)

No. of child friendly spaces	1
No. of multipurpose centres	TBC
No. of community centers	TBC
No. of women friendly spaces	2
No. of unaccompanied and separated children	NA
reunified with primary caregiver	
No. of individuals benefitting from life skills	30
and resilience programme	
No. of individuals at risk of GBV receiving	32
PSS services	
No. of individuals participating in GBV	468
prevention programs	
No. of individuals benefitting from legal assistance/	19
counselling	
Presence of camp protection focal point	Yes

Note: TBC (To Be Confirmed)



### Monthly camp profile: Kutupalong RC

September 2018

3

136

38

85,834

# Shelter/Site Infrastructure/NFI

(Source:	Shelter	Sector,	UNHCR,

No. of HHs received upgraded shelter kits	482
No. of HHs received tie-down kits	398
No. of HHs received LPG and cylinder	TBC
No. of HHs received solar lamp	TBC
No. of street lights	152
Bridge construction (Bamboo/Culvert) (m.)	16
Retaining wall construction (sq.m)	171
Road construction (Footpath/Pathway) (m.)	133
Drainage construction (m.)	241
Stair construction (m.)	757

## WASH (Source: REACH)

No. of water points	309
No. of functional water points	248
No. of latrines	847
No. of functional latrines	761

#### Nutrition (Source: Nutrition Sector)

No. of nutritional facilities	2
No. of children screened and referred	TBC
No. of children treated with severe acute malnutrition	TBC

## No. of health facilities No. of children benefitted from psycho-social activities No. of outpatients for medical consultations from the existing total health facility No. of Community Health Workers (CHWs)

Health (Source: Health Sector, UNHCR, Protection Sector)

## Education (Source: Education Sector, BRAC)

	No. of learning facilities established	30
	% of children aged 3-5 enrolled in learning spaces	3
	% of children aged 6-14 enrolled in learning spaces	23
	% of children aged 15-17 enrolled in learning spaces	5
•	No. of teachers' received foundational teaching and content	85

**Food Security** 

TBC No. of HHs received general food distribution/e-vounchers

## Site management service monitoring

Secto	r	Indicator	Sector standard	Achievement
Î	Site Management	Presence of camp manager/administrator	Yes/No	Yes
	Protection	% of persons benefitted from community based protection	100%	100%
	Shelter	Usable area per person (sq.m)	20	18
-	WASH	No. of persons per water point	250	61
-		No. of persons per latrine	20	22
*	Health	No. of persons per health facility	6,000	6,298
	Education	% of children access to teaching & learning centre	100%	31%
	Food Security	% of HHs received general food distribution/e-vouchers	100%	ТВС

Less than 50%/minimum standard \_\_\_\_\_ 50-80%/minimum standard

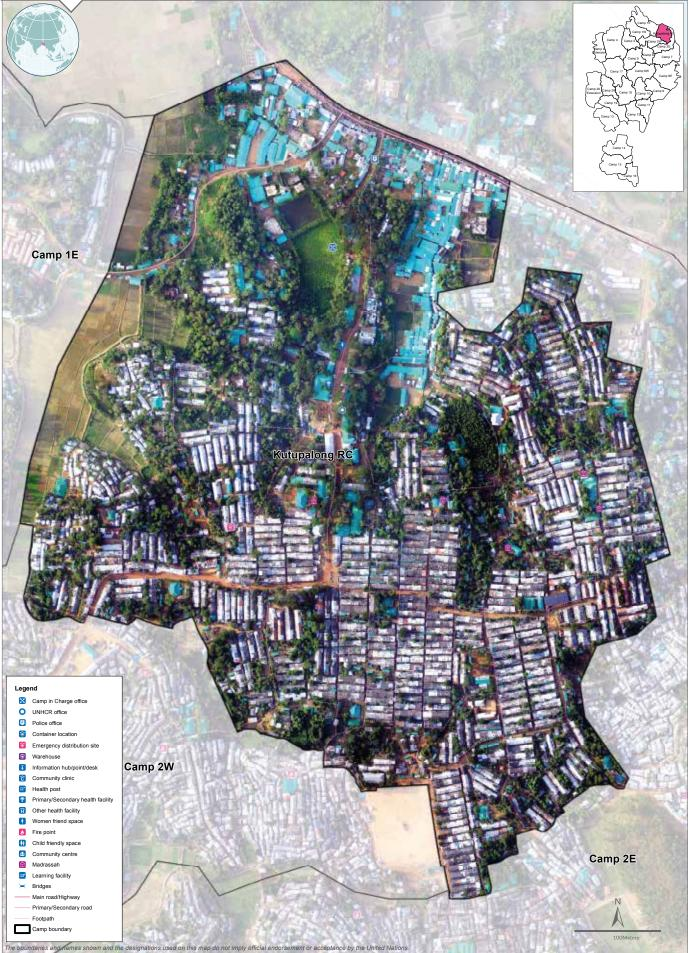
>80%/minimum standard reached

Note: TBC (To Be Confirmed)



## BANGLADESH REFUGEE EMERGENCY Monthly camp profile: Kutupalong RC

September 2018



The boundaries and names shown and the designations used on this map do not imply official endorsement or acceptance by the United Nations. The information description of the designations used on this map do not imply official endorsement or acceptance by the United Nations. The information description of the designation of the description of the desc