Activity Mapping

(as of 31 August 2018)

Key figures





Partner breakdown

International partners

National partners

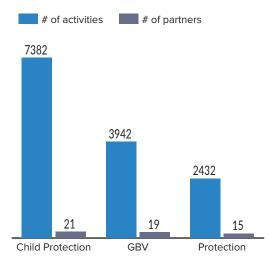
Activity breakdown

11,878

(with secured funding)

655 Completed activities

of activities and partners per sub-sector



Breakdown of beneficiaries

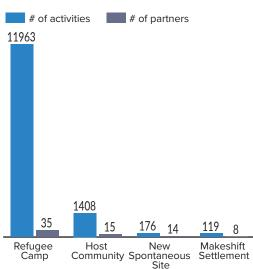
36%

Girls

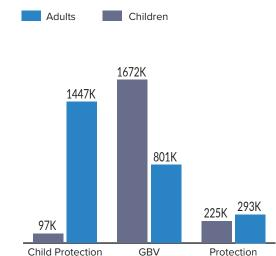
6%

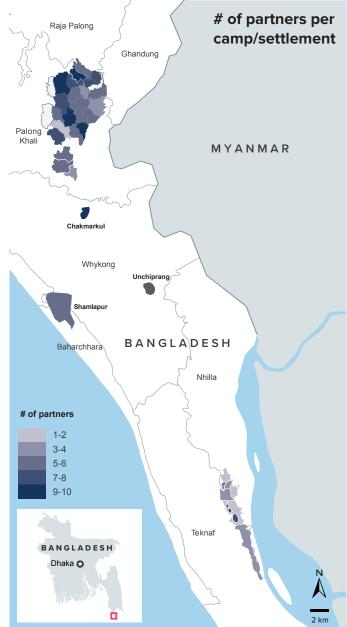
Men

of activities and partners per site



Age of beneficiaries per sub-sector





20%

Boys

38%

Women