SOMALIA

Refugee, asylum-seekers and returnees at 31 January 2018





Destination	Ethiopia	Yemen	Other
Woq. Galbeed	11,631	5,093	291
Bari	4,654	2,363	16
Nugaal	1,062	86	4
Mudug	500	6	0
Togdheer	227	109	36
Awdal	31	160	7
Banadir	17	2,997	87
Sanaag	7	63	0
Sool	1	7	0
Mid. Shabelle	0	13	0
Low. Shabelle	0	7	0
Other	5	111	0
TOTAL	18,135	11,015	441

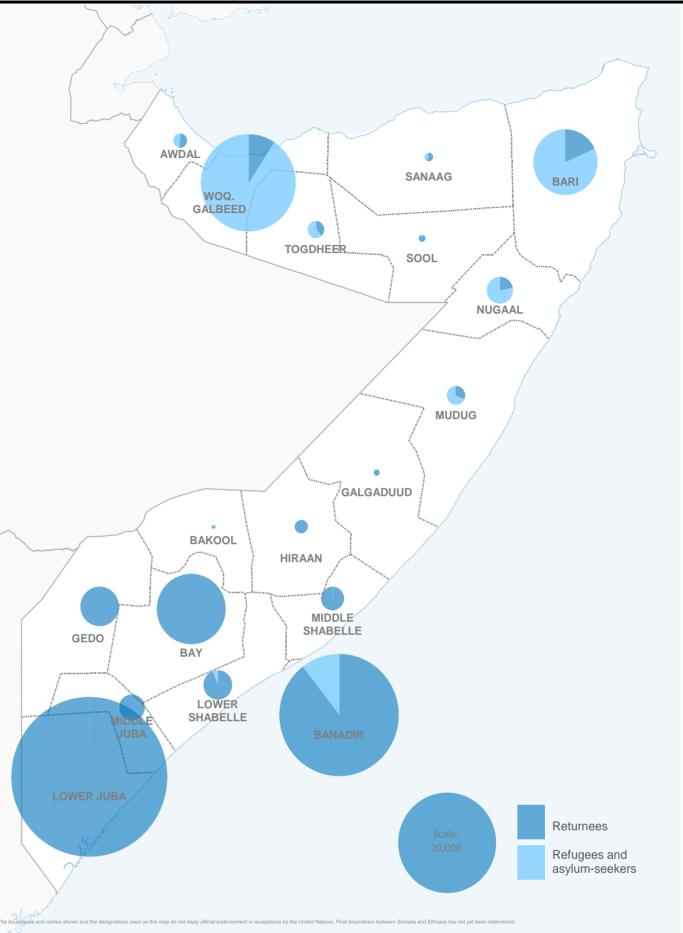


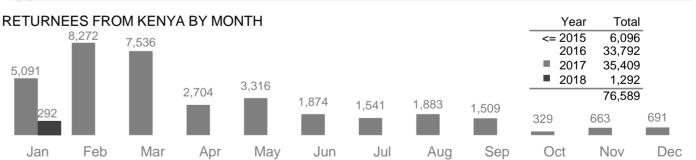
The total return figures include **627** returns from other countries such as Djibouti (600), Eritrea, Ethiopia and Pakistan.

Destination	Kenya	Yemen
Lower Juba	48,981	1,458
Banadir	13,510	12,972
Bay	8,841	1,029
Gedo	2,861	270
Middle Juba	1,436	0
Mid Shabelle	787	342
Lower Shabelle	101	1,545
Hiraan	32	349
Nugaal	12	305
Bari	12	1,542
Woq. Galbeed	7	1,696
Other	16	1,139
Unreg. Yemen		12,882
TOTAL	76,589	35,529



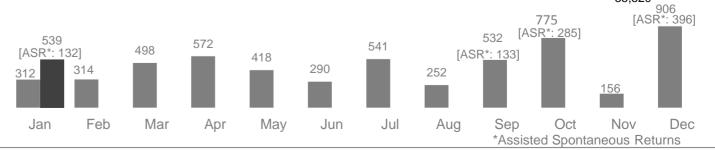
Data on destinations for returnees from Kenya are generally based on the place of initial return. In the case of arrivals by road convoy in 2017, the final destination declared on arrival is used.







For Somali returnees from Yemen, individual details are recorded by authorities at port of arrival and provided to UNHCR for some 60% of all Somali arrivals. Destinations for returnees from Yemen are shown in the map only for this subset.



UNHCR is grateful for the generous contributions of donors who have directly contributed to the UNHCR Somalia operation in 2018





RETURNEES FROM YEMEN BY MONTH

Author: UNHCR Somalia



Year

2016

<= 2015

2017

2018

Total

26,383

3,041

5,566

35,529

539

Feedback: sommopmn@unhcr.org