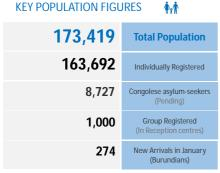
UNHCR Rwanda - Monthly Population Statistics

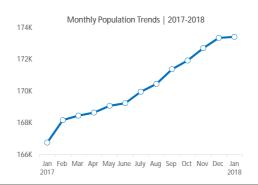
Statistics as of 31 January 2018





KEY POPULATION FIGURES



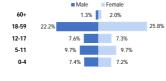


| Location | Group Registered | Individually Registered | Total Households |
|----------------|---------------------|----------------------------|---------------------|
| Kigeme | - | 20,186 | 3,837 |
| Gihembe | - | 12,454 | 2,829 |
| Kiziba | - | 17,163 | 3,405 |
| Nyabiheke | - | 14,571 | 2,786 |
| Mugombwa | - | 9,164 | 2,013 |
| Kigali | 269 | 30,119 | 14,483 |
| Bugesera RC | 526 | 0 | 400 |
| Nyanza RC | 46 | 0 | 21 |
| Nyarushishi TC | | - | - |
| Gatore RC | 46 | 0 | 35 |
| Huye | 113 | 3,297 | 1,341 |
| Mahama | - | 56,738 | 19,007 |
| Total | 1,000 | 163,692 | 50,157 |

AGE and GENDER COMPOSITION



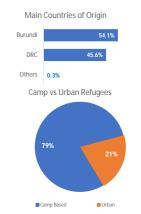




| Age | 0-4 | 5-11 | 12-17 | 18-59 | 60+ | Total | Percentage |
|--------|--------|--------|--------|--------|-------|-------------|---------------|
| Female | 11,741 | 15,918 | 11,930 | 42,214 | 3,201 | 85,004 | 51.9% |
| Male | 12,072 | 15,859 | 12,385 | 36,264 | 2,108 | 78,688 | 48.1% |
| Total | 23,813 | 31,777 | 24,315 | 78,478 | 5,309 | 163,692 | |
| | 14.5% | 19.4% | 14.9% | 47.9% | 3.2% | Average far | nily size 3.3 |

COUNTRIES OF ORIGIN

| | 0 - 4 years | | 5 - 11 years | 12 - 17 years | 18 - 59 years | ears | 60+ years | Total | | | |
|----------------------|-------------|--------|--------------|---------------|---------------|--------|-----------|--------|-------|-------|---------|
| Country of Origin | F | M | F | M | F | M | F | M | F | M | iotai |
| Angola | 1 | | | | | | 3 | 1 | 1 | | 6 |
| Burundi** | 6,337 | 6,618 | 8,166 | 8,262 | 5,560 | 6,170 | 22,087 | 22,968 | 1,229 | 774 | 88,171 |
| Belgium | | | | | | | 1 | | | | 1 |
| Central African Rep. | | 1 | | | | | | 1 | | | 2 |
| Chad | | | | | | 1 | 2 | 3 | | 1 | 7 |
| DR Congo | 5,392 | 5,439 | 7,732 | 7,576 | 6,354 | 6,204 | 19,768 | 13,261 | 1,964 | 1,329 | 75,019 |
| Eritrea | | | 1 | 1 | | | 1 | 10 | | | 13 |
| Ethiopia | | | | | | | | 4 | | | 4 |
| Guinea | | | | | | | | 1 | | | 1 |
| Haiti | | 1 | | | | | | | | | 1 |
| Kenya | | | | | | | 1 | | | | 1 |
| Rwanda* | 11 | 11 | 16 | 18 | 16 | 6 | 350 | 11 | 7 | 2 | 448 |
| Somalia | | 1 | 1 | 1 | | 3 | | 1 | | 1 | 8 |
| South Sudan | | | | | | | | 2 | | | 2 |
| Tanzania | | | 2 | | | 1 | | | | | 3 |
| Uganda | | 1 | | 1 | | | 1 | 1 | | 1 | 5 |
| Total | 11,741 | 12,072 | 15,918 | 15,859 | 11,930 | 12,385 | 42,214 | 36,264 | 3,201 | 2,108 | 163,692 |



| Specific Needs | Ť | % |
|-----------------------------------|--------|-------|
| Child at risk | 639 | 3.2% |
| Disability | 3,855 | 19.3% |
| Family unity | 614 | 3.1% |
| Older person at risk | 1,955 | 9.8% |
| Serious medical condition | 4,236 | 21.2% |
| SGBV | 813 | 4.1% |
| Single parent | 2,194 | 11.0% |
| Legal & physical protection needs | 508 | 2.5% |
| Torture | 539 | 2.7% |
| Unaccompanied or separated child | 2,743 | 13.7% |
| Woman at risk | 1,856 | 9.3% |
| Total | 19,952 | |

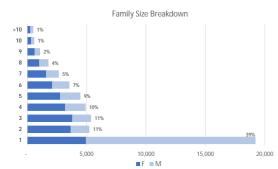
| An individual | may | have | more | than | one | specific | need |
|---------------|-----|------|------|------|-----|----------|------|

| | Areas of origin | Ť | % |
|------|-----------------|--------|-------|
| | North Kivu | 64,389 | 85.8% |
| 6 | South Kivu | 7,497 | 10.0% |
| 5 | Katanga | 1,574 | 2.1% |
| | Maniema | 101 | 0.1% |
| | Orientale | 85 | 0.1% |
| 5 | Kinshasa | 21 | 0.0% |
| | Kasai Oriental | 17 | 0.0% |
| 2 | Bandundu | 11 | 0.0% |
| 2 | Equateur | 9 | 0.0% |
| 2008 | Other | 1,315 | 1.8% |
| : | Total | 75,019 | |

| * | Includes | asylum | -seekers |
|---|----------|--------|----------|
| | | | |

| Areas of origin | Ť | % |
|------------------|--|---|
| Kirundo | 39,268 | 44.5% |
| Bujumbura Mairie | 30,931 | 35.1% |
| Muyinga | 8,087 | 9.2% |
| Ngozi | 3,456 | 3.9% |
| Karuzi | 1,213 | 1.4% |
| Kayanza | 987 | 1.1% |
| Cibitoke | 913 | 1.0% |
| Gitega | 673 | 0.8% |
| Ruyigi | 564 | 0.6% |
| Bubanza | 497 | 0.6% |
| Other | 1,582 | 1.8% |
| Total | 88,171 | |
| | Kirundo Bujumbura Mairie Muyinga Ngozi Karuzi Kayanza Cibitoke Gitega Ruyigi Bubanza Other | Kirundo 39,268 Bujumbura Mairie 30,931 Muyringa 8,087 Ngozi 3,456 Karuzi 1,213 Kayanza 987 Cibitoke 913 Gitega 673 Ruylgi 564 Bubanza 497 Other 1,582 |

Monthly New Arrivals Trend - Burundians | 2017-2018





^{*}COO Rwanda represents Rwandan spouses of registered refugees
**Total number of Burundian refugees is the individually registered plus the group registered (88,171 + 1,000 = 89,171)

Congolese asylum seekers are not included in the demographic and other breakdowns

For More Information: http://data.unhcr.org/drc/country.php?id=182 and http://data2.unhcr.org/en/situations/burundi/location/2006