


OVERVIEW

Bangladeshi authorities with a unique density per locations.

PROGRESS

Daily progress



Geographical coverage



KEY FIGURES* Arrivals by place of origin

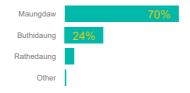




622,536 arrived after 25 August

of the families have a





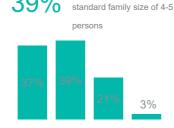
Date of Arrival



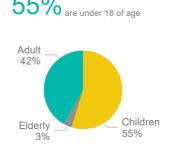


*Family counting does not include 33,538 refugees from Myanmar in Kutupalong and Nayapara who have already been individually accounted for

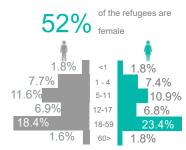
Age distribution Family size



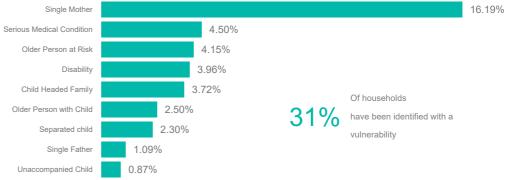
of the Rohingya refugees



Demography

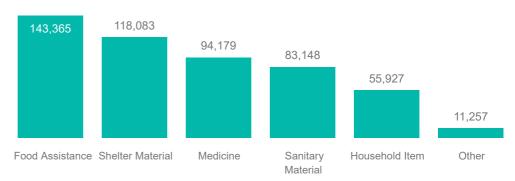


BREAKDOWN OF IDENTIFIED VULNERABIL



*Figures are the percentage of total families with at least one person in the family with the specific need. More than one specific need may be present within one

ASSISTANCE RECEIVED**



^{**}Figures are as self-reported by refugees and may not reflect actual assistance distributed

Creation date: 25 November 2017 Sources: UNHCR Feedback: bgdcoim@unhcr.org