

2,400 Estimated number of UAC currently in Greece based on analysis from referrals to EKKA (as of 15 August 2017)

1,228 Total number of places available in UAC shelters (filled, pending assigned cases as of 15 August, including 125 vacant places out of which 60 are suspended)

1,473 Total number of UAC on waiting list for shelter (as of 15 August) including:
•230 in Reception and Identification Centers
•142 in protective custody

Waiting list does not include referrals of unknown location carried out during pre-registration exercise. Waiting list includes also separated children.

8,227 Total number of UAC referrals to EKKA from 1 Jan 2016 to 15 August 2017. Out of the total: •7,655 boys (93%) •572 girls (7%) •494 <14 years old (6%)

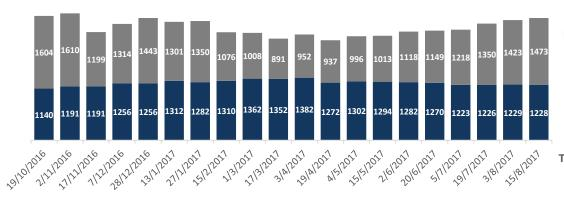
Figures dynamically change and may be adjusted based on verification by EKKA.

Situation Update: Unaccompanied Children (UAC) in Greece



15 August 2017

Number of places available in UAC shelters (filled, pending assigned cases) vs. Numbers of additional requests for placement on waiting list 19 October 2016 - 15 August 2017

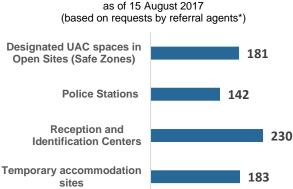


■ Places available ■ Registered on the waiting list for accommodation

Number of UAC placed in Reception and Identification Centers/Protective Custody 19 October 2016 – 15 August 2017 (based on requests by referral agents)



Number of UAC on the waiting list by location (Safe spaces, Police Stations, RICs, Temporary accommodation sites)



*Referrals from open facilities are carried out by referral agents including Asylum Service, NGOs, INGOs, Public Prosecutors.

Other referrals by referral agent

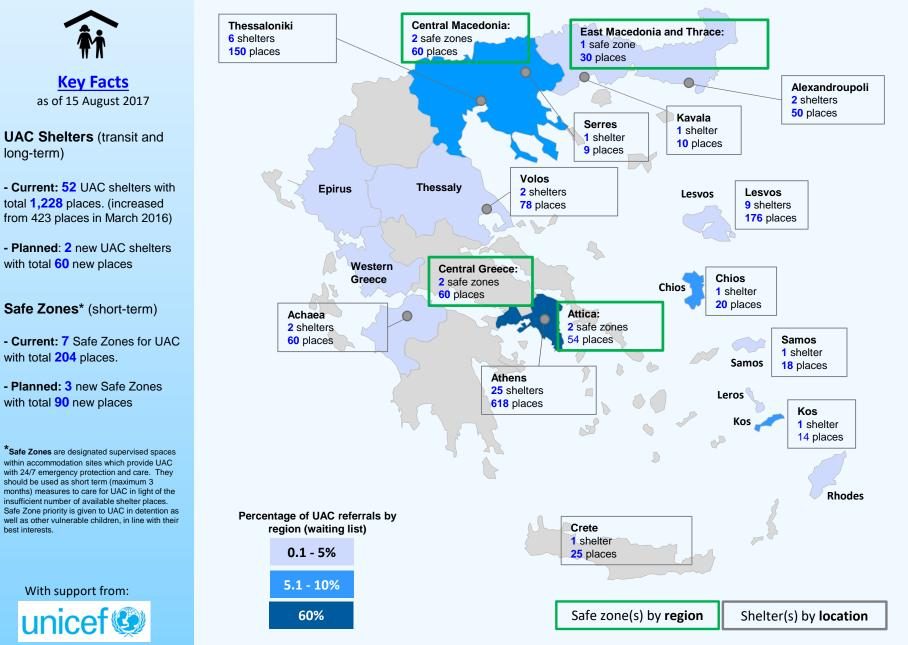
Regional Asylum Offices 53% NGOs, INGOs Public Prosecutors,other public authorities 47%



Situation Update: Unaccompanied Children (UAC) in Greece

Number and places of UAC Shelters and Safe Zones, 15 August 2017

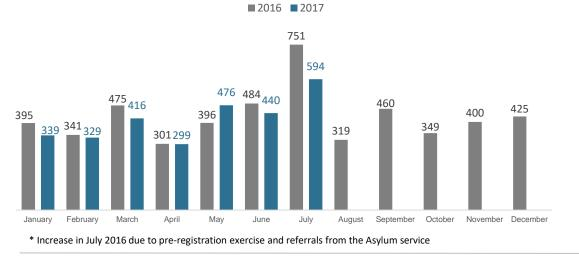




Situation Update: Unaccompanied Children (UAC) in Greece

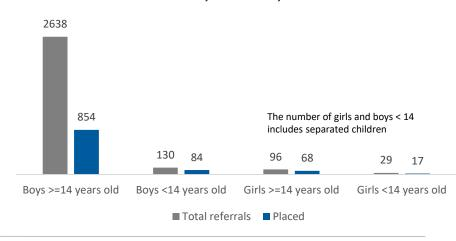


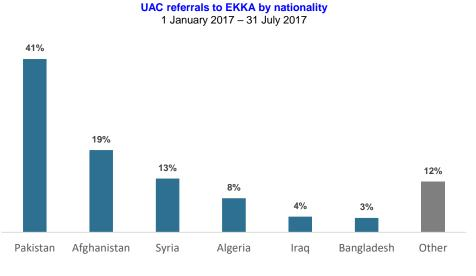
National Center for Social Solidarity

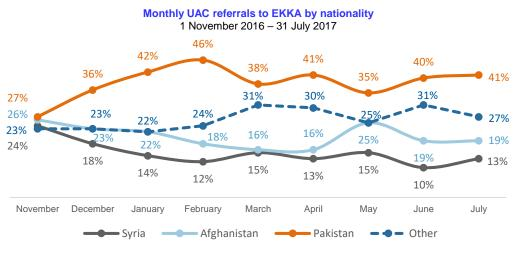


Number of UAC Referrals to EKKA by month*

Total UAC referrals to EKKA vs. Total UAC placed in shelters during the period 1 January to 31 July 2017 - disaggregated by Sex/Age 1 January 2017 - 31 July 2017







With support from: