

# UNHCR Burundi Operations Overview



# REPUBLIC OF BURUNDI Operation overview

TOTAL POPULATION (thousand)

307.1

84.8

refugees in camps and urban areas

2.9

asylum seekers

210.2

assisted returnees

8.5

internally displaced persons

0.7

persons at risk of statelessness

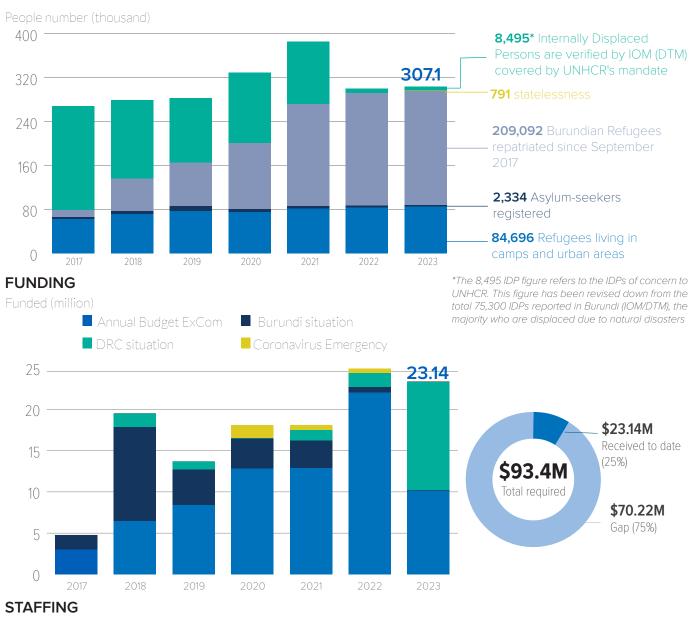
Statistics as of **31 May 2023** or lastest available



### OPERATION OVERVIEW

While the number of people for whom UNHCR has been entrusted with a responsability by the international community to protect and assist in Burundi continues to increase, the UN Refugee Agency continues to face an unprecedented funding gap. As of 31 May 2023, there were **307,1** persons in need of life-saving aid, while the funding levels stood at only **25%**.

### PEOPLE OF CONCERN



#### STAFF BY CATEGORY STAFF BY OFFICE GENDER BREAKDOWN Makamba International Bujumbura 16 staff, 9% 16% 71 staff, 39% 04 183 STAFF LOCATIONS Affiliate 13% Ruyigi 54 staff, 29%

3

# **Summary by Donor** | 2017 - 2023 | 2024

|  | Funded    |            |            | Prevsion   |            |            |            |           |
|--|-----------|------------|------------|------------|------------|------------|------------|-----------|
| Donor  | 2017      | 2018       | 2019       | 2020       | 2021       | 2022       | 2023       | 2024      |
| African Development Bank                             | -         | 589,667    | 825,533    | -          | -          | -          | -          | -         |
| Belgium  | 696,428   | 156,814    | -          | -          | _          | -          | -          | -         |
| Canada   | _         | -          | -          | -          | -          | 261,643    | 130,822    | _         |
| Central Emergency Response Fund                      | -         | 2,527,999  | 150,092    | -          | 1,200,231  | -          | -          | -         |
| China  | -         | -          | -          | -          | 14,761     | -          | -          | -         |
| Denmark  | -         | -          | -          | -          | -          | -          | 275,060    | -         |
| ECHO   | -         | -          | -          | 1,250,000  | 1,250,000  | 1,250,000  | -          | 1,250,000 |
| Emirates Red Crescent                                | -         | -          | -          | 230,000    | -          | -          | -          | -         |
| European Union                                       | -         | -          | -          | 1,209,429  | 1,483,671  | 4,109,415  | 2,390,141  | -         |
| France   | 434,311   | 580,720    | 200,000    | 284,414    | 293,083    | -          | 873,362    | -         |
| Germany  | -         | -          | -          | -          | 1,242,246  | 2,713,349  | 182,882    | -         |
| Italy  | -         | -          | -          | -          | -          | -          | -          |           |
| Japan  | -         | 1,500,000  | -          | -          | 627,809    | -          | 2,400,000  | -         |
| Joint United Nations Programmes on HIV/AIDS          | 25,000    | -          | -          | -          | 64,200     | 80,000     | -          | -         |
| KOICA  | -         | -          | -          | -          | -          | 450,000    | -          | 2,300,000 |
| Monaco   | -         | -          | -          | -          | -          | -          | 103,413    | 100,000   |
| Priv. Donors France                                  | -         | -          | -          | -          | -          | 746        | 386        | -         |
| Priv. Donors Hong Kong                               | -         | -          | -          | -          | -          | 191,000    | -          | -         |
| Priv. Donors Italy                                   | -         | -          | -          | -          | -          | 341,402    | 277,308    | -         |
| Priv. Donors MENA                                    | -         | -          | -          | -          | -          | -          | -          | -         |
| Priv. Donors Netherlands                             | -         | -          | -          | -          | -          | -          | -          | -         |
| Priv. Donors Switzerland                             | -         | -          | -          | -          | -          | 439        | -          | -         |
| Priv. Donors Thailand                                | -         | 31,846     | -          | -          | -          | -          | -          | -         |
| Republic of Korea                                    | -         | 200,000    | 100,000    | -          | -          | 450,000    | 2,000,000  | -         |
| Sweden   | 583,363   | 1,539,978  | 827,267    | -          | -          | -          | -          | -         |
| United Kingdom of Great Britain and Northern Ireland | -         | -          | 522,104    | 519,519    | -          | 54         | -          | -         |
| United Nations Great Lakes Regions Cross-Border Fund | -         | 169,359    | -          | -          | -          | -          | -          | -         |
| United Nations Peacebuilding Fund                    | -         | 933,333    | 466,667    | -          | -          | -          | -          | -         |
| United States of America                             | 3,000,000 | 11,223,930 | 10,142,000 | 15,558,850 | 11,915,753 | 16,196,566 | 11,996,672 | -         |
| UNO-Fluechtlingshilfe                                | -         | -          | -          | -          | -          | 413,039    | -          |           |
| World Diabetes Foundation                            | -         | -          | -          | -          | -          | 1,718,910  | 1,736,781  | 500,000   |
| World Food Programme                                 | -         | 23,891     | 423,573    | 17,482     | -          | -          | -          | -         |
| Sub-Total  | 4,739,102 | 19,477,537 | 13,657,236 | 19,069,694 | 18,091,754 | 28,176,564 | 22,366,827 | 4,150,000 |
| Indicative allocation of funds and adjustments       |           |            |            |            |            | 2,567,355  | 847,065    |           |
| Grand Total  |           |            |            |            |            | 30,743,919 | 23,213,892 | 4,150,000 |

Creation date: 05 June 2023 Sources: UNHCR Feedback: ndamawan@unhcr.org,

# Donor and country contributions | 2022 - 2023





















WORLD **DIABETES** FOUNDATION



Korea International Cooperation Agency

# Implementing partners | 2022 - 2023

| Partners name   | Partner type | Projet title   | Pillar/area of intervention  |
|---|--------------|--|--|
| COMMISSION NATIONALE INDEPENDANTE DES DROITS DE L'HOMME                                 | GOVT         | Coordination des activités de protection des Personnes<br>Déplacées Internes, Rapatriées             | Pillar 4 - IDP Project   |
| INTERNATIONAL RESCUE COMMITTEE, Inc   | INTLNGO      | Assistance aux PBS et Logistique (Gestion du carburant et Garage)                                    | Pillar 1,3 - Refugee Programme and Reintegration Project           |
| CED - CARITAS BURUNDI   | LOCALNGO     | Distribution des vivres et non vivres dans les camps et aux rapatriés de l'Est                       | Pillar 1,3 - Refugee Programme and Reintegration Project           |
| MINISTERE DE L'INTERIEUR, DU DEVELOPPEMENT<br>COMMUNAUTAIRE ET DE LA SECURITE PUBLIQUE  | GOVT         | Accueil et Accompagnement des Rapatriés  | Pillar 3 - Reintegration Project                                   |
| CONSEIL POUR EDUCATION AND DEVELOPMENT, BURUNDI   | LOCALNGO     | Assistance camps de réfugiés en abris, infrastructures, WASH et énergie/ construction centre Covid19 | Pillar 1,3 - Refugee Programme and Reintegration Project           |
| OFFICE NATIONAL DE PROTECTION DES REFUGIES ET APATRIDES                                 | GOVT         | Accueil, Enregistrement, Documentation, DSR, Administration et Gestion des camps des réfugiés        | Pillar 1,2 - Refugee and Stateless Programme                       |
| RET INTERNTIONAL  | INTLNGO      | Appui à l'autonomisation des réfugiés dans les camps et bourses d'études universitaires réf./rap.    | Pillar 1,3 - Refugee Programme and Reintegration Project           |
| COMMISSION EPISCOPALE JUSTICE ET PAIX   | LOCALNGO     | Monitoring de protection des rapatriés Burundais   | Pillar 3 - Reintegration Project                                   |
| STICHTING RED EEN KING (Help a Child)   | INTLNGO      | Distribution vivres/non vivres aux Réfugiés des camps Musasa et Kinama, aux Rapatriés et aux IDPs    | Pillar 1,3,4 - Refugee Programme and Reintegration and IDP Project |
| WE WORLD - G.V.C. Organizzazione Non lucrativa di Utilita<br>Sociale                    | INTLNGO      | Assistance santé/nutrition aux Réfugiés, screening et assistance médicale aux Rapatriés dans les CTs | Pillar 1,3 - Refugee Programme and Reintegration Project           |
| ICIRORE C'AMAHORO   | LOCALNGO     | Assistance Legale pour les Réfugiés dans les camps et en milieu urbain et les Rapatriés.             | Pillar 1,3 - Refugee Programme and Reintegration Project           |
| SAVE THE CHILDREN INTERNATIONAL   | INTLNGO      | Prévention des GBV et PE pour les réfugiés dans les camps et en milieu urbain et Monitoring de Prot. | Pillar 1 - Refugee Programme                                       |
| JESUIT REFUGEE SERVICE  | INTLNGO      | Appui à l'Education des Réfugiés dans les camps et en Milieu<br>Urbain                               | Pillar 1 - Refugee Programme                                       |
| AFRICAN INITIATIVE FOR RELIEF AND DEVELOPMENT   | INTLNGO      | Assistance en abris et NFIs et Appui logistique aux opérations du HCR au Burundi                     | Pillar 1,3 - Refugee Programme and Reintegration Project           |
| WORLD VISION INTERNATIONAL  | INTLNGO      | Soutien des rapatriés dans les domaines WASH, PBS, SGBV,<br>Child Protection, Education              | Pillar 3 - Reintegration Project                                   |
| MINISTERE DE LA SANTE PUBLIQUE ET DE LA LUTTE CONTRE<br>LE SIDA DE LA REPUBLIQUE DU BDI | GOVT         | Depistage COVID-19 des Rapatriés dans les centres de transit   | Pillar 3 - Reintegration Project                                   |



# Refugees and asylum seekers

as of 31 May 2023

### **Key figures**

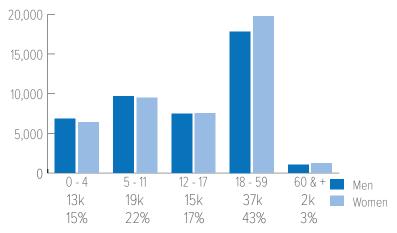


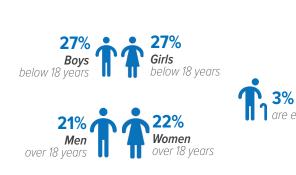


2,861 \*
Asylum seekers



### Breakdown of refugees and asylum seekers by gender and age





# Refugees by location type

| Location           | Number | Percentage |
|--------------------|--------|------------|
| Urban              | 32,226 | 37%        |
| Kavumu             | 17,921 | 20%        |
| Nyankanda          | 10,976 | 13%        |
| Bwagiriza          | 10,017 | 11%        |
| Musasa             | 9,029  | 10%        |
| Kinama             | 7,487  | 9%         |
| <b>Grand Total</b> | 87.656 |            |

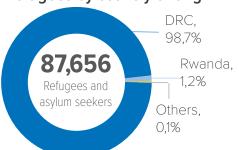
# **.**

**32,226** Urban



**55,430** in the camps

# Refugees by country of origin



# **Donor and country contributions**





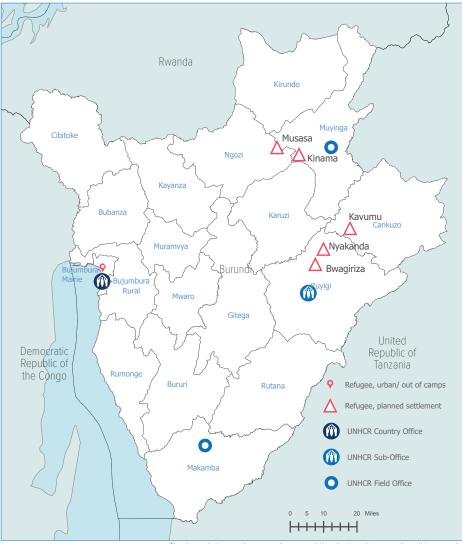




# They are mainly in urban areas.

# \*\* More than 3/4 of the people who are not fingerprinted are children under the age of 5 (as this is not a requirement).

### Refugee camps and urban areas



The boundaries and names shown and the designations used on this map do not imply official endorsement or acceptance by the United Nations.

# **Burundian voluntary repatriation**

as of 31 May 2023

### **HIGHLIGHTS**

UNHCR and partners have been facilitating the voluntary repatriation of Burundian refugees since 2017. These refugees have been returning after making free and informed decisions. More than 210,000 Burundian refugees had been recorded as having returned by the end of May 2023. Majority of them are from Tanzania, followed by Rwanda, the Democratic Republic of the Congo, Kenya and other countries in the region. These returns take place under the framework of the Tripartite Agreements between the Government of Burundi, the Governments of countries of asylum, and UNHCR, with all parties having committed to respect the voluntary nature of these returns.

### **Key figures**



**210,173** *since 2017* 

2,612

in 2023 (19 convoys and flights)



640

convoys and flights (since 2017)

# Breakdown by gender and age







Woman

children

# Returnees by country of asylum

| Countries of asylum | 2023  | <b>Since 2017</b> |
|---------------------|-------|-------------------|
| Tanzania            | 1,337 | 146,624           |
| Rwanda              | 160   | 31,961            |
| D. R. Congo         | 843   | 13,736            |
| Kenya               | 68    | 3,149             |
| Uganda              | 139   | 14,339            |
| Mozambique          | 10    | 169               |
| Others              | 55    | 195               |
| TOTAL               | 2,612 | 210,173           |

# Reintegration package (for 3 months)

### Non-Food Items

Basic NFI (kitchen set, soap, blankets, loincloths for women, jerrycans, buckets, mosquito nets, plastic mat, plastic sheet, flannel, travel bag, ...) provided by UNHCR.

### Cash grant

Cash assistance provided by UNHCR through mobile cash. The equivalent of 200 USD (406,264 BIF) per person.

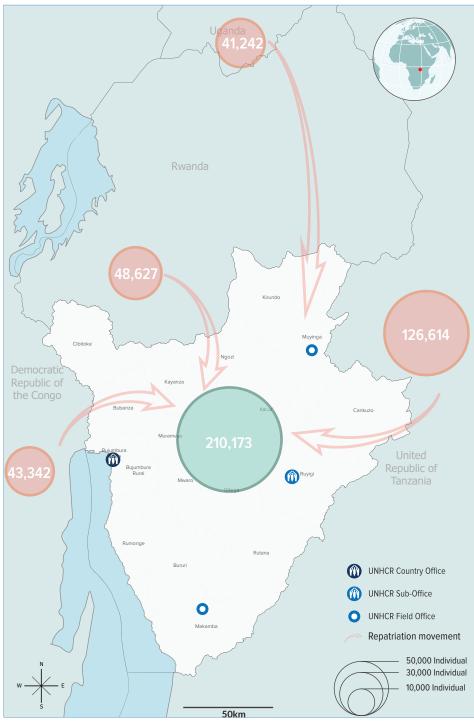
### Food assistance

Food rations for 3 months provided by WFP (beans, oil, corn flour, salt).

### Secondary trans.

The returnees are transported to their return commune then the returnee covers transport to the hills.

# Burundian refugees in the region



# **Donor and country contributions**









The boundaries and names shown and the designations used on this map do not imply official endorsement or acceptance by the United Nations.

# **Resettlement Snapshot**

as of 30 Apr 2023

### Context

With increased resettlement needs for Congolese refugees in Burundi that currently stands at 18,500, UNHCR Burundi processes resettlement cases from three locations of Ruyigi, Muyinga and Bujumbura. The quota allocation for Burundi for 2023 was increased to 5400 -USA (4,950), Australia (250) and Canada (200). The quota increased quota is pegged on the Group resettlement for Burundi approved by the USA in January 2023.

In accordance with the objectives of the Global Compact for Refugees (GCR) and the Comprehensive Refugee Response Framework (CRRF), Burundi continues efforts to broaden refugee access to solutions in third countries, by seeking complementary pathways such as family reunification, humanitarian corridors, education and labor mobility programs.

Submission target **4,950** 

Referral 419

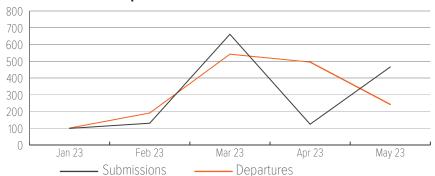
Submission 1,480

Departures 1.569\*

### **Submission indicator**



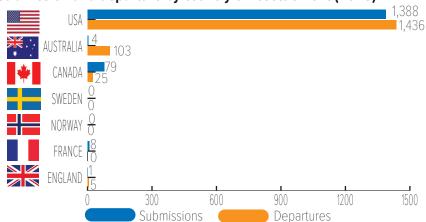
### **Submissions and departures trends**



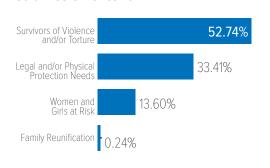
### **Submission priority**



### Submission and departure by country of resettlement (2023)



### Submission criteria



\* 1.550 Congolese and 19 Burundian. None of them were submitted for resettlement this year.

### Submissions and departures trends 2015 - 2023





Since 2017, UNHCR has supported the voluntary repatriation of over 210,000 returnees, including 65,000 in 2021 and 21,788 in 2022. Upon arrival of returnees in their areas of return, UNHCR and its partners conduct follow-up activities to review their level of reintegration. Monitoring data indicates a low capacity of returnees to access basic social services, which makes some refugees reluctant to return. Despite efforts by the Government of Burundi with support from humanitarian and development actors, access to housing, land, and employment remains a major challenge. For example, over 70 percent of returnees are not satisfied with their level of food security. Nevertheless, there have been improvements in the security and justice sectors (land dispute resolution) compared to previous years.

### **MEASURABLE RESULTS BY SECTOR**

**PROTECTION** 



The respondents reported that at least 73% of adults in households have national identity cards. 75% of children received birth certificates in 2023 (compared to 69% in 2022), a significant improvement resulting from registration campaigns.

**EDUCATION** 



47% of the children who arrived this year, compared to 52% in 2022, are enrolled in school. The observed decrease is due to the fact that the majority of children arrived during the second semester and experienced difficulties in enrolling and adapting to the Burundian education system.

HEALTH



73% of returnee households do not have a health insurance card compared to 70% in 2022. 92% of returnee children arriving in 2022 are vaccinated against measles from asylum countries. The major challenge is accessing quality healthcare services in the return areas.

WATER, HYGIENE AND SANITATION



84% of households in 2022 reported having access to safe water. More than 90% of them find water within two kilometers. During the drought period, there is an increased need for containers to store sufficient quantities of water at the household level.

**SHELTER** 



21% of returnees live in their own homes. 47% live in rented houses; 77% of this group are in Muyinga, Cibitoke, Kirundo, and Cankuzo provinces. The returnee community is in great need of support in terms of shelter kits and building materials.

**FOOD SECURITY** 



70% of returnee households eat only once a day. 75% of the returning households reported never having received food aid after the one they received upon arrival at the transit center.

ACCESS TO LAND



In 2023, 36% of repatriated households used their cash allowance for the acquisition of land (fields), but only 15% were able to practice farming during the last cropping season. The challenges are the lack of seeds and agricultural tools.

LIVELIHOODS



54% of returnee households report living on less than USD 1 per day on average. Many returnees living in border areas cross the border back and forth to engage in temporary labor.

**DONORS** 







# **Reintegration Snapshot**

as of 31 May 2023

### **CONTEXT**

In 2023, Burundi plans to reintegrate over 50,000 returnee individuals who fled political violence in 2015 to neighboring countries including Tanzania, Rwanda, and Uganda. The government of Burundi, in collaboration with UNDP, UNHCR and development organizations, has established programmes to facilitate their reintegration. This program includes support initiatives for housing, healthcare, education, and economic infrastructure. The reintegrative process will also take into consideration the specific needs of the returnee individuals to ensure their successful reinsertion and long-term integration into local communities.

### **REINTEGRATION ACTIVITIES | 2022 - 2023**



1,720 construction kits in 2023, 05 Livelihoods projects, 10 youth cooperatives for soap-making, IGAs; Education from 2023 (construction of 48

classrooms, catch-up classes for 5,000 students), more than 10,000 solar lamps. Training/awareness-raising for 10,000 schoolchildren on personal hygiene and GBV prevention.



1,192 construction / rehabilitation kits in Ruyigi & Cankuzo, vocational training for 3,600 young entrepreneurs 2022-2024.



33.009 land conflicts identified in Makamba province; 6641 returnee cases (17%) assisted for which 2,588 conflicts solved by 30 april 2023.



879 supported families for agriculture, 2,316 notebooks distributed to 292 children in Mishiha (Cankuzo), 08 classrooms in Buyenyuzi (Karuzi) and Gasorwe (Muyinga), and 39 latrines.



Economic reinsertion and education (30 scholarships for returnees), digital training / entrepreneurship / personal development in Mabanda to create IGAs for 200 returnees in 2022.



ICCA: legal and judicial assistance for 700-800 returnee cases per year in Ngozi, Muyinga, Bujumbura, Makamba et Ruyigi.

### CHALLENGES AND UNMET NEEDS

- Limited access to services, insufficient support and lack of absorption capacity in return areas.
- Individual level, not enough initiatives to support the specific needs and vulnerabilities of returnees and their families.



644 hoes, iron sheets, 6 000 birth registers & 6,000 marriage certificates. Provision: 03 sites for integrated rural villages for returnees and vulnerable members of the community.



School materials for 32,917 children in 06 Makamba communes by UNICEF between 2021 and April 2023, 50 classrooms rehabilitated in Makamba in 2022-2023. Support for late birth registration.



Provides medical assistance to returnees at transit centers during repatriation convoys in Kinazi (Muyinga), Gitara (Makamba) et Gihanga (Bubanza).



Resilience projects: Ruyigi, Muyinga, Makamba. Protection monitoring, vulnerability analysis followed by assistance to beneficiaries through cash-for-work and IGA resilience groups.



involved in 01 Village Rural Intégré (VRI): IGA (81 households supported), entrepreneurship & social cohesion in Bubanza.



Ruyigi, Cankuzo, Muyinga, Kirundo and Makamba and support more than 2000 households for the rehabilitation of houses with repair kits, latrines and NFI. IOM has also provided rent support to 4,092 returnee households and local community. 8,000 individuals for HLP.

- Lack of initiatives that address the needs, vulnerabilities and concerns of the communities in which returnees live, including families and the local population.
- Structural level supporting the continuity of assistance through adequate local public services.