CCCM CLUSTER

SITES IN GOVERNORATES



2,330 IDP HOSTING SITES

739 SITES COVERED



CLUSTER 2023 REQUIRMENTS



115 AVERAGE HHS IN SITES

267K HHs IN SITES 146K HHs COVERED

IDPs IN GOVERNORATES



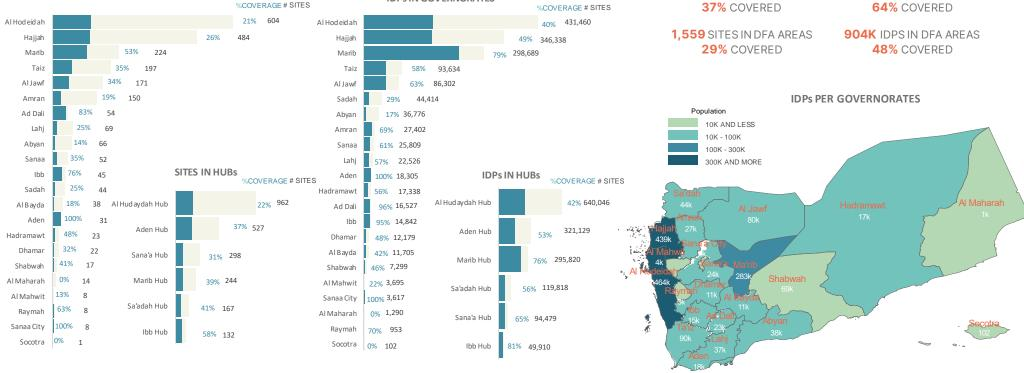
1.521K IDPs IN SITES **808K** IDPs COVERED 653 AVERAGE IDPs IN SITES

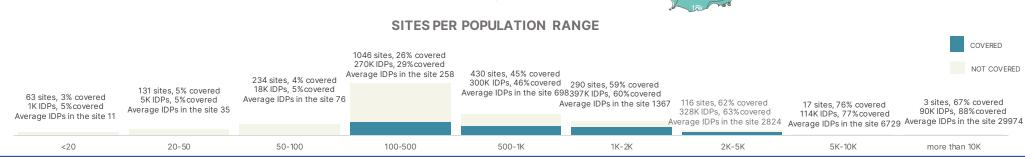






617K IDPS IN IRG AREAS 64% COVERED







IMPLEMENTATION PARTNERS



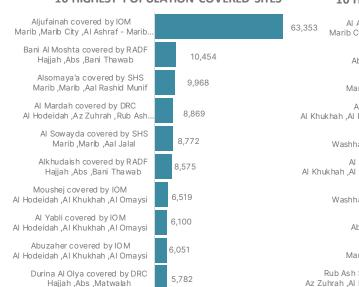
3 INGO PARTNER **1 UN PARTNER** 12% SITES COVERED 28% SITES COVERED 25% IDPs COVERED 22% IDPs COVERED

19 NGO PARTNER **61%** SITES COVERED **53%** IDPs COVERED

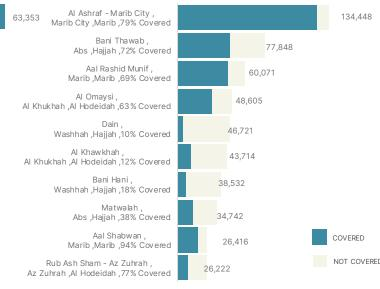
COVERED SITES PER COVERAGE LINES OF RESPONSE



10 HIGHEST POPULATION COVERED SITES



10 HIGHEST POPULATION SUBDISTRICTS



SITES AND POPULATION TRENDS PER SITE TYPE

