

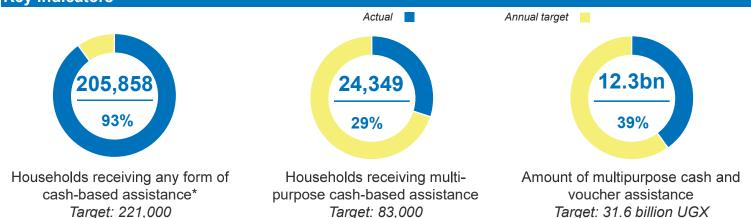
Overview

The response seeks to explore opportunities to transition from in-kind to cash-based assistance, to the extent possible. The injection of cash, through unconditional multi-purpose, and conditional cash-based interventions will have multiplier effects on food security, social cohesion, reduction of aid dependency, and productive engagement of the youth, among others. The established reference Minimum Expenditure Basket (MEB) tool will ultimately support the cost efficiency and cost effectiveness, and pave the way for coherent multi-purpose cash programming and delivery.

During the 3rd quarter, the refugee response in Uganda has seen a significant scale up of cash-based assistance, as markets expand to provide basic food and non-food items. With the increase in cash based transfers, more Financial Service Providers and Mobile Network Operators are supporting cash transfers through mobile money transfers and agent banking by establishing a wide network of mobile money and bank agents respectively at settlement levels. Provision of financial literacy training has been scaled up to reach all refugee households receiving assistance through cash; particularly on General Food Assistance. Evidence generation on the impact of cash was a key intervention this quarter; a number of assessments and webinars were conducted such as the National FSP mapping. The Financial Literacy Training Learning Brief as well as a joint inter agency market functionality assessment in West Nile. Capacity Building on CBT has been enhanced through webinars on cash to enable practitioners to better understand provision of assistance using cash as a modality. Advocacy efforts have been enhanced with a visit from Bank of Uganda officials that will promote efficiency in payments in Uganda.

In the next quarter, a research on Users' experiences and preferences on Digital Financial Mechanisms' will be published. A learning brief on Digital Financial Literacy trainings will be shared. In addition, field level workshops to roll out the minimum guidelines on financial literacy training will be rolled out in coordination with settlement level cash working groups.

Key indicators



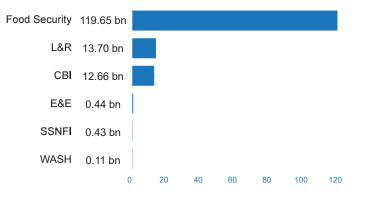
Target: 83,000

Target: 31.6 billion UGX

Indicator		Actual	Target/Standard	d ('21) 🛛 Actual 🔜 against an	nnual target 📒		
louseholds recei	ving any form of cas	sh-based assistance*					
- Congolese and other refugees		135,264	116,000	>100%			
- South Sudanese refugees		58,773	100,400	59%			
- Burundian refugees		11,821	4,000	>100%	>100%		
louseholds recei	ving multi-purpose	cash-based assistance					
- Congolese and other refugees		21,428	34,000	63%			
South Sudanese	refugees	2,635	47,000	6%			
Burundian refuge	es	286	2,000	14%			
Amount of multi-p	ourpose cash and vo	oucher assistance					
- Congolese and other refugees		9.16 bn	21.4 bn	43%			
South Sudanese	refugees	2.12 bn	8.8 bn	24%			
- Burundian refugees		1.04 bn	1.4 bn	74%			
Objective: Fi	nancial inclusio	n and access to fi	nancial se	rvices promoted			
Indicator		Actual		('21) Actual against ani	nual target 📃		
ndividuals receiv	ing financial literacy	/ trainings					
- Congolese and other refugees		138,007	10,000	>100%			
- South Sudanese refugees		60,198	14,000	>100%			
· Burundian refugees		14,350	1,000	>100%			
Achievements data: A	ctivitvInfo	Author: UNHCR Represent	ation in Uganda	Feedback: ugakaimug@unhcr.org	For more info: www.ugandarefugees.org		
Sector contacts:	Stephen Adeun adeun@unhcr.org +256771898932	Stephan Deutscher stephan.deutscher@wfp.org +256781049813	-	Published: Dec 2021	Note: indicators marked with * add up mulitiple forms of cash and voucher asistance and have the potential for overlap		

Cross-sectoral analysis of all cash-based interventions (amounts in UGX)

Amount of cash transfers by sector (in billions)

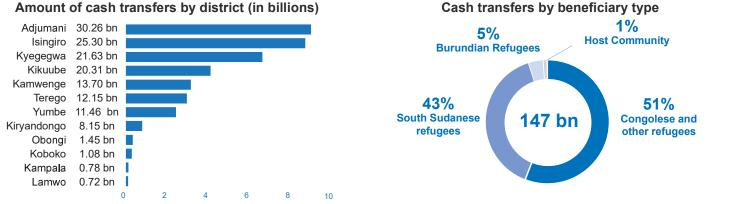


Note: for Livelihoods & Resilience the value of CBI interventions is only based on cash-for-work, as amounts for households who received productive assets through cash are not available. Host community interventions are included in all cases.

WEP	119.65 bn					
ACF	10.20 bn					
DRC	5.59 bn					
LWF	5.19 bn					
UNHCR	1.89 bn					
WI	1.05 bn	-				
SCI	0.86 bn	-				
NRC	0.63 bn	-				
CRS	0.35 bn					
Mercy Corps	0.26 bn					
CEFORD	0.22 bn	i i				
ADRA	0.22 bn	i				
IRC	0.18 bn	i i				
WHH	0.18 bn	Ì.				
Oxfam	0.15 bn					
URCS	0.15 bn					
DCA	0.12 bn	[
Malteser	0.05 bn					
	0) 20	40	60	80	100

Amount of cash transfers by partner (in billions)

Amount of cash transfers by district (in billions)



Operational presence

