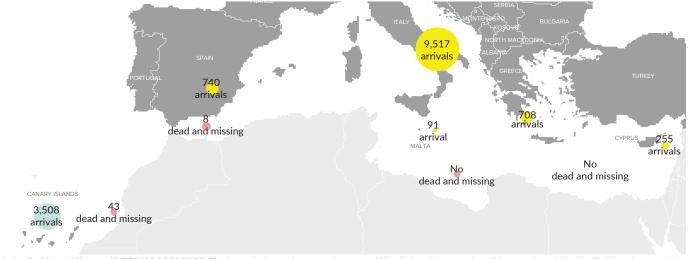


EUROPE SITUATIONS: DATA AND TRENDS

ARRIVALS AND DISPLACED POPULATIONS

NOVEMBER FIGURES (1-30 NOVEMBER 2021)



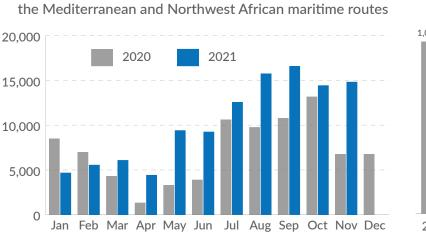
Includes Serbia and Kosovo (S/RES/1244 [1999]). The boundaries and names shown, and the designations used on this map do not imply official endorsement or acceptance by the United Nations.

CUMULATIVE FIGURES¹ (1 JANUARY - 30 NOVEMBER 2021)

113,485 estimated arrivals

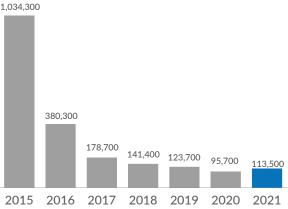
2,561 estimated dead and missing at sea

NORTHWEST AFRICAN MARITIME ROUTE ²	WESTERN MEDITERRANEAN ROUTE ³	CENTRAL MEDITERRANEAN ROUTE ⁴	EASTERN MEDITERRANEAN ROUTE [®]
20,421 arrivals	18,601 arrivals, of which	63,641 sea arrivals	10,822 arrivals, of which
no arrivals by land	1,138 by land	no arrivals by land	4,493 by land
1,002 dead and missing	362 dead and missing	1,178 dead and missing	19 dead and missing



Total monthly arrivals through

Yearly arrivals (rounded)



¹ Dead and missing figures refer to the Mediterranean and Northwest African maritime routes. Information is compiled from a variety of sources, the quality and reliability of which can vary. While every effort has been made to ensure that all statistical information is verified, figures on some arrivals, as well as dead and missing at sea, represent an estimate. Triangulation of information and sources is performed on a continuous basis. Therefore, amendments in figures may occur, including retroactively.

² Includes sea arrivals in Canary Islands (Spain) via the Atlantic Ocean.
 ³ Includes sea and land arrivals in Spain via the Western Mediterranean route

⁴ Includes sea arrivals in Italy and Malta.

⁵ Includes sea and land arrivals in Greece and sea arrivals in Cyprus



ARRIVALS TO EUROPE

In November, some 14,800 refugees and migrants arrived in Europe via the Mediterranean and Northwest African maritime routes, a slight increase (3%) compared to October, while overall arrivals from January through November 2021 (113,500) have increased by 28% compared to the same period last year (+ 24,600 people). It is worth noting that, according to data available to UNHCR as of 30 November, only 3% of all arrivals to Europe through the Mediterranean routes in 2021 were estimated to be Afghans.



since January 2021 were

Afghans.

Arrivals in Italy increased by 34% in November compared to October this year. Out of some 9,500 refugees and migrants who arrived in Italy in November, 60% had departed from Libya, 27% from Turkey and 10% from Tunisia. In November, arrivals in Italy from Libya more than doubled compared to October (111%), while arrivals from Turkey increased by 8%. Some 3,400⁶ refugees and migrants who departed from Libya in November were intercepted or rescued by Libyan authorities and disembarked back in Libya, a 62% increase compared to October. According to available data, most people departing from Libya so far this year were from Bangladesh, Egypt and Eritrea, while people arriving in Italy from Turkey originated mainly from the Islamic Republic of Iran, Iraq, and Afghanistan.

Some 4,200 refugees and migrants arrived in Spain in November, out of whom 83% in the Canary Islands, overall a 26% decrease compared to October. Arrivals in the Canary Islands in November (3,508) decreased by 3% compared to October. Overall, the number of arrivals in Spain from January to November 2021 through both the Western Mediterranean and Northwest African maritime routes was 5% higher than during the same period last year.

Some 700 refugees and migrants arrived in Greece via land and sea this month, 30% less than in October. The overall number of arrivals in Greece from January through November 2021 was nearly 46% lower than in the same period last year, as allegations of pushbacks at land and sea borders continued. Turkish authorities reported rescuing or intercepting some 3,600 refugees and migrants at sea in November, a 35% decrease compared to October. In addition, some 255 refugees and migrants arrived by sea in Cyprus this month, 43% less as compared to October (449).

For more information, please visit https://data2.unhcr.org/en/situations/mediterranean

SOUTH EASTERN EUROPE⁷

Some 1,700 persons arrived in or transited through the subregion as part of mixed refugee and migrant movements in November, 45% less than in October. From January through November 2021, 27,950 people arrived in or transited through the subregion, 45% fewer than in the same period in 2020. Out of overall arrivals so far in 2021, some 5,700 were Afghans, a 61% decrease compared to the same period last year (some 14,600).

In November, 95 persons submitted an asylum application, a 19% decrease compared to October. 6 positive first-instance decisions were issued in November (1 refugee status and 5 subsidiary protection status), while 29 applications were rejected and 64 were closed, as the applicants were no longer present in the country of application. As of the end of November, 513 asylum applications were still pending across the subregion.

So far this year, 85 positive first-instance decisions have been issued (33 refugee status and 52 subsidiary protection status), 165 asylum applications were rejected, and 926 asylum applications were closed after the applicants absconded from the asylum procedure.

For more information, please visit http://data2.unhcr.org/en/situations/southeasterneurope

OTHER SITUATIONS

Turkey		Ukraine				
Refugees	4 million	Internally displaced persons ⁸	734,000			
Asylum-seekers	330,000	Refugees	2,300			
		Asylum-seekers	2,700			
% of Syrians among the refugees	98.6%	Stateless persons	35,900			
		Other persons of concern ⁹	1.62 million al Update October 2021			
For more information, please see the <u>UNHCR Turkey Operational U</u>	pdate October 2021					

https://data2.unhcr.org/en/dataviz/211?sv=0&geo=0

⁷ Includes Albania, Bosnia and Herzegovina, Montenegro, North Macedonia, Serbia and Kosovo (S/RES/1244 [1999]).

⁸ Residing more permanently in government-controlled areas (GCA). OCHA - 2021 Humanitarian Needs Overview - Ukraine, February 2021.
⁹ Estimated number of vulnerable, conflict-affected persons living along the 'contact line' in government-controlled areas (GCA) and non-government controlled areas (NGCA),

Protection Cluster, UNHCR - December 2020.