OPERATIONAL DASHBOARD: 2020 INDICATORS MONITORING

**KEY POPULATION FIGURES** 

866,457 Total Refugee Population

78% 18-59 45% **54.6**% Specific

4% 188,540 Families

16

SITUATION OVERVIEW

More than 866,400\* Rohingya refugee women, men, girls and boys are hosted in Cox's Bazar District in Bangladesh, including 35,060 registered refugees who arrived in the 1990s (4%), and other unregistered Rohingya refugees who had settled in host communities prior to August 2017. Children make up 52% of the total refugee population and women and girls make up 51%.

The humanitarian situation in Cox's Bazar has been affected by the COVID-19 pandemic. In Cox's Bazar, only critical activities approved by the Refugee Relief and Repatriation Commissioner (RRRC) are possible in the camps for the time being. UNHCR continues to provide critical services focusing on Protection, Health, WASH, nutrition, fuel support (LPG) and other non-food items, and other activities as part of its communication with the community.

This dashboard monitors the progress being made to deliver protection and assistance activities with reference to selected indicators from UNHCR Bangladesh's 2020 country operations plan. It provides an overview for each strategic area of activity with cumulative key figures and monthly highlights.

AGE & GENDER BREAKDOWN Mpeople with specific needs Single parent or caregiver 419,015 447,442 Persons with Disability 0.5% 0.4% Serious medical condition Unaccompanied / separated child Specific legal & physical protection needs

GEOGRAPHIC SITUATION Camps where UNHCR suppo Site Management Registered Camps Cp 1W 37,974 NYP RC: Nayapara Registered Camp Cp : Camp XX,XXX : Refugee population



Women &

52%

405

Staffing

866,457<sup>1</sup> refugees registered through the joint Government of Bangladesh-UNHCR registration exercise

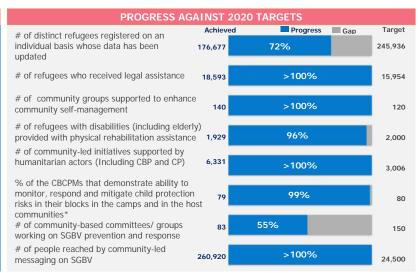
**å** 31



61,486 complaints received under the community-based complaints mechanism

60,081girls and boys benifitting from age, gender and diversity sensitive structured and sustained mental health and psychological support services

2,063 partners, government and UNHCR staff trained on SGBV prevention and response



### **ACHIEVEMENTS (DECEMBER 2020)**

- 13,862 individuals whose records have been updated as part of the joint exercise.
- 146 PoC (Person of concern) with disabilities received specific support.
- 8518 complaints received under the community-based complaints mechanism.
- 1,381 adolescents and youth received services
- 141 partners, government and UNHCR staff have been trained on SGBV prevention and response

## **EDUCATION**

### **KEY FIGURES**

,638 community education nmittee members (CEC) 1.338 teachers recruited, ained and deployed

712 learning facilities



#### **ACHIEVEMENTS (DECEMBER 2020)**

 Due to COVID-19 pandemic the usual learning activities have been suspended Nonetheless, UNHCR worked with the education sector partners to disseminate caregiver-led education guidelines in the camps to support caregivers and parents in facilitating some learning in their homes while the facilities remain closed.

#### **HEALTH & NUTRITION**

improved

# 527,167 primary health care consultations conducted 1,343 community health,

nutrition and psychosocial volunteers 3,310 deliveries conducted

by skilled attendants in health facilities

7,788 specialist mental health consultations provided



#### ACHIEVEMENTS (DECEMBER 2020)

- 65,699 primary health care consultations we provided in health facilities.
- 906 mental health consultations were conducted and 29,999 refugees participated in group psycho-social activities.
- 1,348 new admissions to community management of acute malnutrition programmes reported.

■ Gap

Target

63,915

10,815

Progress

87%

88%

## **OPERATIONAL DASHBOARD: 2020 INDICATORS MONITORING**

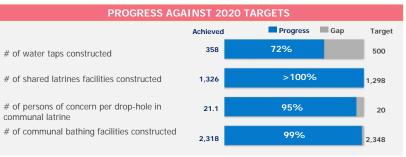
# WASH



**574** Hygiene volunteers

1,326 WASH hygine kits

63,569 tube well and latrine maintenance conducted (repair, renovate, decommission and desludge)



#### ACHIEVEMENTS (DECEMBER 2020)

- 66 WASH facilities have been constructed including, 13 water taps and 53 latrines
- 562 communal bathing facilities were constructed.
- 6,674 WASH facilities were provided with some maintenance, including 1,086 tube wells and 5,588 latrines.

#### SHELTER

## **KEY FIGURES** 21 km of roads and pathways 31 km of drainage

30 km of retaining structures

assistance

constructed

- 16 km of stairs
- 6.5 km of bridges constructed
- 87,795 shelter tie down kits distributed

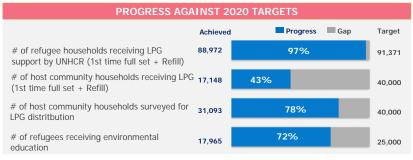
#### **PROGRESS AGAINST 2020 TARGETS** Progress ■ Gap Target # of households provided with shelter 78,196 96% 81,880 # of km of access road and pathway 100% 21 # of transitional shelters constructed >100% 976

## **ACHIEVEMENTS (DECEMBER 2020)**

- 6,494 partial shelter repair and replacement kits distributed.
- 130 transitional shelters have been constructed.
- 25.2 km of infrastructures constructed, including 6.2 km of roads and pathways, 10 km of drainage, 3 km of stairs, 0.7 km of pedestrian bridges and 5 km of retaining structures.

## **ENVIRONMENT & ENERGY**





### **ACHIEVEMENTS (DECEMBER 2020)**

- 195 refugee households received 1st time LPG cylinder while LPG refills were distributed to 73,032 refugee households.
- 13,460 host community households have received LPG refills

## NFI & SITE MANAGEMENT



**KEY FIGURES** 

Elephant Response Team

16 camps managed by site management support agency partners



PROGRESS AGAINST 2020 TARGETS				
	Achieved	Progress	<b>■</b> Gap	Target
# of households receiving core relief items	1,158	77%		1,500
# of reception centre buildings/ structures improved or maintained	1	100%		1
% of camps/ settlements with a camp manager/ administrator	100%	100%		100%
Roles and responsibilities for camp managers and camp service providers have been defined, agreed yes and documented (yes/no)		100%		yes

#### ACHIEVEMENTS (DECEMBER 2020)

- 76,059 households received bathing and laundry soap.
- 5 households received core releif items.
- 435 community led projects identified and implemented by and with the refugee community.
- 250 CiC staff, 152 humanitarians, 49 refugee leaders trained through the capacity sharing initiative.

# SOCIAL COHESION



845 host community and refugee households enrolled for skill development training for ensuring their self-reliance

#### PROGRESS AGAINST 2020 TARGETS Progress Gap Target Achieved # of refugee households are continuing their 8,178 >100% 7.000 livelihood interventions # of host community households benefiting 96% 6.100 from livelihood projects # of host community households benefiting >100% 250 from self-reliance projects # of refugee households benefiting from self->100% 250 reliance projects

#### **ACHIEVEMENTS (DECEMBER 2020)**

- 4,418 new refugee households included to be benefited from 2020 livelihood projects.
- 2,000 host community households have started their livelihood interventions with **UPGP**
- 24 peaceful coexistence project completed

### THANK YOU

UNHCR's humanitarian response in Bangladesh is made possible thanks to the generous support of donors who have contributed unrestricted funding to UNHCR's global operations, and to donors who have generously contributed directly to the UNHCR Bangladesh operations.

In 2020, continued generous support has been received from : Australia, Canada, China, Denmark, the European Union, France, Germany, Ireland, Italy, Japan, the Republic of Korea, the Netherlands, New Zealand, Norway, Sweden, Switzerland, the United Kingdom, and the United States of America.

UNHCR is sincerely grateful for the additional support received from many individuals, foundations, and companies worldwide including: Bill & Melinda Gates Foundation, CERF, Education Cannot Wait, and Thani Bin Abdullah Bin Thani Al-Thani Humanitarian Fund.