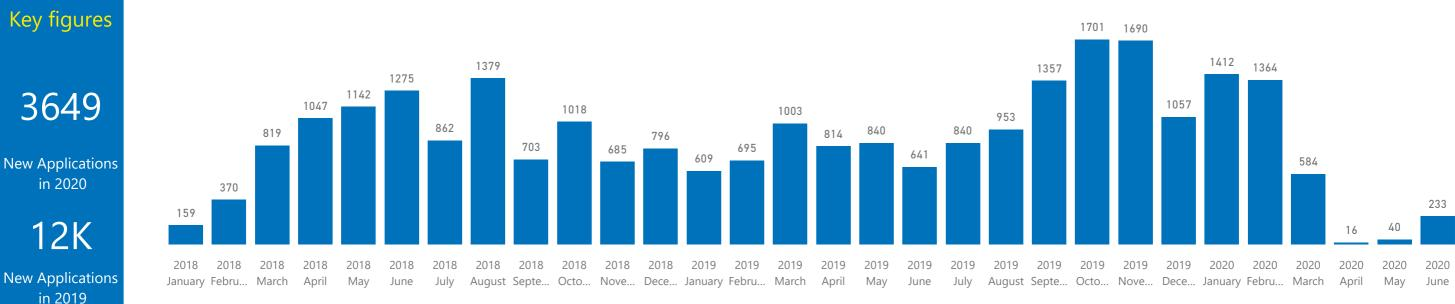
RBE - South Eastern Europe - Asylum Statistics - Summary of key trends observed The UN Refugee Agency

As of 30 June 2020

Monthly applications since 2018

Applications by Year and Month 2018-19-20



Summary of key trends observed

- In June, the number of new arrivals in the region, estimated to 5,222, increased by 137% compared to the previous month (estimated to 2,333), as a result of modifications in COVID-19 restrictions. As the number of COVID-19 infections has increased in the region and restrictions are once again reinforced/applied, the mixed population flow decreased in the second half of **New Applications** June.

> - A total of 233 persons submitted asylum applications this month (compared to 40 in May). Only 14 % of submitted asylum intentions formalized into actual asylum applications.

- In June, 11 new positive first-instance decisions (6 granted refugee status and 5 subsidiary protection status) were handed; So far in 2020, 3,649 asylum applications were lodged. Since January, 13 persons were granted refugee status and 13 persons were granted subsidiary protection status, while 91 other applications were rejected. Since January, 1,610 submissions were Refugees in 2020 closed because applicants absconded the asylum procedure. In May, the authorities in the SEE region resumed asylum procedures, conducting 9 interviews, and 26 in June.

> - 1,026 decisions were still pending as of end of June (9% less than in May). The total number of asylum applications throughout the region indicates a rather limited capacity of the responsible authorities in terms of asylum processing.

- In 2020, 12% (446) of applications have been submitted by adult women and 21% (755) from children, including 99 Unaccompanied and Separated Children (UASC) (13% of the Children in total). The trends in June also indicate a higher percentage of families in total new arrivals than in May 2020.

85 Recognized Refugees in 2018

10K

in 2018

13

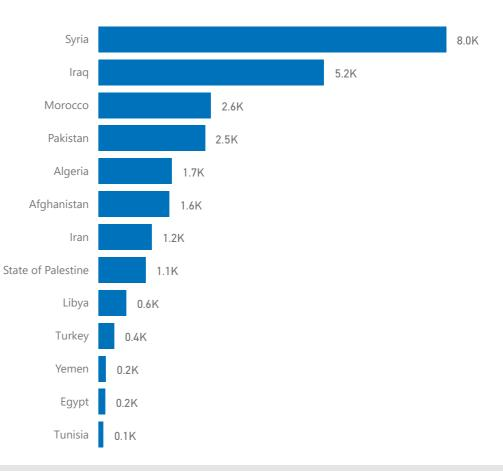
Recognized

51

Recognized

Refugees in 2019

Applications since 2018 by country of origin



Kosovo*: Designations of Kosovo* are without prejudice to positions on status, and are in line with the United Nations Security Council Resolution 1244 (1999). Data source: SEE Regional Asylum Statistics and UNHCR data available at https://popstats.unhcr.org. For further information or any questions concerning this factsheet please contact: Gabriel MATHIEU, mathieu@unhcr.org In most cases, data for this factsheet is provided by country level governmental institutions. Retroactive changes in data may occur.



IHCR **RBE - South Eastern Europe - Asylum Statistics - 2020 Trends Analysis** As of 30 June 2020 The UN Refugee Agency

1367

1150

741

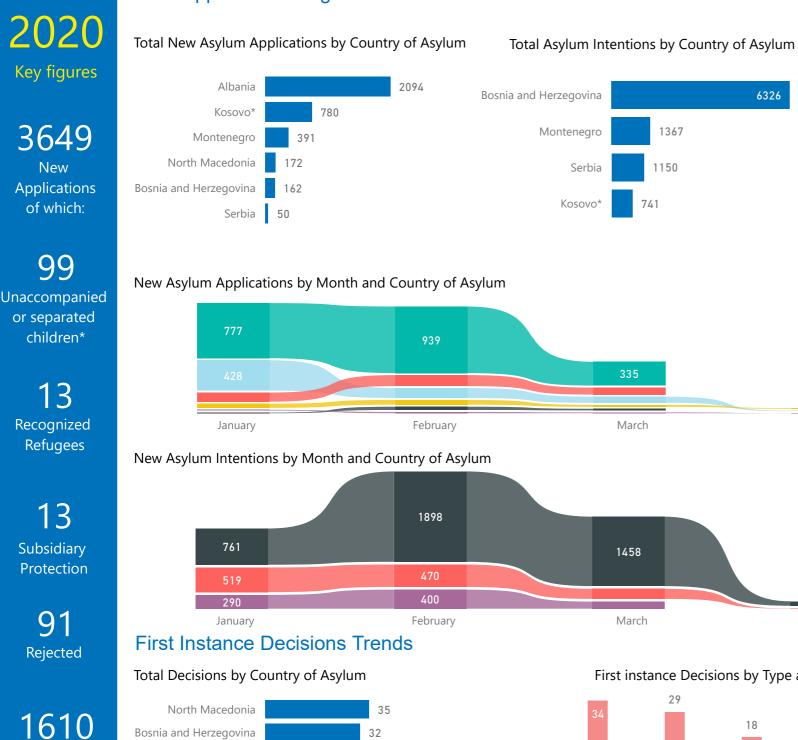
March

1458

March

Serbia

New Applications Regional Trends



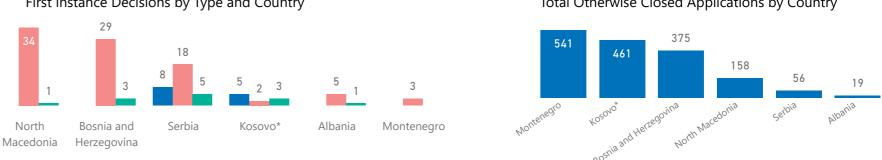
32

31



always available

First instance Decisions by Type and Country



Total New Asylum Applications by Month

16

April

233

June

40

May

May

477

May

584

1412

April

April

6326

1364

January February March

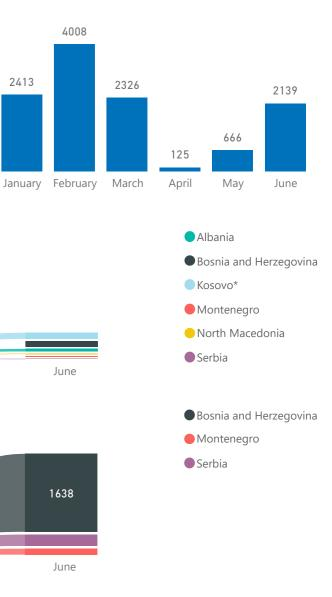
Kosovo*: Designations of Kosovo* are without prejudice to positions on status, and are in line with the United Nations Security Council Resolution 1244 (1999).

North

Data source: SEE Regional Asylum Statistics and UNHCR data available at https://popstats.unhcr.org. For further information or any questions concerning this factsheet please contact: Gabriel Mathieu, mathieu@unhcr.org

Type of decision Refugee Rejected Subsidiary Protection

In most cases, data for this factsheet is provided by country level governmental institutions. Retroactive changes in data may occur.



Total New Asylum Intentions by Month

Total Otherwise Closed Applications by Country

HCR **RBE - South Eastern Europe - Asylum Statistics - Monthly Analysis**

As of 30 June 2020 The UN Refugee Agency

Monthly New Applications



233

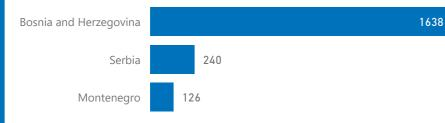
New Applications

29

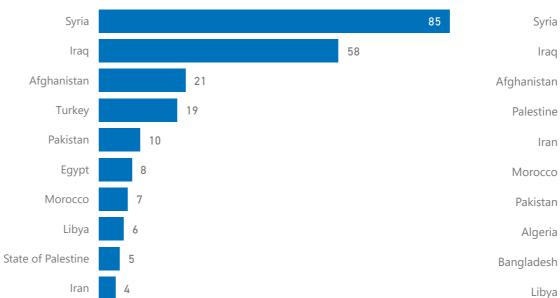
Women

Monthly New Asylum Applications by Country of Asylum				
Kosovo*			87	
Bosnia and Herzegovina			84	
Albania		37		
Montenegro	9			
North Macedonia	9			
Serbia	7			





Monthly New Asylum Applications by Country of Origin (Top 10)



Monthly First Instance Decisions



Unaccompanied

or separated

child(ren)

925

Pending opened

asylum

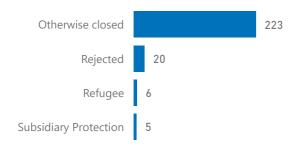
applications

disaggregated

are not always

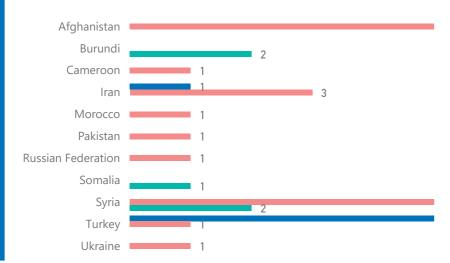
figures by age/gender

Monthly Decisions by Type of Decision



Monthly Type of Decisions by Nationality

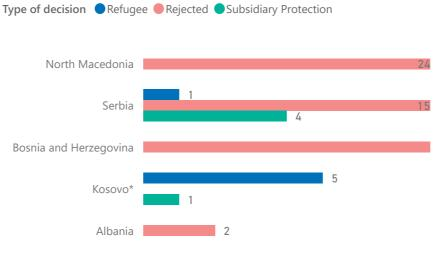
Type of decision Refugee Rejected Subsidiary Protection



Monthly Interviews by Country of Asylum



Monthly Decisions by Country of Asylum and Type of Decision



Kosovo*

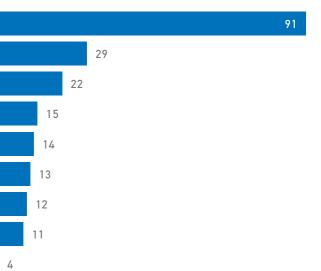
Montenegro Bosnia and He

Total Pending Asylum Applications by Country of Asylum





Monthly Otherwise Closed Applications by Nationality (Top 10)



Average Lenght of Procedure (days) by Country

between application and decision

	116
	150
erzegovina	227

- In most cases, data for this factsheet is provided by country level governmental institutions. Retroactive changes in data may occur.