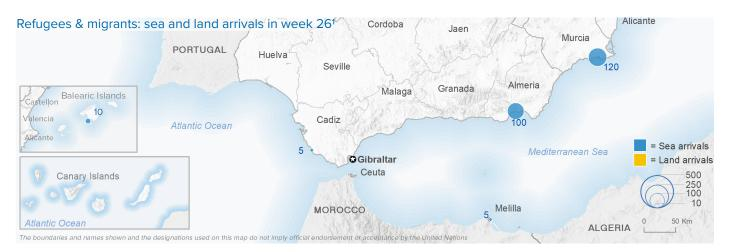


# SPAIN Weekly snapshot - Week 26 (22 - 28 June 2020)

The charts below are based on figures from the Ministry of Interior and UNHCR estimates. All figures are provisional and subject to change



#### **Total Sea and Land**

8,453 Arrivals as of 28 June 2020<sup>2</sup>

Arrivals Week 26 Dif. last week: -36% Dif. 2019: -63%

Avg. daily arrivals Week 261 Dif. 2019: -63%

233 Avg. weekly arrivals in June so far<sup>2</sup> Dif. 2019: -65%

## 7,166 Arrivals as of

28 June 2020<sup>2</sup>

Arrivals Week 26<sup>1</sup> Dif. last week: -37% Dif. 2019: -58%

Sea

Dif. 2019

34 Avg. daily arrivals Week 261 Dif. 2019: -58%

Avg. weekly arrivals in June so far<sup>2</sup> Dif. 2019: -61%

### Land (Ceuta & Melilla)

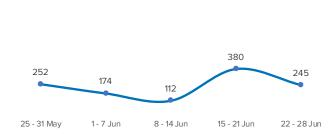
1,287 Arrivals as of 28 June 2020<sup>2</sup> Dif. 2019

Arrivals Week 261 Dif. last week: +250% Dif. 2019: -92%

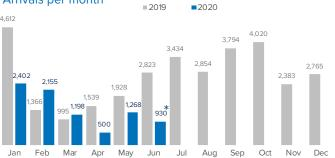
Avg. daily arrivals Week 261 Dif. 2019: -92%

9 Avg. weekly arrivals in June so far<sup>2</sup> Dif. 2019: -90%

#### Sea and land arrivals during the last five weeks<sup>1</sup>

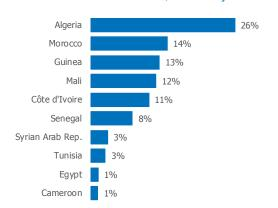


## Arrivals per month<sup>2</sup>

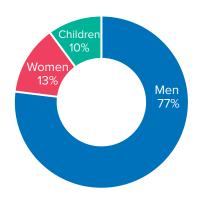


\* as of 28 June

Most common nationalities, Jan - May 2020<sup>2</sup>



### Demographic breakdown, Jan - May 2020<sup>2</sup>



<sup>&</sup>lt;sup>2</sup>Based on figures from the Spanish Ministry of Interior and UNHCR estimates