ActivityInfo report covering January - March 2020





* A collective eviction is the simultaneous eviction of five households or more.

COLLECTIVE?	Yes	< Select 'yes' to only display collective evictions
YEAR	2020	< Use this filter (* means ALL)
QUARTER	Ω1	< Use this filter (* means ALL)

KEY FIGURES	
No. of actual evictions during reporting period	5
Individuals affected by actual evictions	123 (based on actual evictions enacted during reporting period)
Families affected by actual evictions	38 (based on actual evictions enacted during reporting period)
Individuals remaining at risk of eviction	12,103 (based on eviction notices issued during preceding 12 months (1 Apr 2019 - 31 Mar 2020)
No. of new eviction notices during reporting period	35
Individuals affected by new eviction notices	5,371 (based on new eviction notices issued during reporting period)

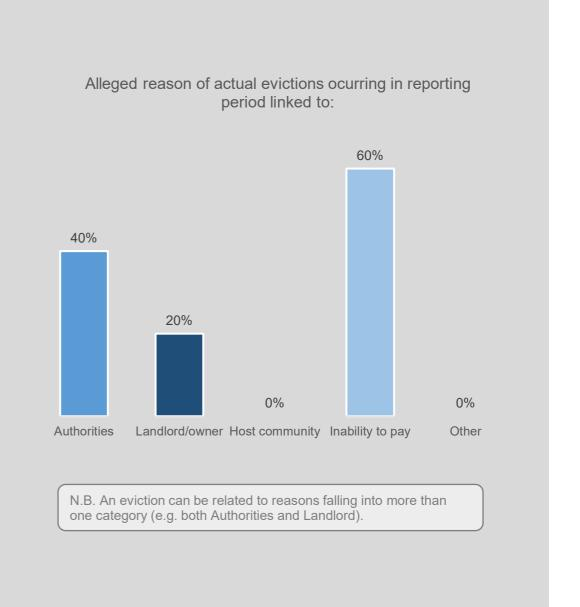
Alleged reason of new eviction notices issued during reporting period N.B. Some eviction notices have multiple alleged reasons; hence, the sum total of the breakdowns below is more than 100%. <u>Authorities</u> 11.4% Authority's order based on security reasons Authority's order based on environmental reasons 11.4% Alleged reason of new eviction notices issued during Municipal Development Plan 0.0% reporting period linked to: **MoIM Directive** 0.0% Not abiding by municipality curfew 2.9% Presence of illegal and/or hard structures 0.0% Authority's order based on security reasons 5.7% Public health/COVID-19 5.7% Landlord/owner Tension with landlord 5.7% Non-compliance with landlord's exploitative conditions 0.0% Owner reappropriating property for alternative/personal use 0.0% Other breach of contract by landlord(s) 0.0% 26% Host community 0.0% Tension with host community Complaints from neighbours 0.0% 11% 0.0% Not abiding by political group's curfew Syrian refugee committed a crime in area 0.0% 6% <u>Inability to pay</u> 0% 28.6% Inability to pay rent Authorities Landlord/owner Host community Inability to pay Other Inability to pay for regularization of residency 0.0% 28.6% Inability to pay taxes N.B. An eviction notice can be related to reasons falling into more Other than one category (e.g. both Authorities and Landlord). Contract expired 0.0% Other breach of contract by tenant(s) 0.0% 0.0% Discrimination (nationality/religion) Structural reasons related to safety 0.0% Lack of legal residency and/or requirement for sponsorship 0.0% Other 0.0% Unknown 11.4%

0.0%

Alleged reason of actual evictions ocurred during reporting period

N.B. Some evictions have multiple alleged reasons; hence, the sum total of the breakdowns below is more than 100%. 0.0% Authority's order based on security reasons Authority's order based on environmental reasons 20.0% 0.0% Municipal Development Plan 0.0% MoIM Directive 20.0% Not abiding by municipality curfew Presence of illegal and/or hard structures 0.0% Public health/COVID-19 20.0% Landlord/owner 20.0% Tension with landlord Non-compliance with landlord's exploitative conditions 0.0% 0.0% Owner reappropriating property for alternative/personal use Other breach of contract by landlord(s) 0.0% Host community Tension with host community 0.0% Complaints from neighbours 0.0% Not abiding by political group's curfew 0.0% Syrian refugee committed a crime in area 0.0% Inability to pay Inability to pay rent 40.0% 0.0% Inability to pay for regularization of residency Inability to pay taxes 20.0% <u>Other</u> Contract expired 0.0% 0.0% Other breach of contract by tenant(s) Discrimination (nationality/religion) 0.0% 0.0% Structural reasons related to safety 0.0% Lack of legal residency and/or requirement for sponsorship 0.0% Other

Unknown



ActivityInfo report covering January - March 2020





* A collective eviction is the simultaneous eviction of five households or more.

Main actors involved in ordering new eviction and/or publicizing eviction notice N.B. Some evictions have multiple actors involved in ordering/publicizing; hence, the sum total of the breakdowns below is more than 100%.

Lebanese Armed Forces (LAF) Internal Security Forces (ISF)

Litani River Authority (LRA)

Municipality officials

Military Intelligence

General Security Office District Commissioner

Governor

Authorities

Mokhtar

Other state agent

Landlord/owner

Landlord

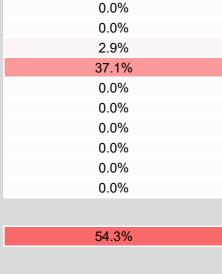
Non-state actor Political party/entity

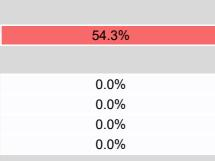
Religious authority

Family member

Other non-state agent

<u>Unknown</u>





0.0%

0.0%

20.0%

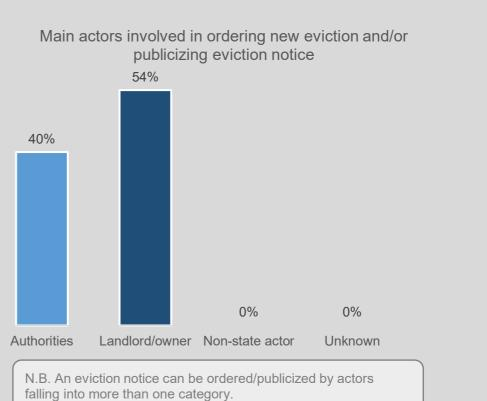
20.0%

40.0%

20.0%

0.0%

0.0%



Main actors involved in implementing actual eviction during reporting period (multi-select)

N.B. Some evictions have multiple implementing actors; hence, the sum total of the breakdowns below can be more than 100%.

Authorities



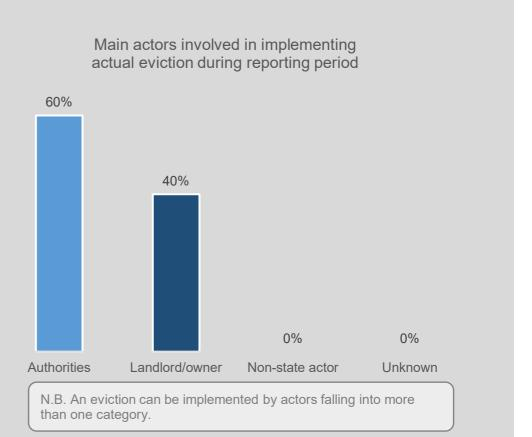
Landlord/owner

Other state agent

Landlord

Non-state actor Political party/entity Religious authority Family member Other non-state agent

0.0% 0.0% 0.0% 40.0% 0.0% 0.0% 0.0% 0.0% 0.0%



Type of housing (at time of actual eviction) (multi-select)

N.B. Some evictions concern multiple types of housing; hence, the sum total of the following % breakdowns is more than 100%.

<u>Residential</u>

Unknown

Apartment/house Concierge's room in residential building

<u>Non-residential</u>

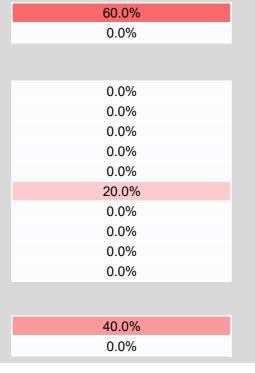
Garage Active construction site Agricultural/engine/pump room Factory

Farm Hotel room School Shop Warehouse Workshop

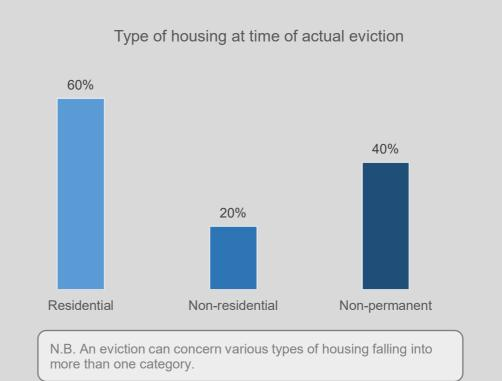
Non-permanent

Tent

Prefab unit



100.0% 0.0% 0.0% 0.0%



Type of property ownership (at time of actual eviction)

N.B.: Some evictions are listed with multiple types of housing; hence, the sum total of the following % breakdowns could be more than 100%.

Private	
Public (municipality)	
Public (state)	
Awkaf (religious)	

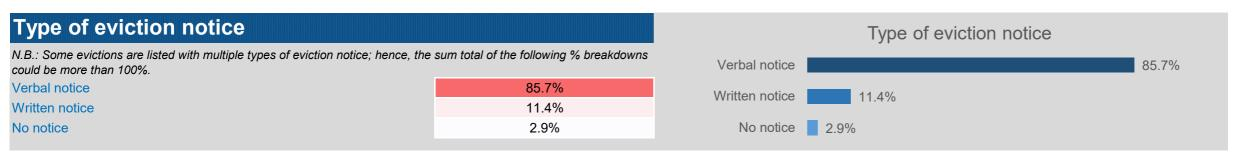
Type of property ownership at time of actual eviction		
	100.0%	
0.0%		
0.0%		
0.0%		
	0.0%	

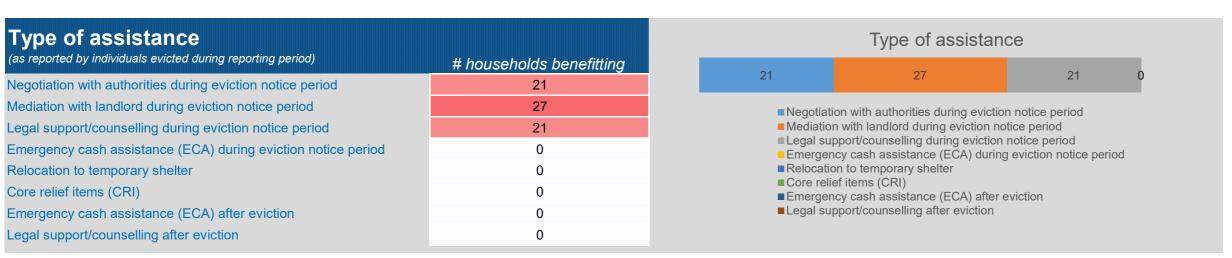
ActivityInfo report covering January - March 2020

* A collective eviction is the simultaneous eviction of five households or more.

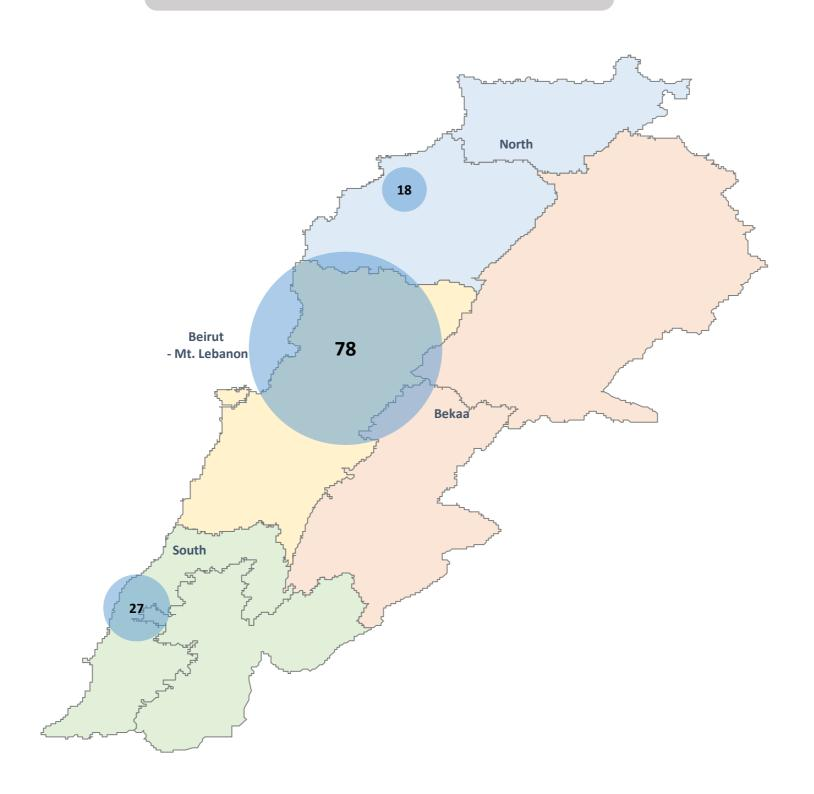








No. of evicted individuals per field area Jan - March 2020

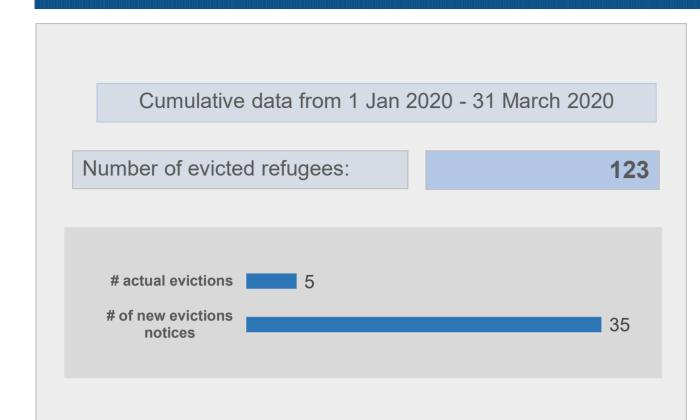


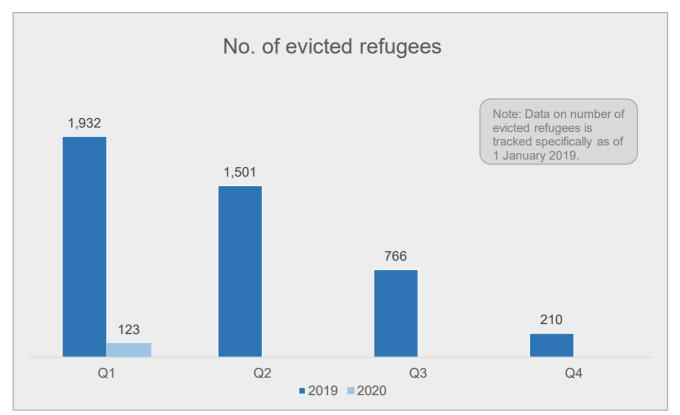
ActivityInfo report covering January 2020 - March 2020

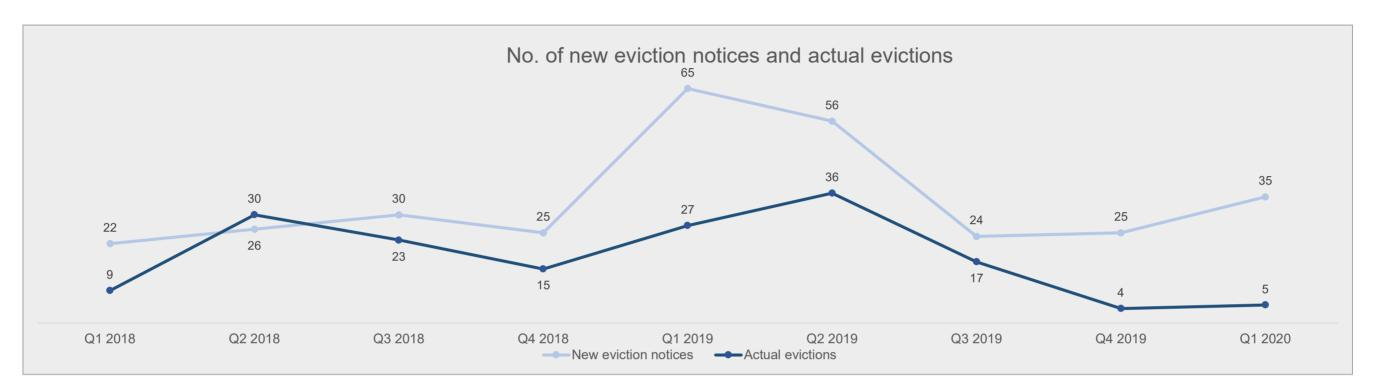


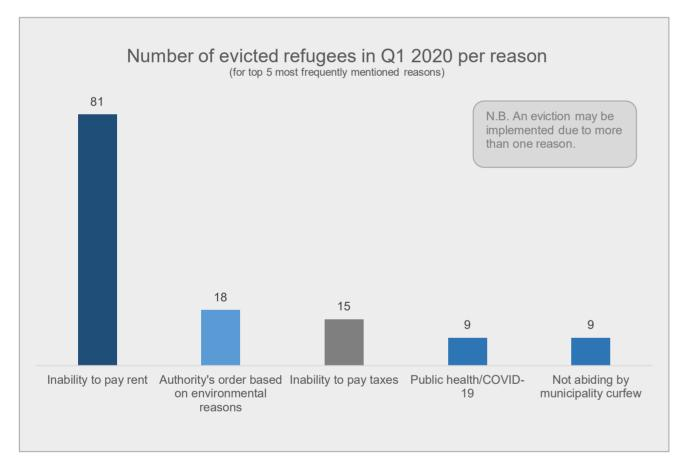


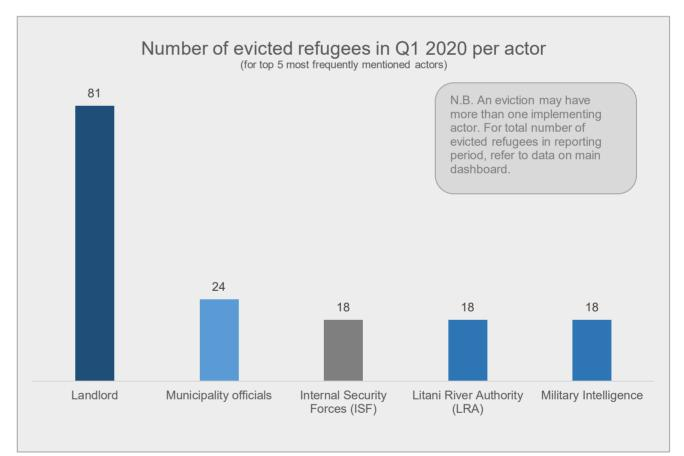
Trends Charts on Collective Evictions

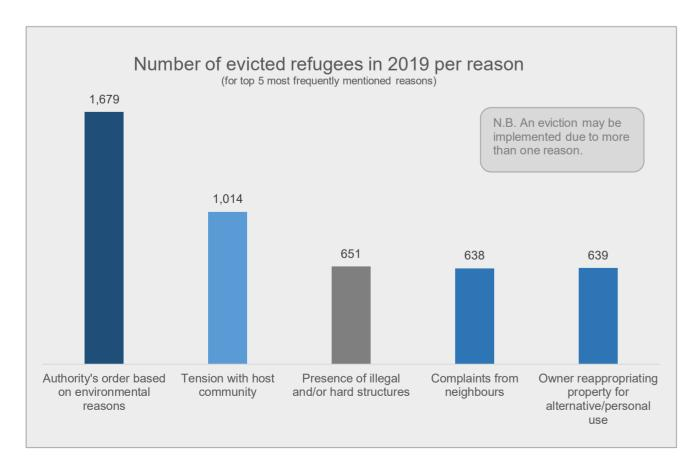


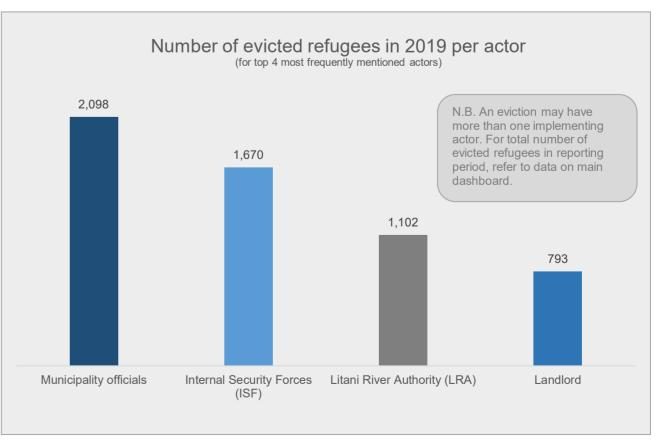












ActivityInfo report covering January 2020 - March 2020





Trends Charts on Collective Evictions

