

SPAIN Weekly snapshot - Week 20 (11 - 17 May 2020)

The charts below are based on figures from the Ministry of Interior and UNHCR estimates. All figures are provisional and subject to change



Total Sea and Land

6,733 Arrivals as of 17 May 2020²

Dif. 2019

190 Arrivals Week 201 Dif. last week: +118%

Dif. 2019: -56%

Avg. daily arrivals Week 201 Dif. 2019: -56%

197 Avg. weekly arrivals in May so far² Dif. 2019: -55% -26%

Arrivals as of

190 Arrivals Week 201 Dif. last week: +118% Dif. 2019: -36%

Sea

Dif. 2019

Avg. daily arrivals Week 201 Dif. 2019: -36%

Avg. weekly arrivals in May so far² Dif. 2019: -36%

Land (Ceuta & Melilla)

1,243 Arrivals as of 17 May 2020²

Dif. 2019

O

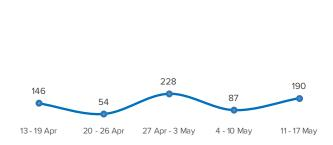
Arrivals Week 201 Dif. last week: -Dif. 2019: -100%

0 Avg. daily arrivals Week 201

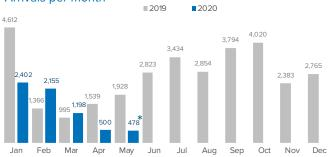
Dif. 2019: -100% 6

Avg. weekly arrivals in May so far² Dif. 2019: -96%

Sea and land arrivals during the last five weeks¹

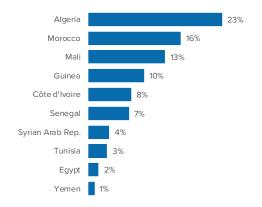


Arrivals per month²



* as of 17 May

Most common nationalities. Jan - Mar 2020²



Demographic breakdown, Jan - Mar 2020²

