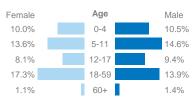




Age, gender composition

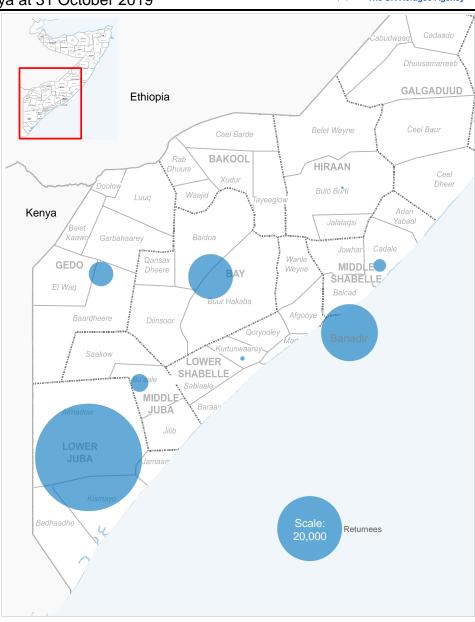


Women and children combined represent 85% of all returnees to date

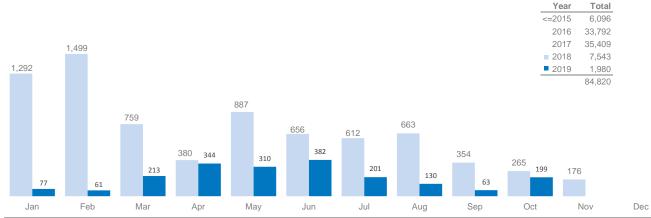
Somali returnees by destination

Banadir 15,395 18% Bay 9,577 11% Gedo 2,922 3% Middle Juba 1,539 2%	Region	Individuals		Percent
Bay 9,577 11% Gedo 2,922 3% Middle Juba 1,539 2%	Lower Juba		54,372	64%
Gedo 2,922 3% Middle Juba 1,539 2%	Banadir		15,395	18%
Middle Juba 1,539 2%	Bay		9,577	11%
	Gedo		2,922	3%
Middle Shahelle 798 497	Middle Juba		1,539	2%
Wildele Orlabelle 190 1%	Middle Shabelle		798	1%
Lower Shabelle 104 0%	Lower Shabelle		104	0%
Hiraan 42 0%	Hiraan		42	0%
Bari 12 0%	Bari		12	0%
Nugaal 13 0%	Nugaal		13	0%
Woq. Galbeed 18 0%	Woq. Galbeed		18	0%
Other 28 0%	Other		28	0%
TOTAL 84,820 100%	TOTAL		84,820	100%

Data on destinations for returnees from Kenya are generally based on the place of initial return. In the case of arrivals by road convoy in 2017, the final destination declared on arrival is used.



Returnees from Kenya by month



UNHCR is grateful for the generous contributions of donors who have directly contributed to the UNHCR Somalia operation in 2019



Print date: 6 November 2019 Sources:UNHCR Author: UNHCR Somalia Feedback: sommorpmn@unhcr.org