

Government

UN

4

6

the full funding picture for Protection operations in 2019. Many Protection interventions have been funded thus far through internal agency sources, including unearmarked contributions, that are not included in the tracking system. Any such sources of funding will be reflected at years end within the financial tracking system.

MONTHLY REPORT | 2019

of the funding

received

84.0

Protection Sector Information Management | nigabim@unhcr.org

Joyce Mutiso, CP SS

Sylvia Opinia, GBV SS opinia@unfpa.org

jmutiso@unicef.org

(A))

UNHCR

GBV



Individuals

reached through Protection Activities

PROTECTION: DASHBOARD

September 2019

MONTHLY TRENDS (Individuals reached)

NA



iiiiii 1,414,651



OVERVIEW BY SUB-SECTOR, WORKING GROUP AND INDICATORS GENERAL PROTECTION Number of vulnerable IDPs, IDP returnees and refugee returnees screened, registered and monitored 1 100 000 | Target 1,016,580 83,420 Number of vulnerable persons provided with protection-based material assistance (solar lanterns, hygiene kits...) 200,000 | Target 13311 186.689 Number of persons referred with follow-up on service provision conducted 50,000 | Target 17,048 32,952 Number of persons provided with legal aid and services (access to justice) 50,000 | Target 7.006 42,994 Number of persons provided with access to legal documentation 500,000 | Target

Number of persons with identified protection needs benefitting from specialized selfreliance activities 150.000 | Target

11,231 138,769 Number of persons provided with training on protection principles 30,000 | Target

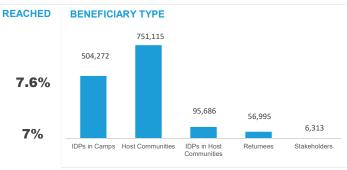
4,389 25,611 Number of persons reached with protection messaging through sensitizations and community-based initiatives N/A | Target

192,361 307,639

HOUSING, LAND & PROPERTY

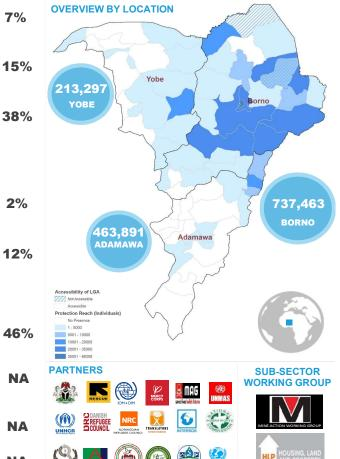
Number of persons receiving legal advice or	housing, land and property rights	50,000 Target
976	49,024	
Number of housing, land and property dispu and security of tenure cases)	tes resolved (including eviction	50,000 Target
6,030	43,970	
	WORKING GROUP	
Number of persons attending mine risk edu	cation	475,000 Target
218,703	256,297	
Number of hazardous areas identified with le	evel of contamination, type	
		N/A Target
-		
Number of of identified hazardous areas cle	ared from the presence	
of explosive hazards		N/A Target

-Number of ERW/ IED incidents reported N/A | Target



34% DEMOGRAPHICS









CHILD PROTECTION

September 2019





iiiii 768,982

reached through Child Protection Activities

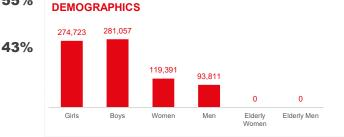
Individuals



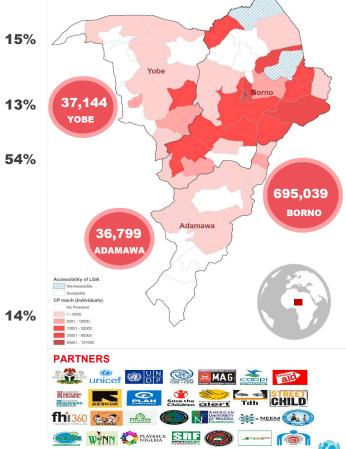
OVERVIEW BY SECTOR, OBJECTIVES AND INDICATORS 1: Conflict-affected children, adolescents and caregivers receive quality protection services, including psycho-social care, life skills and livelihoods support to enhance their resilience to cope with the protracted crisis. Number of children, adolescents and caregivers benefitting from psychosocial, mental health support services and multi-sectoral livelihood support 575,000 | Target 110,445 Number of community members and caregivers of conflict affected children who benefit from child care and child protection information 250,000 | Target 138 529 111.471 Number of children, adolescents and caregivers benefiting from mine-risk education. 475.000 | Target 269,398 2: Children facing protection risks (violence, neglect, abuse and family separation) receive integrated case management and referral to specialised services. Number of children affected by protection risks (family separation, violence, neglect, abuse, etc.) benefitting from follow-up 6.000 | Target 2,959 Number of unaccompanied and separated children reunifed with their families 1.400 | Target 1.197 Number of children affected by protection risks (family separation, violence, neglect, abuse, etc.) placed in alternative care arrangements 6,000 | Target 5.243 Number of children and adolescents affected by protection risks who receive specialized support services 4.000 | Target 1,849 2.151 3: Grave violations against children are monitored and reported; and children and adolescents who have suffered from such violations, including those formerly associated with armed groups or those returning from captivity, are supported to successfully reintegrate into their communities. Number of children and adolescents suffering from grave child rights violations,

including those formerly associated with armed groups or returning from captivity, who benefited from socio-economic assistance to successfully reintegrate into their communities.

	10,000 Targer
1,402	8,598











GENDER-BASED VIOLENCE

September 2019





Individuals

reached through Gender-Based Violence Activities

******** 847,384

OVERVIEW BY SECTOR, OBJECTIVES AND INDICATORS

1: Improve access to quality lifesaving and well-coordinated GBV services that are responsive to the needs, rights and dignity of survivors and those at risk

Number of persons benefitting from training/capacity building initiatives to improve quality of service provision

		1,500 Target	
1,14	1	359	7
Number of beneficiaries reached through provision of multi-sectorial specialized GBV response services 209,441 Target		209,441 Target	
93,365	116,076		4
Percentage of functional GBV referral pathways in place that includes multi-			

 sectoral services for GBV survivors
 100% | Target

 46%
 54%

Number of persons involved in and accessing information about availability of support services, referrals and reporting

200,000 | Target

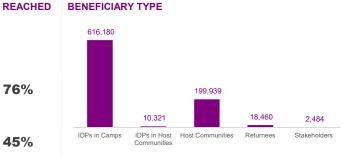
2: Strengthen community resilience, reintegration and systems that promote accountability for GBV/SEA and gender equality

Number of persons benefiting from empowerment, skills-building and

ilveinoods programmes	35,000 Target	
27,411	7,589	78%
		/ -

Number of beneficiaries accessing women-, and girls-, and youthfriendly spaces within the communities $$_{40,000}\|$ Target

	77,739	-	194%
Number of persons benefitting WAFAAG and/or returning fro	g from socio-economic assistance for m captivity	7,000 Target	
		1,000 Talger	500/
437	6,563		53%
Number of persons reached to on GBV principles and prever	hrough sensitization and capacity building ntion		
		805,559 Target	
423,851	381,708		53%
Number persons benefiting fro referral mechanisms and code	om capacity building on GBV integration includ e of conduct	ing 1,500 Target	
	1,707	-	114%
Percentage of safety audit/mo	pnitoring recommendations implemented	70% Target	
9%	61%		9%
	ubmitting monthly reports demonstrating ethica	al	
incident management, data co	Silcotion & analysis	100% Target	
incident management, data co		100% Target	0%
	·	100% Target	0%
-	mbers reporting improved safety and comfort	100% Target	0%

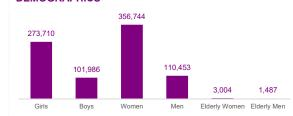


DEMOGRAPHICS

46%

111%

0%



OVERVIEW BY LOCATION

