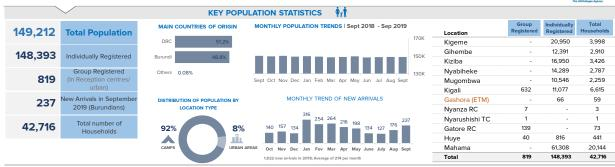
UNHCR Rwanda - Monthly Population Statistics

as of 30th September 2019







DEMOGRAPHICS





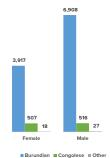
Age (years)	0-4	5-11	12-17	18-59	60+	Total	Percentage
Female	12,375	14,449	10,811	34,700	2,950	75,285	50.7%
Male	12,551	14,808	10,963	32,585	2,201	73,108	49.3%
Total	24,926	29,257	21,774	67,285	5,151	148,393	
	16.8%	19.7%	14.7%	45.3%	3.5%	Average fam	nily size 3.5

COUNTRIES OF ORIGIN

O - 4 y	ears 5 - 11 y		/ears	12 - 17	12 - 17 years		9 years	60+ years	ars	Total	
	М	F	М	F	М	F	М	F	М	iotai	
Angola	2	0	0	0	0	0	4	1	1	0	8
Burundi**	6,438	6,527	6,490	6,902	4,205	4,456	15,473	19,609	1,032	794	71,926
Chad	0	0	0	0	0	1	1	3	0	0	5
DR Congo	5,932	6,021	7,951	7,902	6,605	6,481	19,215	12,921	1,917	1,405	76,350
Eritrea*	1	2	1	2	1	16	4	33	0	0	60
Ethiopia	0	0	0	0	0	0	0	2	0	1	3
Guinea	0	0	0	0	0	0	0	1	0	0	1
Haiti	0	0	0	1	0	0	0	0	0	0	1
Somalia*	1	0	2	1	0	6	2	3	0	1	16
South Sudan	0	1	3	0	0	1	1	5	0	0	11
Sudan*	0	0	0	0	0	2	0	6	0	0	8
Tanzania	1	0	1	0	0	0	0	1	0	0	3
Uganda	0	0	1	0	0	0	0	0	0	0	1
Total	12,375	12,551	14,449	14,808	10,811	10,963	34,700	32,585	2,950	2,201	148,393



URBAN REFUGEES (GENDER AND NATIONALITY)



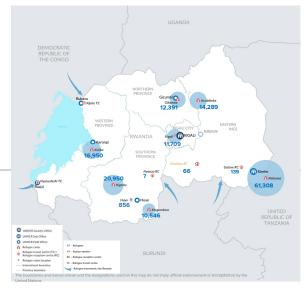
REFUGEES* FROM DEMOCRATIC REP. OF THE CONGO

Areas of origin		
North Kivu	67,424	88.3%
South Kivu	6,697	8.8%
Haut-Katanga	1,303	1.7%
Ituri	147	0.2%
Maniema	126	0.2%
Kasai Oriental	21	0.0%
Mai-Ndombe	11	0.0%
Equateur	8	0.0%
Kongo Central	7	0.0%
Other	606	0.8%
Total	76,350	

REFUGEES* FROM BURUNDI

Areas of origin		
Kirundo	42,033	58.4%
Bujumbura Mairie	11,780	16.4%
Muyinga	8,657	12.0%
Ngozi	941	1.3%
Karuzi	1,313	1.8%
Cibitoke	782	1.1%
Kayanza	839	1.2%
Ruyigi	213	0.3%
Gitega	499	0.7%
Bubanza	302	0.4%
Other	4,567	6.3%
Total	71,926	

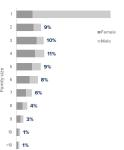
POPULATION DISTRIBUTION BY LOCATION IN RWANDA



SPECIFIC PROTECTION NEEDS

ecific Need		
Child at risk	846	3.8%
Disability	4,316	19.3%
Family unity	535	2.4%
Older person at risk	2,015	9.0%
Serious medical condition	6,420	28.7%
SGBV	968	4.3%
Single parent caregiver	2,560	11.5%
Legal & physical protection r	108	0.5%
Torture	585	2.6%
Unaccompanied or separate	1,977	8.8%
Woman at risk	2,021	9.0%
Total	22,351	

FAMILY SIZE BREAKDOWN



ETM BREAKDOWN BY COO AND GENDER

Country of Origin (ETM)	Female	Male	Total
Eritrea	5	46	51
Somalia	2	5	7
Sudan	0	8	8
Total	7	59	66

Contact : Philip Kibui (E-mail: kibui@unhcr.org / Phone: +250 781 151 656)