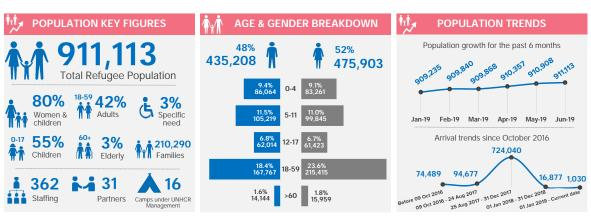


# SITUATION OVERVIEW

Over 741,000 Rohingya refugees have fled violence from Myanmar's Rakhine state since August 2017 and are hosted in Bangladesh. Most of the refugees rely on humanitarian assistance, having left with few possessions and exhausted their financial resources during the journey.

More than 911,000 Rohingya refugee women, men, girls and boys are hosted in Cox's Bazar District, including 34,172 registered refugees who arrived in the 1990s (4%); and other unregistered Rohingya refugees who had settled in host communities prior to August 2017. Children make up 55% of the total refugee population and women and girls make up 52%. One in three refugee families have at least one easily identifiable protection vulnerability. Whilst the pace of arrivals has decreased, refugees continue to arrive in Bangladesh, as of end of June 2019.

The dashboard monitor the monthly achievements of selected indicators from the 2019 country operation plan for each strategic area of activity with cumulative key figures and monthly highlights.



# PROTECTION

#### (FY FIGURES

#### <sup>1</sup> refugees have 374,271 rticipated in the joint Government of Bangladesh-UNHCR registration exercise 9,337 refugees and

community leaders attended awareness raising sessions 26,338 complaints received under the community-based

complaints mechanism 6,294 refugees with specific needs identified receiving support (non-cash)

8,886 adolescents and youth received services, including life skills, hands on skills and resilience activities

1,549 partners, government and UNHCR staff trained on SGBV prevention and response

# EDUCATION

KEY FIGURES	

62,070 children accessing education

1,257 teachers recruited, trained and deployed

1,630 learning spaces established

**KEY FIGURES** 

consultations conducted

skilled attendant in health

consultations provided

All Indicators are based on 2019 UNHCR operation plan

1,282 specialist mental health

facilities

P

PROGRESS AGAINST 2019 TARGETS					
	Achiev	ed Progress	Gap Target		
# of refugees registered on individual basis who's data have been updated	374,271	41%	912,000		
# of refugees receiving legal assistance	4,667	>100%	2,000		
# of community groups supported (Community self-management)	57	>100%	45		
# of refugees with disabilities receiving specific support	444 <sup>2</sup>	22%	2,000		
# of unaccompanied and separated refugee children identified and documented	1,055	>100%	215		
# of children's committees, groups and other structures that are operational and facilitate children's participation	r 102 <sup>2</sup>	>100%	90		
# of community-based committees/ groups working on SGBV prevention and response	6	67%	9		
# of reported SGBV incidents for which survivors receive psychosocial counselling	2,420	61%	4,000		
<sup>2</sup> Child protection indicator has being revised during	g mid-year	review, with consideration	of effective facilitation		

Gap

Target

Target

24

6.000

10.0

12.214

#### PROGRESS AGAINST 2019 TARGETS Progress Achieved

# of children enrolled in primary and early childhood education	56,611	95%	59,640
# of students enrolled in lower secondary education and youth lifelong learning program	5,459	48%	11,480
# of educational facilities constructed or improved	426	93%	458

## HEALTH & NUTRITION \*% of children aged 6-59 months identified as acutely malnourished

**PROGRESS AGAINST 2019 TARGETS** Achieved Progress Gap 254,657 primary health care # of health facilities 96% 23 equipped/constructed/rehabilitated 1,516 deliveries conducted by # of patients referred to secondary and tertiary 2,441 41%

medical care Prevalence of global acute malnutrition (6-59

months) of new admissions to community management

of acute malnutrition programmes 5.260


Source : UNHCR and UNHCR Partners For more information, contact bgdcoim@unhcr.org or visit: http://data2.unhcr.org/en/situations/myanmar\_refugees

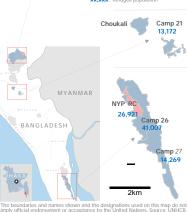
43%

91%

11 0

# **GEOGRAPHIC SITUATION**





### ACHIEVEMENT (JUNE 2019)

- 70,528 refugees participated in the joint Government of Bangladesh-UNHCR registration exercise in this reporting month.
- 1,001 refugees and 420 community leaders attended awareness raising sessions while **101** advocacy interventions for the promotion and protection of refugee rights were made in this reporting
- month. 53 refugees with disabilities received specific support, since May 2019
- 3,116 complaints received under the community-based complaints mechanism and 6 new community groups were supported in this reporting month.
- 1,743 adolescents and youth received services while 102 UASCs were indientified and documented in this reporting month.
- 333 partners, government and UNHCR staff trained on SGBV prevention and response while 301 survivors of SGBV incidents received psychosocial counselling in this reporting month

<sup>3</sup> Persons with Specific Need

### ACHIEVEMENT (JUNE 2019)

- 52,027 children attended primary education in this reporting month.
- 3,984 students attended lower secondary education in this reporting month
- 62,070 students received educational materials in this reporting month.

## ACHIEVEMENT (JUNE 2019)

- 38,575 primary health care consultations and 397 deliveries conducted by skilled attendant in health facilities in this reporting month.
- 228 mental health consultation ocnducted and 7,751 refugees participated in group psycho-social activities in this reporting month.
- 878 new admissions to community management of acute malnutrition programmes reported in this reporting month



WASH	* Cumulative achievement since 2018				
KEY FIGURES	PROGRESS AG	AINST 20	19 TARGETS		ACHIEVEMENT (JUNE 2019)
41,623 WASH facilities assessed during a sweep survey	# of water taps constructed (tube well and tap)*	Achieved 648	43%	Gap Target	<ul> <li>59 WASH facilities constructed in this reporting month, including 25 water taps and 34 latrines.</li> </ul>
61,707 WASH hygiene kits distributed	# of communal sanitary facilities/ latrines constructed * # of refugees per drop-hole in communal	5,595	75% >100%	7,500	<ul> <li>1,020 WASH facilities maintained in this reporting month, including 512 tubes well and 508 latrines.</li> </ul>
7,465 tube well and latrine maintenance conducted (repair, renovate, decommission and desludge)	latrine % of refugees living within 200m of safe access from water point	100%	100%	100%	<ul> <li>14 waste bins and waste pits installed in this reporting month.</li> </ul>
	* Cumulative achievement since 2018 PROGRESS AG		10 TADCETS		ACHIEVEMENT (JUNE 2010)
- 23 kilometers of roads and	PROGRESS AG	AINST 20 Achieved	Progress	Gap Target	ACHIEVEMENT (JUNE 2019) <ul> <li>18.1 kilometers of infrastructures</li> </ul>
pathways, 30 kilometers of drainage, 15 kilometers of retaining structures, 11 kilometers of steps and 1.2 kilometers of bridges constructed	# of shelters assessed for shelter repair and replacement assistance distribution # of housholds provided with shelter repair		82%	65,000	constructed during this reporting month, including 6.9 km of roads and pathways, 0.3 km of bridges, 1 km of steps, 2 km of retaining structures, and 8 km of drainages.
87,304 pre-monsoon shelter tie-down kits distributed	# of kilometers of access road and pathway constructed	17,915 22.6	54%	33,370	<ul> <li>12,395 shelter repair and replacement assistance provided in this reporting month.</li> </ul>
86,126 <sup>*</sup> shelter padlocks provided	# of transitional shelters constructed *	1,481	27%	5,500	<ul> <li>5,996 pre-monsoon shelter tie-down kits distributed in this reporting month.</li> </ul>
<b>ENVIRONMENT &amp; E</b>	NERGY				
KEY FIGURES	PROGRESS AG	AINST 20	19 TARGETS		ACHIEVEMENT (JUNE 2019)
22,514 host community households have been visited during LPG distribution assessment	# of refugee households per month receivin fuel (LPG)	Achieved	Progress 90%	Gap Target	<ul> <li>2,013 households received LPG cylinder while LPG refils were distributed to 69,373 families in this reporting month.</li> </ul>
<b>45</b> conflicts with elephants successfully mitigated by trained ERT* members	# of households per month receiving fuel (CRH) # of host community households per month receiving fuel (LPG)	3,238 606	100% 3%	3,238 20,000	<ul> <li>606 host community households received LPG cylinder while 4,710 host community households were visited during LPG distribution assessment in this reporting month.</li> </ul>
4,109 refugees received	J				

16% 4.109

environmental education # of refugees receiving environmental education

# 🗫 NFI & SITE MANAGEMENT

**KEY FIGURES** 

16 camps managed management suppor partners

83,895 female/me hygiene kits distribut

	PROGRESS AGAINST 2019 TARGETS					
		Achieved	Progress Gap	Target		
by site rt agency	# of households receiving core relief items	1,218	4%	30,000		
n agency	# of reception centre buildings/ structures improved or maintained	1	100%	1		
enstrual ted	% of camps/ settlements with a camp manage administrator	r/ 100%	100%	100%		
	Roles and responsibilities for camp managers and camp service providers have been define agreed and documented (yes/no)	ed, <b>yes</b>	100%	10,000		

#### **ACHIEVEMENT (JUNE 2019)**

education in this reportig month.

25,000

162 households received core relief items during this reporting month.

1,022 refugees received environmental

20,716 female menstrual hygiene kits distributed to women age 12 to 59 year old during this reporting month.

# **B** SOCIAL COHESION



- 2,028 host community households are continuing their livelihood intervention with TUP\* projects
- 3,471 host community and 500 refugee households are continuing theirs livelihood interventions
- 670 host community and refugee households enrolled for skill development training for ensuring their self-reliance



PROGRESS AGAINST 2019 TARGETS Progress Gap Target Achieved # of peaceful coexistence projects completed 60% 15 25 # of host community households benefiting 5.765 96% 6,000 from livelihood projects # of host community households benefiting >100% 363 250 from self-reliance projects # of refugee households benefiting from self-reliance projects >100% 307 250

### ACHIEVEMENT (JUNE 2019)

- 3 peaceful coexistence project completed during this reporting month.
- 610 host community households inititated their livelihood interventions while **2,028** are continuing their livelihood intervention with TUP projets in this reporting month.
- 57 host community and 40 refugee households enrolled for skill development training for ensuring their self-reliance in this reporting month.

# THANK YOU

UNHCR's humanitarian response in Bangladesh is made possible thanks to the generous support of major donors who have contributed unrestricted funding to UNHCR's global operations, and to donors who have generously contributed directly to UNHCR Bangladesh operations.

In 2018 and 2019, support has been received from the people and governments of: Australia, Bangladesh, Canada, Denmark, Estonia, the European Union, France, Germany, Ireland, Italy, Japan, the Republic of Korea, the Netherlands, New Zealand, Norway, Qatar, the Kingdom of Saudi Arabia, Spain, Sweden, Switzerland, Thailand, the United Arab Emirates, the United Kingdom, and the United States of America.

UNHCR is sincerely grateful for the additional support received from many individuals, foundations, and companies worldwide including Bill & Melinda Gates Foundation, the Church of Jesus Christ of Latter-day Saints, Education Cannot Wait, Kuwait Finance House, Qatar Charity, and Thani Bin Abdullah Humanitarian Fund. All Indicators are based on 2019 UNHCR operation plan Source : UNHCR and UNHCR Partners For more information, contact bgdcoim@unhcr.org or visit: http://data2.unhcr.org/en/situations/myanmar\_refugees