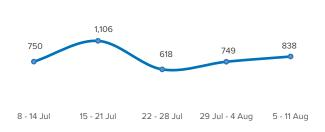


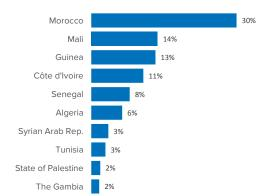


SPAIN Weekly snapshot - Week 32 (5 - 11 Aug 2019) The charts below are based on figures from the Ministry of Interior and UNHCR estimates. All figures are provisional and subject to change Alicante Refugees & migrants: sea and land arrivals in week 321 Cordoba Jaen 65 Murcia PORTUGAL Huelva 15 Seville Almeria Malaga Granada **Balearic Islands** astellor 40 Valencia Cadiz 80 125 Alicant Sea arrivals 95 Mediterranean Sea Land arrivals Gibraltar 10 Ceuta 500 Canary Islands 20 250 100 10 5 Melilla MOROCCO MOROCCO 50 Km Atlantic Ocean ALGERIA ce by the United Natio The boundaries and names shown and the designations used on this map **Total Sea and Land** Sea Land (Ceuta & Melilla) -40% 18,017 -44% 3,519 14.498 -16% Arrivals as of Arrivals as of Dif. 2018 Dif. 2018 Arrivals as of Dif. 2018 11 Aug 2019² 11 Aug 2019² 11 Aug 2019² 838 694 144 Arrivals Week 32¹ Arrivals Week 32¹ Arrivals Week 32¹ Dif. last week: +12% Dif. last week: +6% Dif. last week: +52% Dif. 2018: -47% Dif. 2018: -52% Dif. 2018: +4% 99 21 120 Avg. daily arrivals Week 32¹ Avg. daily arrivals Week 32¹ Avg. daily arrivals Week 32¹ Dif. 2018: -47% Dif. 2018: -52% Dif. 2018: +4% 840 717 123 Avg. weekly arrivals in Aug so far¹ Avg. weekly arrivals in Aug so far¹ Avg. weekly arrivals in Aug so far¹ Dif. 2018: -47% Dif. 2018: -50% Dif. 2018: -12%

Sea and land arrivals during the last five weeks¹



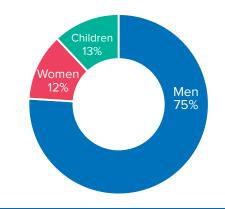
Most common nationalities, Jan - Jul 2019²



Arrivals per month²



Demographic breakdown, Jan - Jul 2019²



UNHCR / Aug 14 2019

Source: UNHCR Spain data portal

¹Proportion of arrivals is based on UNHCR estimates from data collected in the field ²Based on figures from the Spanish Ministry of Interior and UNHCR estimates.