

1.906 children in long term or temporary accommodation

30 April 2019

612* children in RICs 109* children in Protective custody 125* children in Open temporary accommodation facilities

1065* children in **Insecure housing conditions**

*The above numbers include 253 separated children, and 102 pending transfer to long term or temporary accommodation

3817 children in total out of which: **93,8%** Boys **6,2%** Girls **7,4%** <14 years old

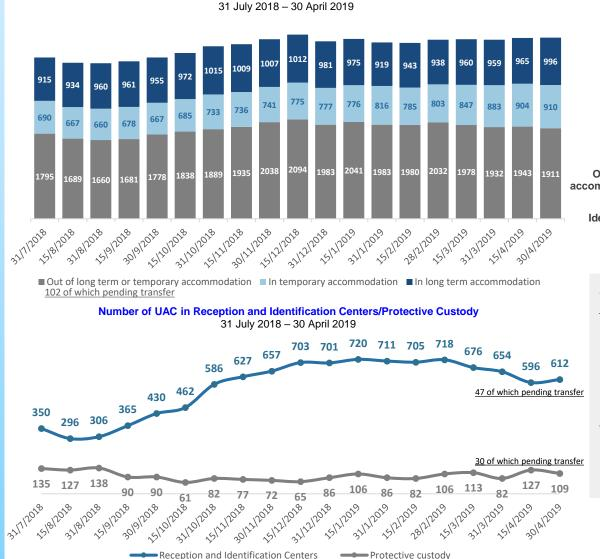
Number of places 1,121 Total number of places in long term accommodation (Shelters/SIL) 960 Total number of places in temporary accommodation (Safe zones/Emergency hotels)

Figures dynamically change and may be adjusted based on verification by EKKA. All figures are based on referrals.

Situation Update: Unaccompanied Children (UAC) in Greece

UAC per accommodation type





accommodation facilities, protective custody and RICs Total: 2752 SIL 26 Shelters 970 Hotels 626 284 Safe zones **Open temporary** 125 accommodation facilities 1 of which pending transfer **Reception and** 612 **Identification Centers** 47 of which pending transfer Protective custody 109 30 of which pending transfer Additionally, 1065 UAC (24 of which

Reported place of stay of children in UAC

accommodation facilities, open

pending transfer have been reported as living in informal/insecure housing conditions such as living temporarily in apartments with others, living in squats, being homeless and moving frequently between different types of accommodation.

The above number includes 137 UAC with no location reported by the referral agent. EKKA is in the process of updating this information.

With support from:

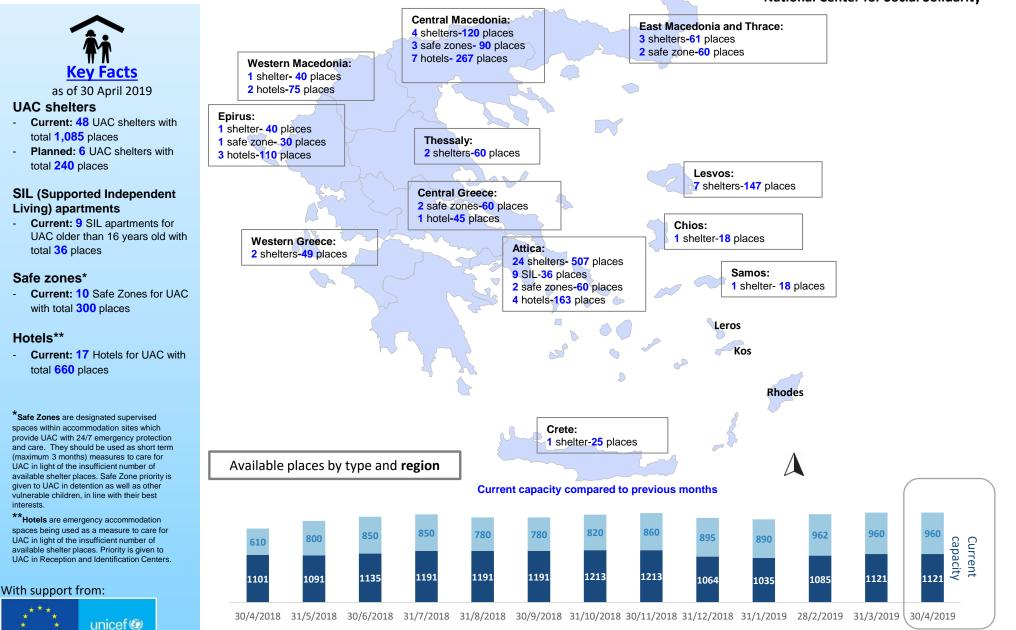


Situation Update: Unaccompanied Children (UAC) in Greece

Number and places of UAC shelters, safe zones and hotels, 30 April 2019

interests





Total Long term places (Shelters/SIL)

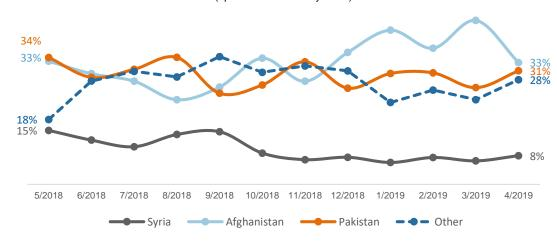
Total temporary places (Safe zones/Hotels)

Situation Update: Unaccompanied Children (UAC) in Greece 30 April 2019

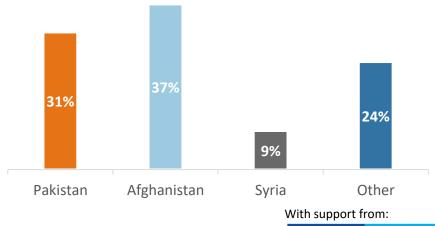


Number of UAC Referrals to EKKA by month (updated on a monthly basis) 2018 2019 723 783 733 663 542 628 525 587 610 508 573 599 524⁵³⁹ 607 536 494 504 489 296 March Mav June August September October November December January February March April May June July August September October November December Januar February April Julv 19,916 Total number of UAC referrals received between January 2016 and April 2019. *Placement issued or referral cancelled upon verification





Estimated UAC population disaggregated by nationality 3817 UAC



unicef 🕲

Referrals processed* per month in 2019 (updated on a monthly basis)