SOMALIA

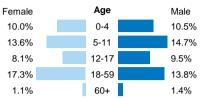
Somali returnees from Kenya at 31 December 2018





refugee returnees (2014 - 2018)

Age, gender composition

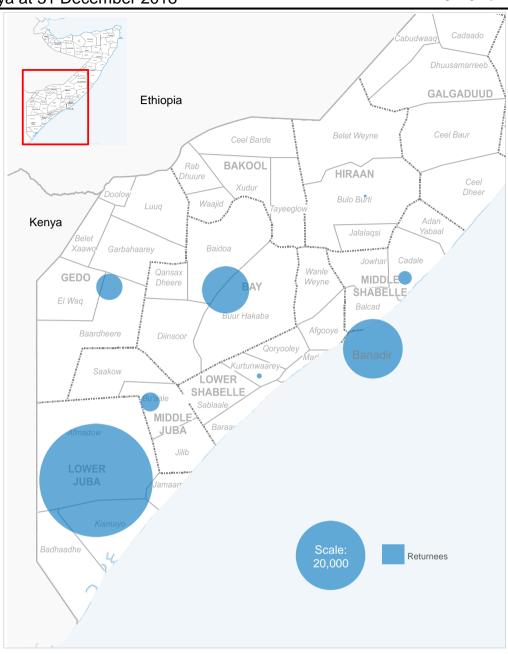


Women and children combined represent 85% of all returnees to date

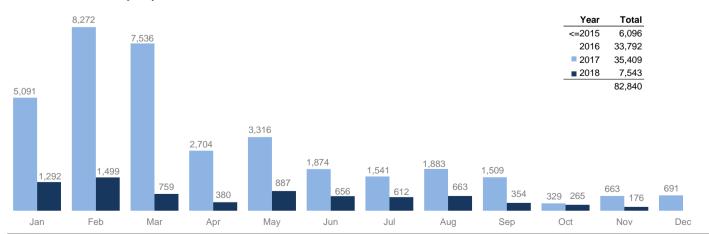
Somali returnees by destination

| Region | Individuals | | Percent |
|-----------------|-------------|--------|---------|
| Lower Juba | | 53,239 | 64% |
| Banadir | | 14,797 | 18% |
| Bay | | 9,318 | 11% |
| Gedo | | 2,922 | 4% |
| Middle Juba | | 1,541 | 2% |
| Middle Shabelle | | 798 | 1% |
| Lower Shabelle | | 117 | 0% |
| Hiraan | | 42 | 0% |
| Bari | | 12 | 0% |
| Nugaal | | 13 | 0% |
| Woq. Galbeed | | 18 | 0% |
| Other | | 23 | 0% |
| TOTAL | | 82,840 | 100% |

Data on destinations for returnees from Kenya are generally based on the place of initial return. In the case of arrivals by road convoy in 2017, the final destination declared on arrival is used.



Returnees from Kenya by month



UNHCR is grateful for the generous contributions of donors who have directly contributed to the UNHCR Somalia operation in 2018



Print date: 16 January 2019 Sources: UNHCR, UNDP Author: UNHCR Somalia Feedback: sommopmn@unhcr.org