(as of 15 October 2018)

Key figures







Partner breakdown

International partners

National partners

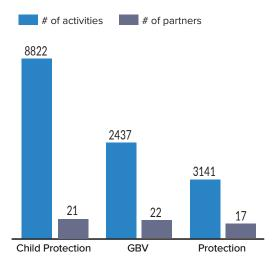
Activity breakdown

12,441

(with secured funding)

Completed activities

of activities and partners per sub-sector



Breakdown of beneficiaries

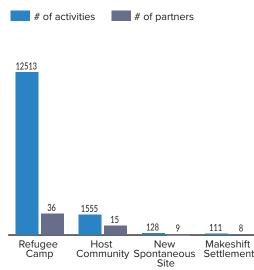
28%

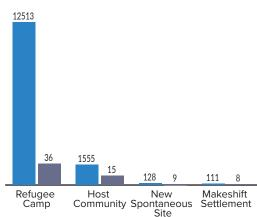
Boys

24% Women

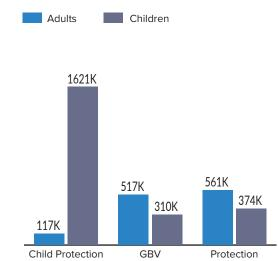
> 10% Men

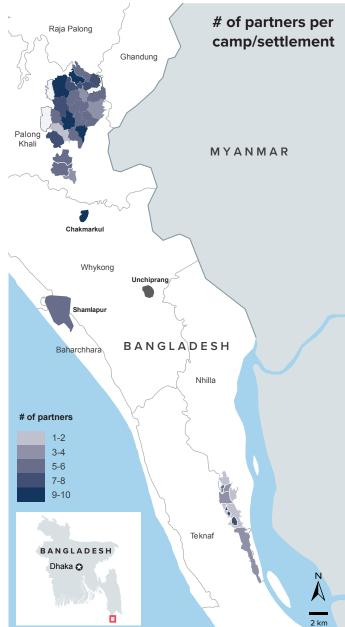
of activities and partners per site





Age of beneficiaries per sub-sector







38%

Girls