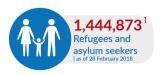


Refugees and asylum seekers by country of origin

276,570











DRC

40,497

37,193

37,015

60%

Children

Urban refugees

Gender breakdown of registered refugees

*Others include refugees from Eritrea, Ethiopia, Rwanda, Sudan and other countries of origin Refugees and asylum seekers demographics¹

Burundi

Somalia

Others*

South Sudan



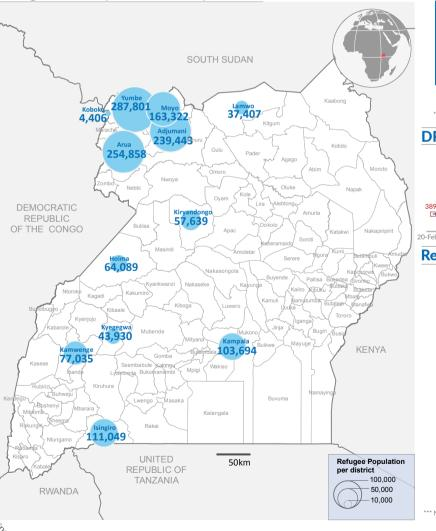
1.053.598

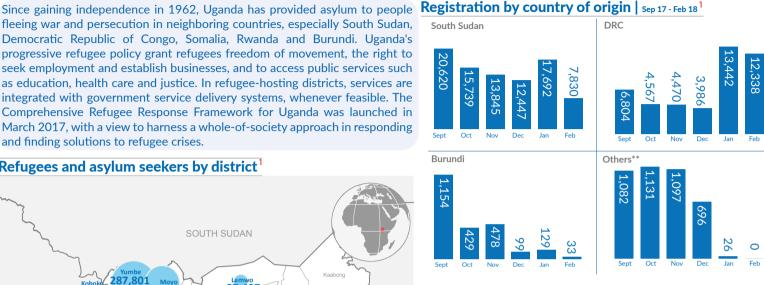
Women and girls

Eldery

fleeing war and persecution in neighboring countries, especially South Sudan, Democratic Republic of Congo, Somalia, Rwanda and Burundi. Uganda's progressive refugee policy grant refugees freedom of movement, the right to seek employment and establish businesses, and to access public services such as education, health care and justice. In refugee-hosting districts, services are integrated with government service delivery systems, whenever feasible. The Comprehensive Refugee Response Framework for Uganda was launched in March 2017, with a view to harness a whole-of-society approach in responding and finding solutions to refugee crises.

Refugees and asylum seekers by district 1

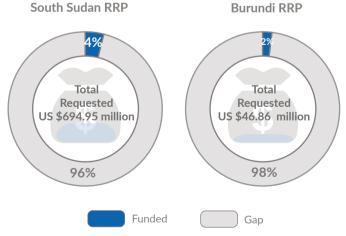




**Others include refugees from Eritrea, Ethiopia, Rwanda, Somalia, Sudan and other countries of origin.







^{***} No RRP for DRC- Total fund requested for DRC situation is US \$205.52 million

^{1.} RIMS biometrically registered and unregistered (OPM) 2. Joint border monitoring with UNHCR, OPM & NGO Partners. The boundaries and names shown and the designations used on this map do not imply official endorsement or acceptance by the United Nations. Source: Author: UNHCR Representation in Uganda Feedback: ugakaimug@unhcr.org - Creation date: 20 Mar 2018 - For more info, please visit: www.ugandarefugees.org - data.unhcr.org