





	Sashpol, Bamyan, Bamyan								
, initiality i	Tome			,	, ,	,		30/09/2012	
HRA Cod	е		08			etion Percenta		100%	
ountry 93	Afgh	anistan Province	9310	Bamyan	District 931001	Bamyan	UN Region	CH Central Highlan	
				HRA In	frastructure				
	02			04		00	1		
the for	-				The states of	AM	anthan -	N	
	4	- Stran			17 A		X		
#		the matter	1.500		ALC: NO	1.200	to a start	A PAR	
A States		1.1 × 1	ast.			Sashpo	1 0	69% - N	
	N P					O		AL	
6	AP-	Carton and		REL		All 1	- (E A L	
54			C.	A CAR			DA AD		
		al y in the	GP2	*		die		CTERS.	
	N Ser	State State			C. vande ste		17-13	H CAN	
and the		Har A S	2. Con		ME YORK		Sold &		
12/14		Jr.	23 4.6			AND OF	COLOR P		
	the state		1		Contra Cal	And the second			
1	and and		24			1 tomas			
SPOL		States - M	St. N	S EN		112			
18			A P		Status	LET .			
52 -		A CA	9 1		Same ne	2502	Cel 1	Contraction of the second	
					-	E	UN CAL		
1935		20m	All and a second		and the	al Da			
SI		The second		1200	Ser Silles	S MA	10 M 21		
						5. 2		2022	
		Z DA			- Court		2761		
1000		C La The A				01/100		12-02	
Legen					SAME	2-1		and the	
	igh Return ructure		-						
50	igh School		d	2		- Wallings	25 -	Card and	
		chool (Mixed)	26	14/200		Nec.	and	1 and the second	
		onon (mixed)	1.			1 States	20	- Fait	
	HC Clinic hura Hall		and the second	A Par		N/X			
	ee Keeping		Die		and the	DAN	Non and		
-	otato Stora (omen. Lat	ges our & Social Affairs Hall			The All		Call	3433	
		eople around Buddha		0	d-fl de	and the	ALL ALL	2	
		electric power		AN	Seller -		P		
	lood wash ridge	(Flood Plain) Aga Khan Ni			mare -	TOV-		Sel BA	
	ulvert		-		- manual		Se Lo	A WORK	
📲 🔷 P	aved road			- Art	Den		AUX	Land M	
🔷 u	naved road	1	har			5		T. Star	
	later pipe s		the second	2013	the seal	111	S	OURCE DATA	
😐 w	ater wells	(Active)				766	Buckey	e imagery supplied	
	/ater wells /ater Dam	(Inactive)		200 0	400 800 1,20	0	Bounda	C, dated Oct 2010. aries supplied by	
					Metres	A DECEMBER OF THE OWNER OWNER OF THE OWNER OWNER OWNER OF THE OWNER OWNER OWNER OWNE OWNER OWNE OWNER OWNE OWNER OWNER OWNE OWNER OWNE OWNE OWNE OWNE OWNE OWNE OWNE OWNE	AGCH	D, dated 2012.	





High Re Commu				Sa	shp	ol, Ban	nyar	n, Ba	amyan			ate generated d / mm / yyyy	
											30/09/2012		
HRA	A Cod	e			08			Comp	letion Percentag	je		100%	
Country	93	Afgh	anistan	Province	9310	Bamyan	District	931001	Bamyan	UN Region	СН	Central Highlands	
1. DEMOGRAPHIC AND SOCIAL PROFILE													

NB: Figures and values in the profile only represent the population surveyed in household survey, not the total Afghanistan population, unless stated otherwise.

<u>Summary</u>

The Sashpol returnee settlement is located approximately 13 km east of Bamyan City, along the main Bamyan-Kabul Road.

Of the 279 households surveyed in Sashpol, 206 (73.8%) were IDP households, 70 (25.1%) were returnee households and three (1.1%) were local community households. The households encompass a combined total of 2,158 individuals with a gender ratio of 1:1.

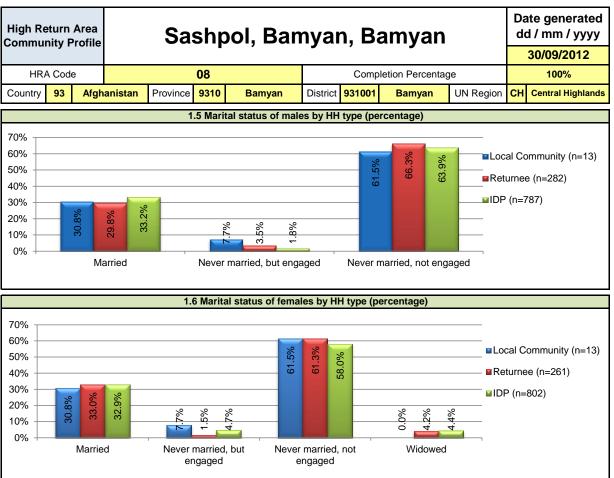
The average household size was revealed by the survey to be 8.7 persons among local community households, 7.8 persons among returnee households and 7.7 persons among IDP households. Children (0-17 years) account for approximately half the average household size across all three groups with a gender ratio of 1:1.

The elderly (aged 60+) were found to constitute 7.7% of local community households, 6.5% of IDP households and 4.4% of returnee households. Approximately 2.6% of the population reported to be widowed with over four times as many widows (n=46) as widowers (n=10).

	1.1 1	ype of h	ousehol	d (HH)				1.2 Hous	ehold siz	ze and co	ompositi	on	
				. ,			Size of	Numbe	r of Hous	seholds	Numbe	er of Indi	viduals
							Household	LC	RET	IDP	LC	RET	IDP
	1.1	%					1 - 3 persons	-	3	13	-	8	35
		25.4	0/				4 - 6 persons	1	23	57	4	119	285
		25.1					7 - 9 persons	1	27	82	9	223	645
	/		· · ·	Local C	ommunii	ty (n=3)	10 - 12 pers	-	14	43	-	151	466
	n=2	79		Returne	e (n=70)		13 - 15 pers	1	3	10	13	42	141
		·		rtoturrt	,0 (II=70)	,	16+ persons	-	-	1	-	-	17
			/ I	IDP (n=	206)		Total	206	26	543	1,589		
73.	8%							nold size	8.7	7.8	7.7		
			/				Average nu	mber of c	hildren (0)-17)/HH	4.3	4.0	4.2
		/					Average number of elderly (60+) / HH 0.7 0.3 % children (0-17) 50.0% 52.1%					0.5	
												54.0%	
									% elde	rly (60+)	7.7%	4.4%	6.5%
	1.3 Age d	istributio	on by HH	type: Ma	ale		1.4 Age distribution by HH type: Female						
84-1-			ge Grou			T - 4 - 1				ge Grou			T - 1 - 1
Male	0-4	5-11	12-17	18-59	60+	Total	Female	0-4	5-11	12-17	18-59	60+	Total
	3	2	2	5	1	13	LC	1	3	2	6	1	13
LC	23.1%	15.4%	15.4%	38.5%	7.7%	100%	LC	7.7%	23.1%	15.4%	46.2%	7.7%	100%
RET	38	54	58	120	12	282	RET	29	53	51	116	12	261
REI	RET 13.5% 19.1% 20.6				4.3%	100%	NE I	11.1%	20.3%	19.5%	44.4%	4.6%	100%
פטו	IDP 120 164	123	321	59	787	IDP	115	191	145	307	44	802	
IDF	15.2%	20.8%	15.6%	40.8%	7.5%	100%	IDF	14.3%	23.8%	18.1%	38.3%	5.5%	100%
Total	161	220	183	446	72	1,082	Total	145	247	198	429	57	1,076
rolar	14.9%			rolai	13.5%	23.0%	18.4%	39.9%	5.3%	100%			













High Return Area Community Profile Sashpol, Bamy							nyar	η, Βa	amyan		de	ate generated d / mm / yyyy 30/09/2012
HRA	A Code	Э			08			Comp	letion Percentag	le		100%
Country	93	Afgh	anistan	Province	9310	Bamyan	District	931001	Bamyan	UN Region	СН	Central Highlands
2. MIGRATION PROFILE												
Summa	ry											

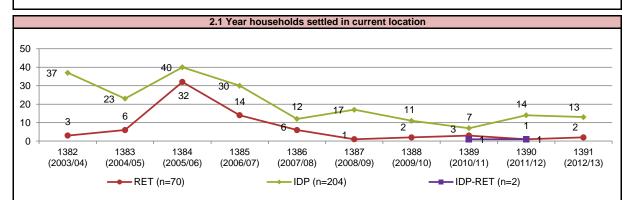
Among the households surveyed, the year 1384 (2005/06) witnessed the largest number of arrivals in the HRA with 40 IDP households and 32 returnee households choosing to settle in Sashpol. Since then, on average, four returnee households per year have chosen to settle in the area. Following the arrival of a further 30 IDP households in 1385 (2006/07), an average of 12 IDP households per year have chosen to settle in the area in subsequent years.

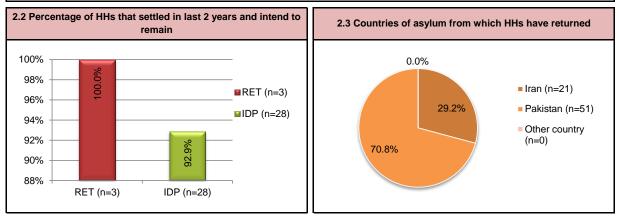
Of returnee and IDP households that have settled in Sashpol in the last two years, all stated that they did so voluntarily. Of these, all returnee households and 92.9% of IDP households stated that they intend to remain in the area.

All returnee households had sought asylum in either Pakistan (70.8%) or Iran (29.2%) with over 80.0% stating that they did so due to harassment/discrimination and for safety reasons due to conflict. More than half also cited economic reasons and over one-third cited family reasons.

Among IDP households, over 70.0% cited harassment/discrimination and safety concerns due to conflict as the main reasons for having fled their districts of origin. Over one-third also cited family reasons and economic reasons as having influenced their decision to move.

Reasons for returning to Afghanistan varied depending upon year of return. Households that returned during the period 1382-1387 (2003/04 - 2008/09) typically cited economic reasons as the main motivation for return. For those households in Sashpol that returned to Afghanistan over the past five years, improved safety and legal difficulties in the country of asylum were cited as the main pull factors.

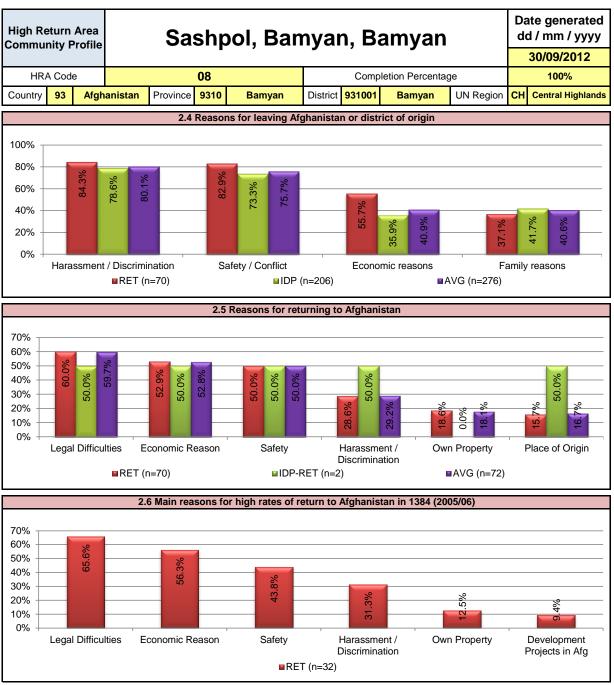
















UNHCR te UN Refigue Aprily		_				
High Return Area Community Profile	Sa	shpol, Bar	nyan, Ba	amyan	I	Date generated dd / mm / yyyy
			1			30/09/2012
HRA Code		08		etion Percenta	-	100%
Country 93 Afgha	nistan Province	9310 Bamyan	District 931001	Bamyan	UN Region	CH Central Highlands
		3. HOUSING S	TATUS PROFILE			
Summary All local community single family homes apartment. Almost a to be wood construct The majority of hou	s with remainin all dwellings we ctions.	g households living re mud-brick or mu	in either sepa d constructions	rate apartm . Similarly, a	ents or in a almost all ro	a shared house o oofs were reported
of IDP households DP households and nouseholds and 14. Survey findings rev nouseholds have a nouseholds and 10	and 33.3% of I d 14.3% of return 1% of IDP hous real that all loca a kitchen locat .2% of IDP hou	ocal community ho rnee households oc seholds occupy thre I community house ted in a separate iseholds stated that 9.7% of IDP house	useholds residi cupy homes wi e-room homes. holds, 78.6% o room within th t their kitchen ta	ng in such th only one f IDP house ne home. <i>J</i> akes up par	dwellings. / room while eholds and A further 1	A further 23.8% c 25.7% of returner 70.0% of returner 8.6% of returner
3.1 Type of	dwelling occupied	by HH type	3.2 Constr	uction materia	al of exterior v	walls by HH type
80% 60% 40% 20% 0% Single Family	Shared House Apa	hared Separate artment Apartment 206) ■AVG (n=279)	100% 99% 98% 97%		Aud Bricks/Mud	
. ,	· · · · · ·	, , ,	. ,	. ,		, , ,
100% 98% 96% 94% 92% ■LC (n=3) ■RET (tion material of roo King Wood (n=70) IDP (n=2	97.6%	100% 80% 60% 40% 20% 0% Kitchen	s Separate in Dwelling	ng facilities b %	Cooking done in the open
3.5 Type of sepa	arate room for kito	hen by HH type	3.6.1	Number of ro	oms occupied	by HH: LC
100% 80% 60% 40%	0.0% 10.2% 8.0%	100.0% 85.7% 90.1%	40% 30% 20% 10%	33.3%	33.3%	33.3%







•	eturn Are nity Profi		Sa	shp	ol, Ban	nyai	n, Ba	amyan			te generated / mm / yyyy
•••				•	•					3	80/09/2012
HRA	HRA Code 08 Completion Percentage								100%		
Country							931001	Bamyan	UN Region	СН	Central Highlands
	3.6.2 Num	ber of ro	ooms occupie	d by Hł	I: RET		3.6.3	Number of roo	oms occupie	d by H	H: IDP
60%	<u>هې</u> ۲۰ 1 Roon		2 Rooms		3 Rooms	60% 50% 40% 30% 20% 10%	%8. č 7. č 1 Room	%5 87 87 2 Rooms	3 Rooms	%8' <u>~</u> 4 Roor	% ⁴ °E ms 5 Rooms
			2 Rooms RET (n=70)		5 1000115				P (n=206)		







High Re Commur				Sashpol, Bamyan, Bamyan								
HRA	A Code	e			08			Comp	letion Percentag	le		100%
Country 93 Afghanistan Province 9310 Bar					Bamyan	District	931001	Bamyan	UN Region	СН	Central Highlands	
4. WATER, ELECTRICITY, FUEL AND SANITATION												

<u>Water:</u> Of the three local community households surveyed, one household has direct access to an open well on site and the remaining two households source their drinking water from hand pumps located, on average, less than a three-minute walk from their homes.

Among returnee households, 74.3% access drinking water from an open body of water located an average of 18 minutes away on foot. Among IDP households, 48.1% source drinking water from an open body of water located approximately 15 minutes away on foot. A further 29.1% of IDP households and 17.1% of returnee households access their drinking water from a piped source located a few minutes' walk from their homes. Open wells and hand pumps are accessible to only a small number of IDP and returnee households surveyed.

Electricity: Of the 279 households surveyed, a total of 251 reported to have had access to an electricity supply in the 30 days prior to being surveyed. Of the 184 IDP households that had access to electricity, 41.3% were supplied by a community generator (hydro) and a further 35.3% had access to solar power. For returnee households, solar power represents the principal source of electricity with 84.4% of households having accessed electricity from this source during the past 30 days. Of the three local community households surveyed, two households accessed electricity via a community generator (hydro) and one household had access to a privately-owned generator.

Fuel: During the winter months, the main sources of heating for both returnee and IDP households are coal/charcoal and firewood. Coal/charcoal represents the main source of heating for 47.1% of returnee households and 31.1% of IDP households. A further 39.8% of IDP households and 38.6% of returnee households rely on firewood for their heating. Bushes, twigs, branches and straw heat the homes of 23.3% of IDP households and 12.9% of returnee households during the winter months.

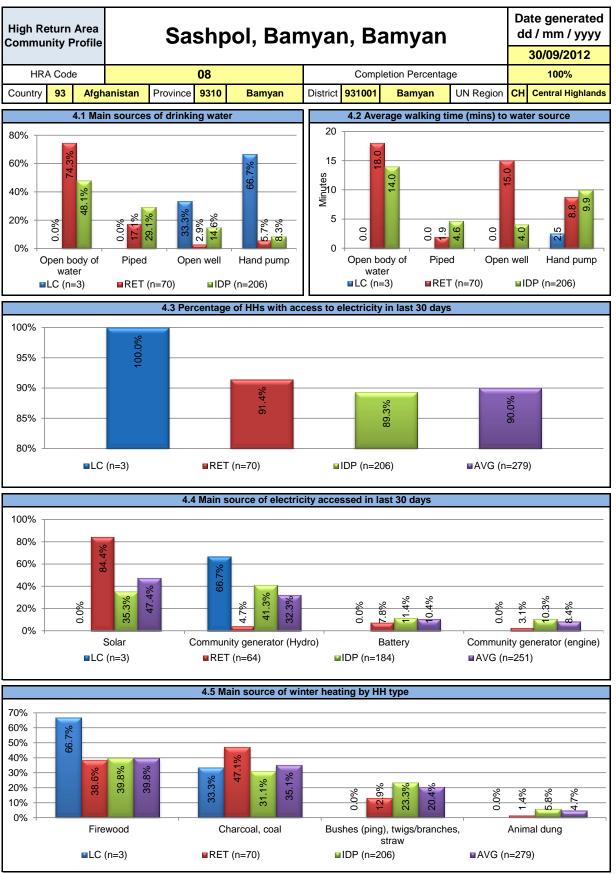
Firewood was revealed to have been the primary source of cooking fuel in the 30 days prior to the survey being conducted for all three local community households and over half of all returnee and IDP households. During the same period, bushes, twigs and branches provided cooking fuel for 34.5% of IDP households and 25.7% of returnee households. A relatively small number of both of these household types identified gas, animal dung or coal/charcoal as their main source of cooking fuel.

<u>Sanitation:</u> All three local community households, 80.0% of returnee households and 68.9% of IDP households surveyed have access to a traditional covered latrine. A small number of returnee and IDP households have access to a dearan, open pit or latrine. A further 24.3% of IDP households and 7.1% of returnee households reported having no access to toilet facilities and, consequently, utilize open fields and bushes for this purpose.

Surveyors took note of whether any garbage or pools of stagnant water were observed in close proximity to the households they interviewed. Half of all returnee households surveyed had some garbage nearby and the remaining half had no garbage in close proximity to the household. With regard to IDP households, 62.1% had some garbage nearby while 31.6% of households were observed to have no garbage near the access to their dwelling. Surveyors also noted that 6.3% of IDP households had a significant amount of garbage near their home. In response to whether any pools of stagnant water were observable nearby, 95.7% of returnee households and 92.2% of IDP households had no stagnant water in close proximity to their homes.















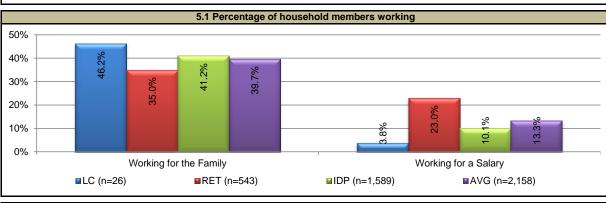


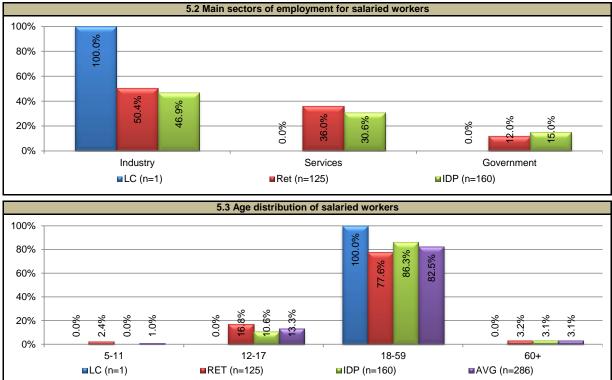
•	High Return Area Community Profile Sashpol, Bamyan, Bamyan										do	te generated I / mm / yyyy 30/09/2012
HR	A Cod	е			08			Comp	letion Percentag	je		100%
Country	ountry 93 Afghanistan Province 9310 Bamyan District						931001	Bamyan	UN Region	СН	Central Highlands	
	5. LABOUR & LIVELIHOODS											

<u>Summary</u>

The survey found that 46.2% of local community members, 41.2% of IDPs and 35.0% of returnees are engaged in work for the family with twice as many females as males engaged in such work. At 23.0%, more returnees than any other community group reported to be working for a salary of which three-quarters are male. The vast majority of those that earn a salary in all three community groups work in industry, the service sector or government sector.

Among the returnee population, three children aged 5-11 years and 21 children aged 12-17 years were reported to be earning a salary. Among IDP residents, 17 children aged 12-17 years were reported to be working outside the family.









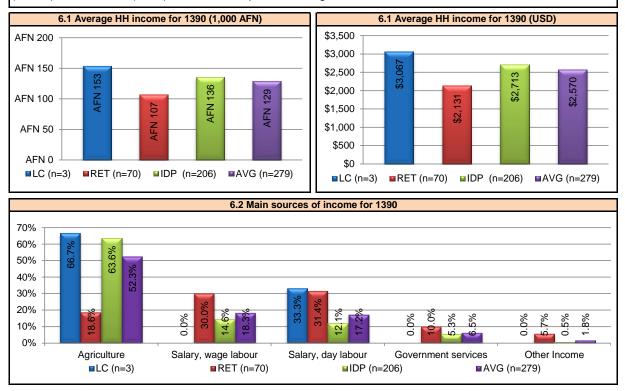
High Re Commu				Sa	shr	ool, Ban	nyaı	η, Β	amyan			ite generated d / mm / yyyy
	,, , .				-	·	•	•	•			30/09/2012
HRA	A Code	e			08			Comp	eletion Percentag	je		100%
Country	93	Afgh	nanistan Province 9310 Bamyan				District	931001	Bamyan	UN Region	СН	Central Highlands
	6. HOUSEHOLD INCOME. DEBT. ASSETS AND EXPENDITURES											

Income: Average household income in 1390 was USD 3,067 among local community households, USD 2,713 among IDP households and USD 2,131 among returnee households. Agriculture was the primary income source for 66.7% of local community households and 63.6% of IDP households, as well as for 18.6% of returnee households for whom day labour (31.4%) and wage labour (30.0%) were more significant income sources.

Average debt levels were reported to be USD 1,457 for IDP households, USD 1,206 for returnee households and USD 120 for local community households.

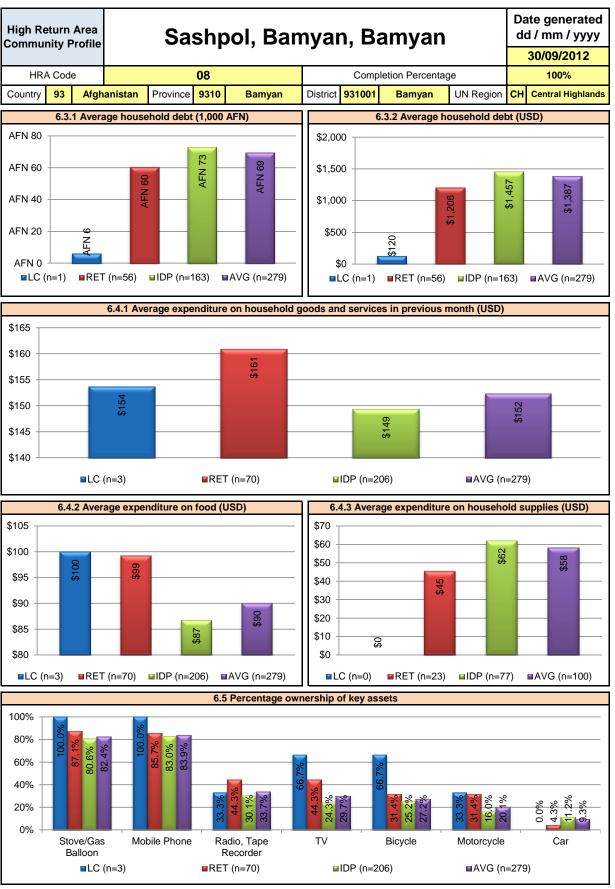
Expenditure: Average household expenditure in the month prior to being surveyed was USD 161 for returnee households, USD 154 for local community households and USD 149 for IDP households. Food supplies constituted the bulk (58.0%-65.0%) of monthly household expenditure for all three groups.

<u>Assets</u>: With regard to ownership of key household assets, all three local community households, 87.1% of returnee households and 80.6% of IDP households own a stove/gas balloon. A mobile telephone is also owned by all three local community households as well as by over four-fifths of returnee and IDP households. Significant proportions in all household types own a radio, television set, bicycle, and motorcycle. Only IDP (11.2%) and returnee (4.3%) households reported owning a car.











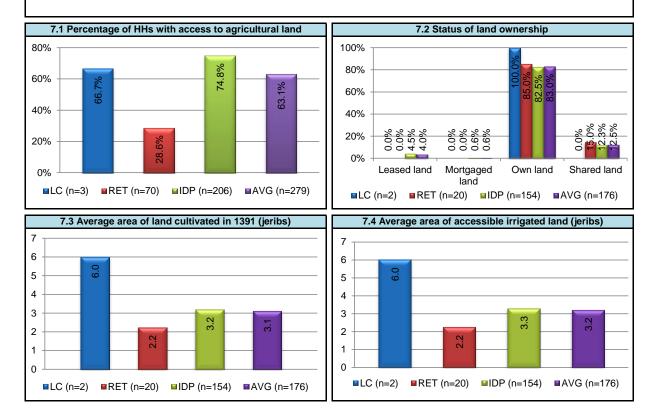


High Return Area Community Profile Sashpol, Bamyan, Bamyan							ite generated I / mm / yyyy					
							30/09/2012					
HRA	A Code	9			08			Comp	eletion Percentag	le		100%
Country	93	Afgh	anistan Province 9310 Bamyan				District	931001	Bamyan	UN Region	СН	Central Highlands

Summary 8 1

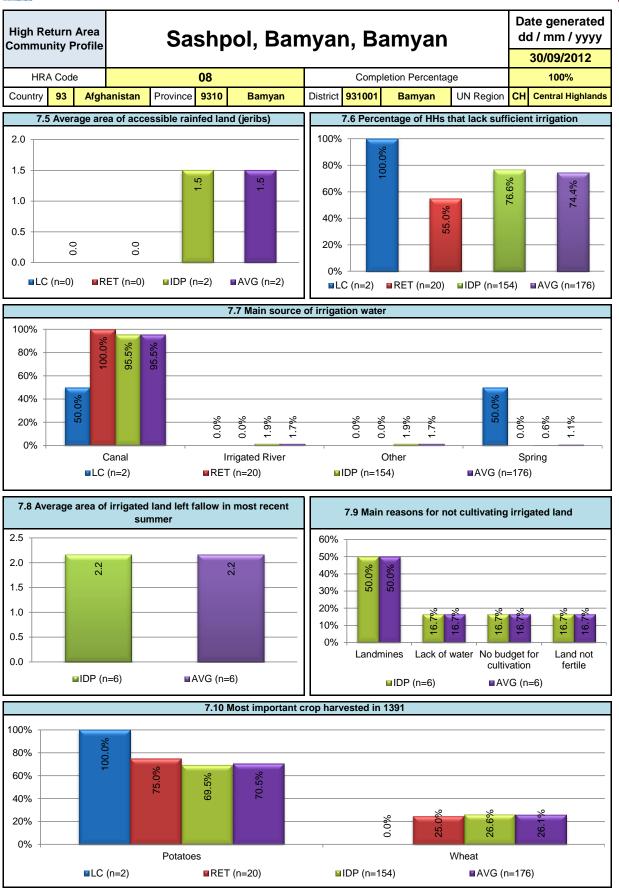
Agriculture: Of surveyed households, 74.8% of IDP households, 66.7% of local community households and 28.6% of returnee households have access to agricultural land. In 1391, on average, 6.0 jeribs of land were cultivated by local community households, 3.2 jeribs by IDP households and 2.2 jeribs by returnee households. Potato was the most important crop for the two local community households surveyed, 75.0% of returnee households and 69.5% of IDP households. Wheat was identified as the second most important crop by the majority in all household types. Two of the three local community households surveyed have access to a garden plot compared with only 27.7% of IDP households and 11.4% of returnee households. A variety of fruit and nuts constitute the bulk of what is grown in these plots by all three groups.

Livestock: Some form of livestock is owned by all three local community households, 80.1% of IDP households and 71.4% of returnee households. Among households that do, all local community households own cows while two-thirds own chickens, sheep, oxen, and donkeys. IDP households (86.7%) were marginally more likely to own donkeys than returnee households (84.0%), while comparable proportions in both groups own chickens, sheep, and goats. However, significantly larger proportions of IDP households own cattle, cows, and oxen than do returnee households.



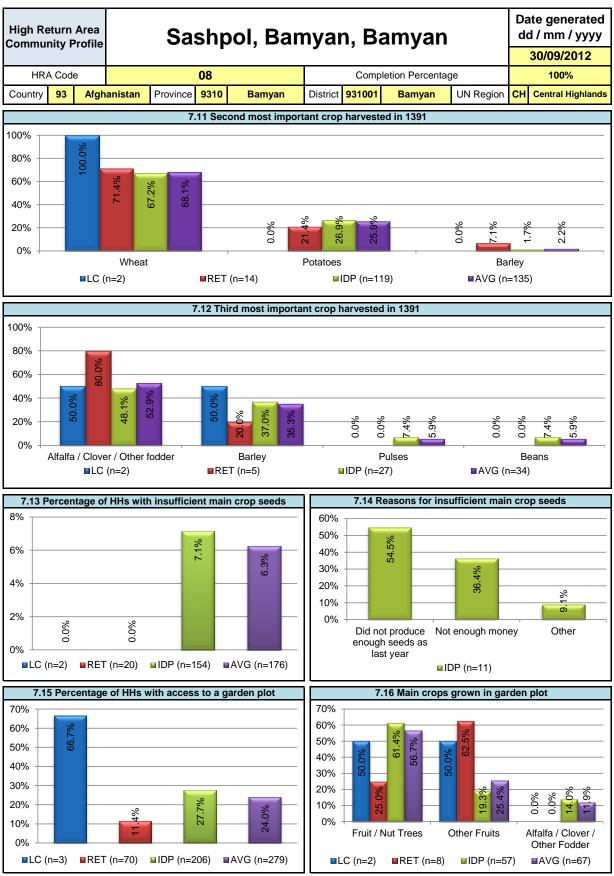






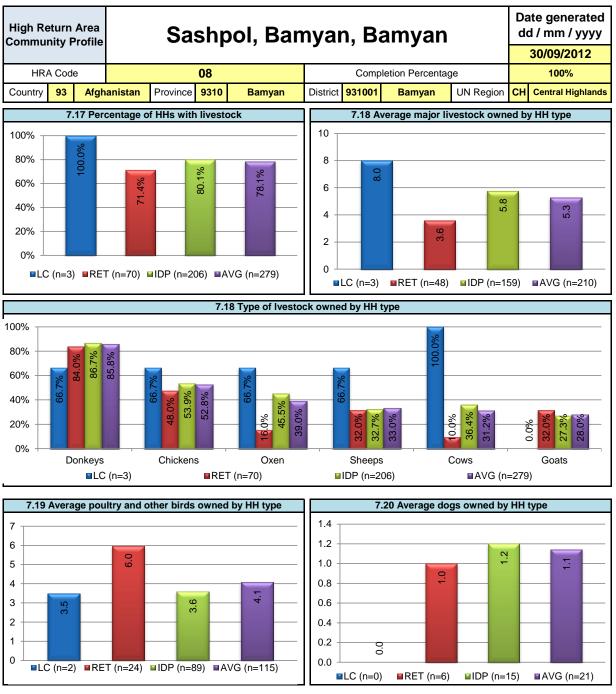






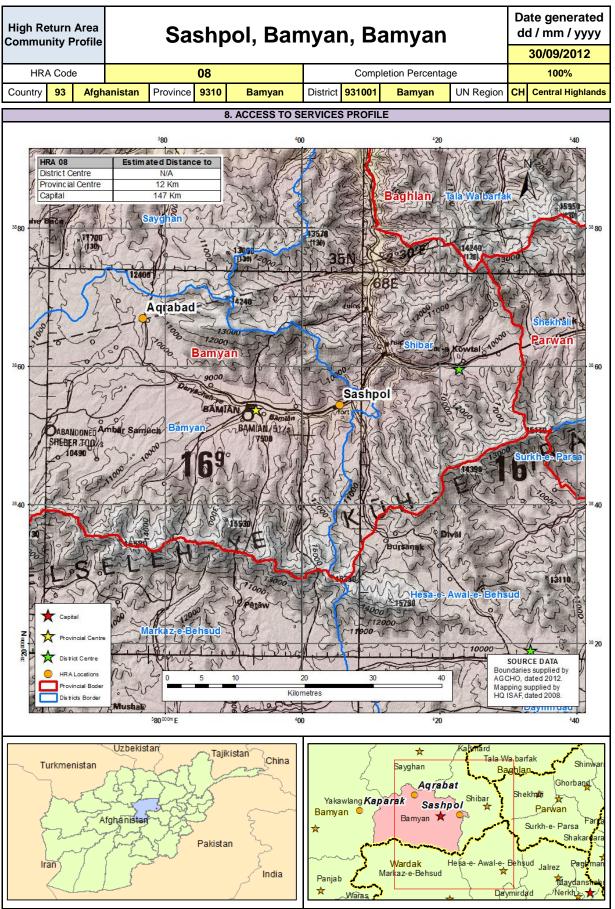
















High Re Commu				Sa	shp	ool, Ban	nyaı	n, Ba	amyan		do	te generated d / mm / yyyy 30/09/2012
HRA	A Code	е			08			Comp	letion Percentag	je		100%
Country	93	Afgh	anistan	Province	9310	Bamyan	District	931001	Bamyan	UN Region	СН	Central Highlands
	8. ACCESS TO SERVICES PROFILE											

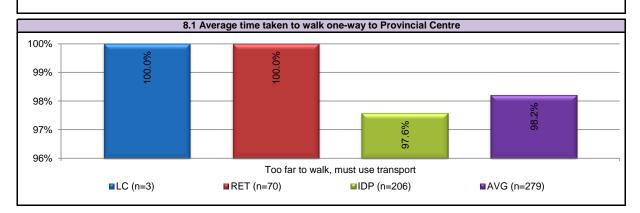
Householders in all three community groups stated that the Provincial Centre is too far to walk to. In the last three months, the main reasons for travelling to the Provincial Centre for IDP and returnee households were to either purchase goods and services or to visit a hospital. The main reasons for local community households were to purchase goods and services or to visit a government office. Moreover, all local community households, over two-thirds (71.4%) of returnee households and almost half (48.5%) of IDP households stated that the nearest police station is 15-60 minutes away on foot.

Two-thirds (66.7%) of local community households and 51.0% IDP households stated that the nearest public health centre is located 15-60 minutes away, while for two-thirds (67.1%) of returnee households it is located less than 15 minutes away. For the vast majority in all three community groups, the nearest private health clinic is either too far to walk to or its location is unknown. The nearest hospital is too far to walk to for all three household types.

Two-thirds (66.7%) of local community households stated that their place of employment is too far to walk and that they must utilize public transport. Over half of returnee (51.4%) and IDP (58.0%) households stated that their place of employment is located less than 15 minutes away.

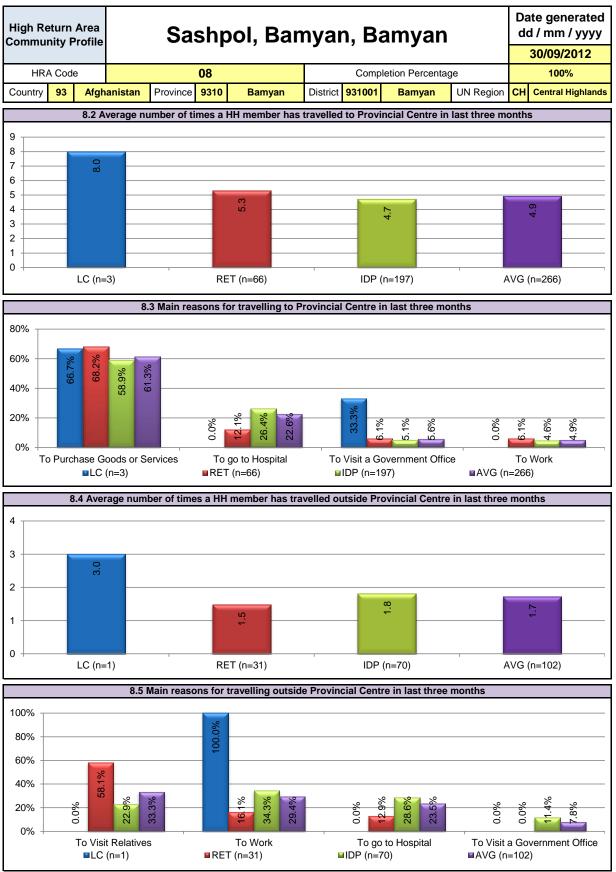
For 78.6% of returnee households, 66.7% of local community households and 56.8% of IDP households, transport can be accessed less than 15 minutes away on foot. For the vast majority of the remainder, access to transport is 15-60 minutes away.

For local community households, the nearest primary, secondary and high schools for both boys and girls are located 15-60 minutes away on foot. Among returnee households, in the region of 70.0% stated that the nearest boys' primary school and high schools for boys and girls are located less than 15 minutes away, and 77.1% stated that the nearest boys' secondary school and primary and secondary schools for girls are also located less than 15 minutes away. Among IDP households, most stated that all school types are located 15-60 minutes away.









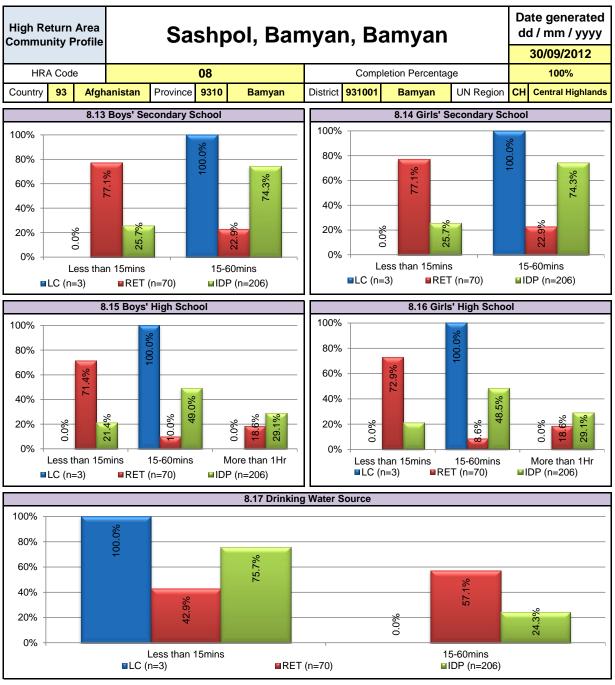
















High Re Commu				Sa	shp	ool, Ban	nyaı	n, Ba	amyan			ite generated d / mm / yyyy
	-						30/09/2012					
HR	A Cod	е			08			Comp	letion Percentag	le		100%
Country	93	Afgh	anistan Province 9310 Bamyan					931001	Bamyan	UN Region	СН	Central Highlands
	9. EDUCATION PROFILE											

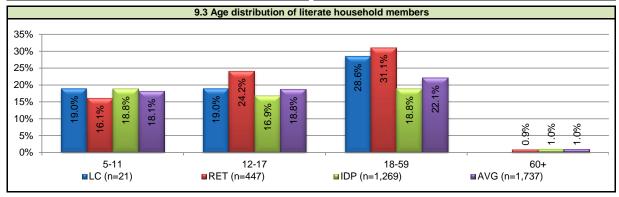
Summary 8 1

Among those aged five years and over, 72.3% of returnees, 66.7% of the local community and 55.6% of IDPs reported to be literate. Of these, 88.9% of local community males, 81.6% of returnee males and 68.8% of IDP males reported to be literate. Similarly, 62.6% of returnee females, 50.0% of local community females and 42.5% of IDP females reported to be literate.

Among adults aged eighteen years and over, 79.5% of returnee males, 75.3% of IDP males and 33.3% of local community males did not achieve any school grade. Similarly, all local community females, 94.6% of IDP females and 92.2% of returnee females had not achieved any school grade.

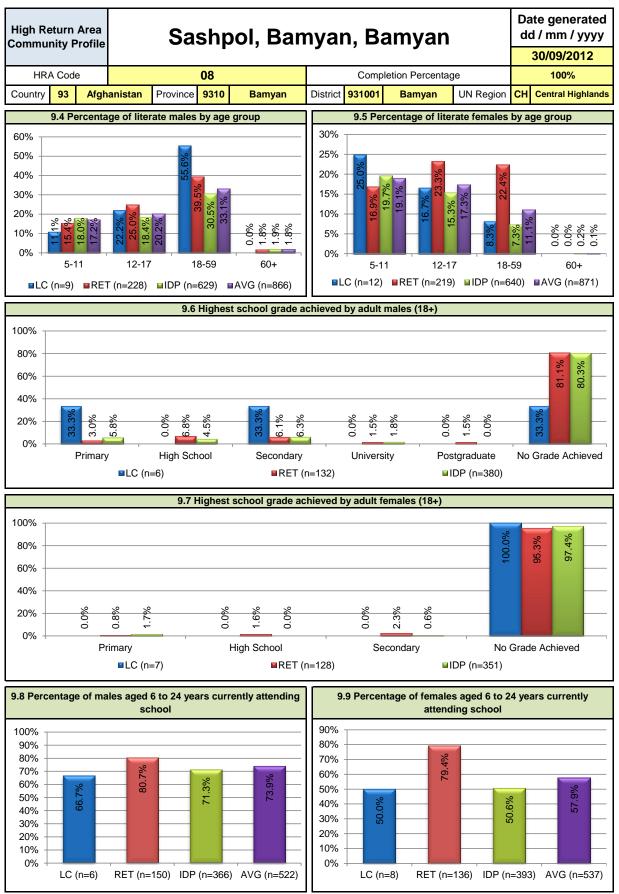
Among males aged 6 to 24 years, 80.7% of returnees, 71.3% of IDPs and 66.7% of local community males reported to be currently attending school. Among females aged 6 to 24 years, 79.4% of returnees, 50.6% of IDP females and 50.0% of local community females reported to be currently attending school. The main reason for not attending school given by those aged 6 to 24 years across all three groups was because the family did not permit them to. A further one-fifth (20.4%) of returnees in this age group were not attending school because they needed to work for the family. Among the local community, one-fifth (20.0%) was not attending because the school did not permit them to.

9.1	Male litera	cy rate with	nin each ag	e group by	y househo	old type	9.	2 Female li	teracy rate	within each type	age grou	p by hous	sehold
	Male		Age Gr	oup		Total		Female		Total			
	Wale	5-11	12-17	18-59	60+	Total		remaie	5-11	12-17	18-59	60+	TOLAI
	Total	1	2	5	1	9		Total	3	2	6	1	12
LC	Yes	1	2	5	0	8	С	Yes	3	2	1	0	6
	%	100.0%	100.0%	100.0%	0.0%	88.9%		%	100.0%	100.0%	16.7%	0.0%	50.0%
	Total	38	58	120	12	228		Total	40	51	116	12	219
REI	Yes	35	57	90	4	186	Ē	Yes	37	51	49	0	137
Ľ.	%	92.1%	98.3%	75.0%	33.3%	81.6%	ш	%	92.5%	100.0%	42.2%	0.0%	62.6%
_	Total	126	123	321	59	629		Total	145	144	307	44	640
IDP	Yes	113	116	192	12	433	DP	Yes	126	98	47	1	272
_	%	89.7%	94.3%	59.8%	20.3%	68.8%	-	%	86.9%	68.1%	15.3%	2.3%	42.5%
	Total	165	183	446	72	866		Total	188	197	429	57	871
ALL	Yes	149	175	287	16	627	ALL	Yes	166	151	97	1	415
4	%	90.3%	95.6%	64.3%	22.2%	72.4%	4	%	88.3%	76.6%	22.6%	1.8%	47.6%



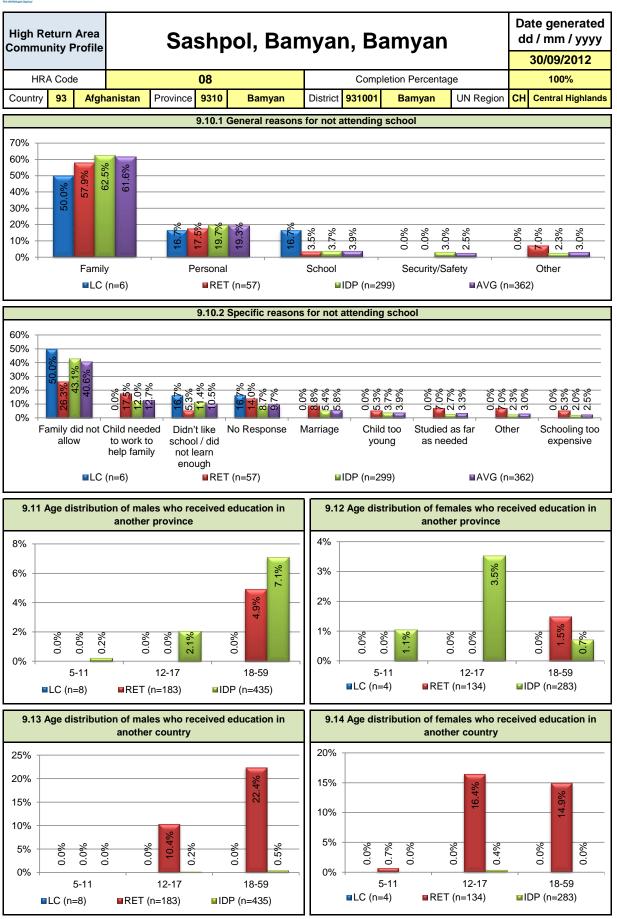














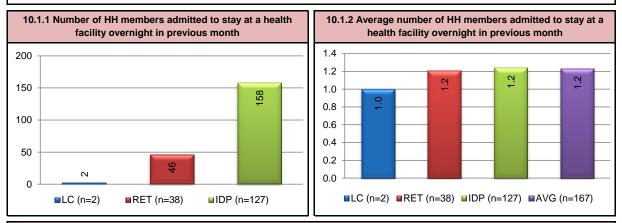


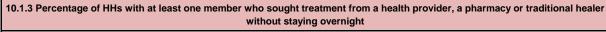
High Re Commu				Sa	shp	ool, Ban	nyaı	n, Ba	amyan		do	te generated d / mm / yyyy 30/09/2012	
												30/09/2012	
HRA	A Code	9			80			Comp	eletion Percentag	je		100%	
Country	93	Afgh	anistan	Province	9310	Bamyan	District	931001	Bamyan	UN Region	СН	Central Highlands	
	10. HEALTH PROFILE												

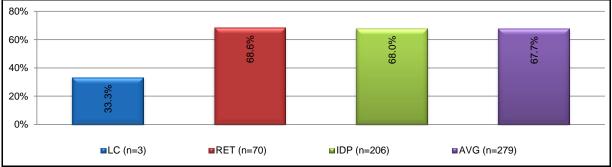
Two-thirds (66.7%) of local community households, 61.7% of IDP households and 54.3% of returnee households had between one and three household members admitted to a health facility as an inpatient over the course of the previous month. Over two-thirds of returnee and IDP households and one-third of local community households also had at least one member receive care from a health provider, a pharmacy or traditional healer without having to stay overnight. The Comprehensive Health Centre was visited most by both returnee and IDP households, followed closely by the Regional Hospital and private healthcare facilities. The most common reasons for seeking medical treatment by returnee households were respiratory problems (16.7%), other communicable diseases (16.7%), other non-communicable diseases (16.7%) and digestive problems (15.4%). For IDP households, the most common reasons were respiratory problems (22.6%), digestive problems (18.4%) and treatment of infections (15.2%).

Of the 543 females aged 13-49 years that were included in the survey, a total of 156 were reported to be married among returnee households (n=37) and IDP households (n=119). Based on this data, the average number of births stands at 4.6 for returnee females and 4.5 for IDP females. Correspondingly, the average number of infant/child deaths is 0.6 for returnee females and 1.0 for IDP females. Of the 146 females aged 13-49 years that have given birth, approximately 74.0% of both returnee and IDP females received antenatal care during their last pregnancy with an average of 4.5 antenatal care visits per mother, and over 70.0% had the assistance of a midwife during delivery.

With regard to children under the age of five, 84.2% of returnee children and 79.3% of IDP children have been registered with the civil authorities. Over the course of the previous month, 89.5% of returnee under-fives and 88.7% of IDP under-fives have received a Vitamin A capsule, and in the region of one quarter has suffered from both diarrhoea and a persistent cough.



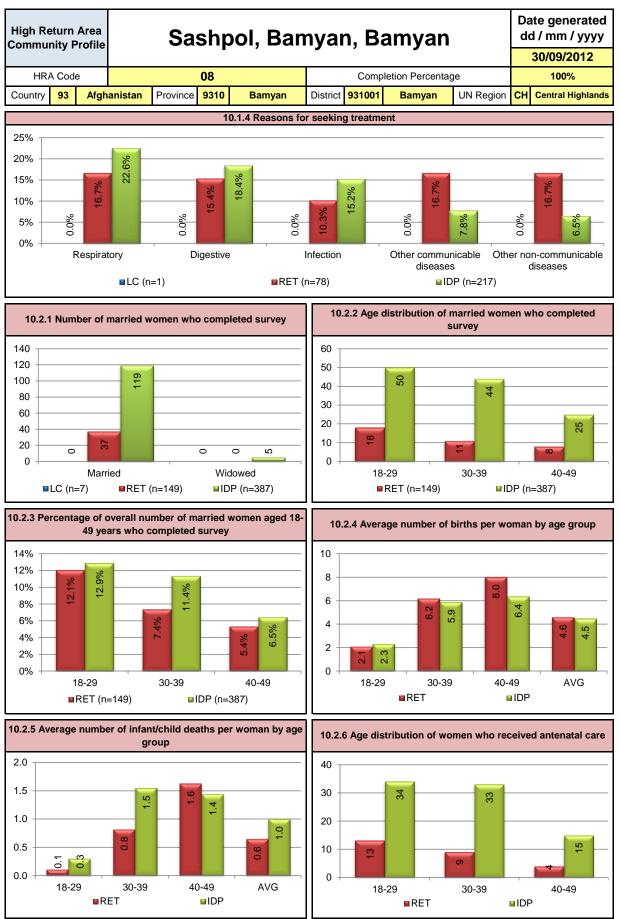








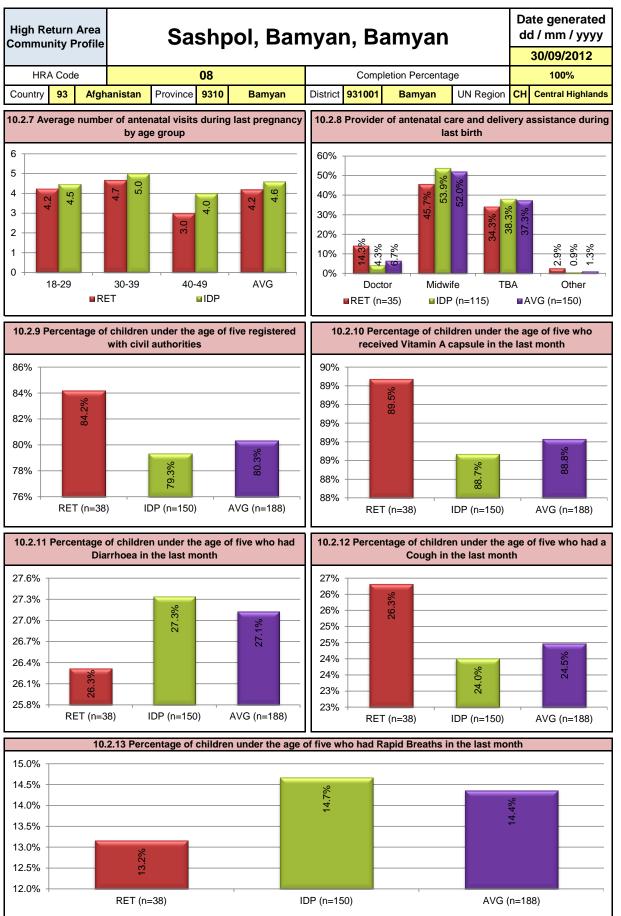
















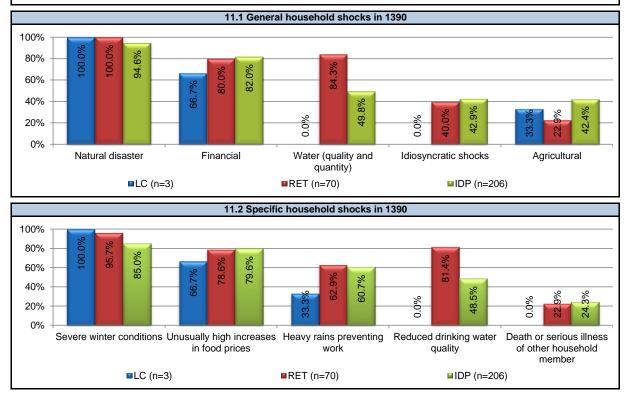


High Re Commur				Sa	shp	ool, Ban	nyaı	п, Ва	amyan			te generated d / mm / yyyy	
	-						_		-			30/09/2012	
HRA	A Code	9			08			Comp	etion Percentag	le		100%	
Country	93	Afgh	anistan	nistan Province 9310 Bamyan District 931001 Bamyan UN Region C								CH Central Highlands	
	11 HOUSEHOLD SHOCKS AND COPING STRATEGIES												

All local community households were affected by severe winter conditions and two-thirds (66.7%) by unusually high increases in food prices. Two-thirds (66.7%) of households responded to these shocks by reducing expenditure and taking loans, credits or mortgages. One-third (33.3%) of households also reduced the quantity and/or quality of food consumption.

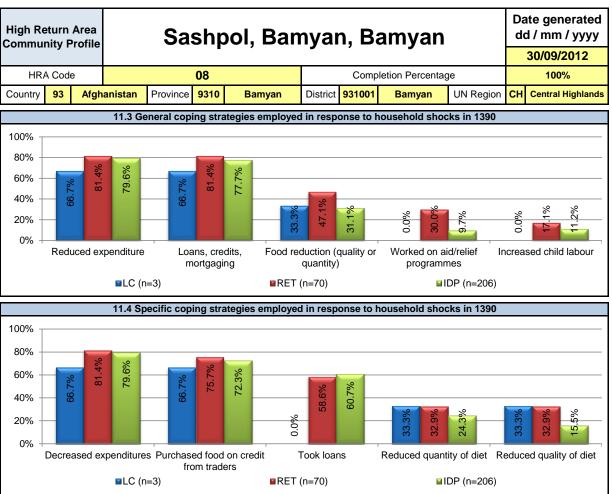
Severe winter conditions affected 95.6% of returnee households. A further 81.4% were affected by reduced drinking water quality, 78.6% by unusually high increases in food prices and 62.9% by heavy rains that prevented work. Over four-fifths (81.4%) of returnee households responded to these shocks by reducing expenditure and taking loans, credits or mortgages. A further 47.1% of households reduced the quantity and/or quality of food consumption, 30.0% worked on aid/relief programmes and 17.1% increased child labour.

Among IDP households, 85.0% were affected by severe winter conditions. A further 79.6% were affected by unusually high increases in food prices, 60.7% by heavy rains that prevented work and 48.5% by reduced drinking water quality. Approximately four-fifths (79.6%) of IDP households responded to these shocks by reducing expenditure, 77.7% responded by taking loans, credits or mortgages, 31.1% reduced the quantity and/or quality of food consumption, 11.2% increased child labour and 9.7% worked on aid/relief programmes.















High Return Area Community Profile Sashpol, Ba							nyaı	n, Ba	amyan		Date generated dd / mm / yyyy 30/09/2012			
HRA	A Code	е			08			Comp	letion Percentag	je		100%		
Country	Afgh	anistan	Province	9310	Bamyan	District	931001	Bamyan	UN Region	СН	Central Highlands			
12. PROTECTION PROFILE														

Summary 3 1

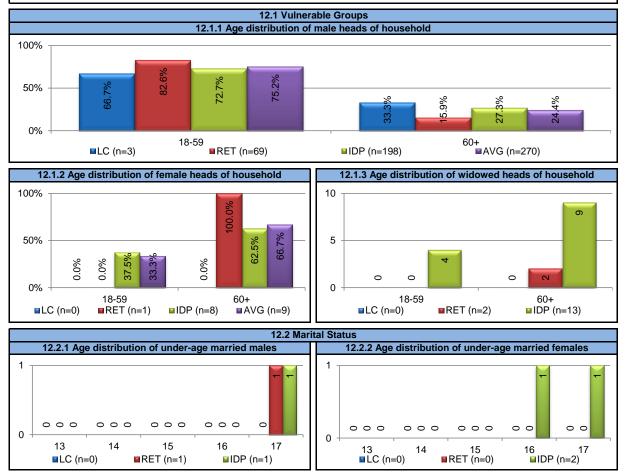
Of the 279 households surveyed, 75.2% had an adult male aged 18-59 years as head of household. The head of household of one returnee household was a male aged 12-17 years, and three IDP households were headed by females aged 18-59 years. A total of 72 households had an elderly (aged 60+) head of household of whom 8.3% were female. Two returnee households and 13 IDP households were headed by a widow or widower.

Two IDP females, one IDP male and one returnee male aged 16-17 years were reported to be married. Among married adults, a total of 56 IDP females and 16 returnee females reported to have been under-18 years of age at the time of marriage and had married at an average age of 15.7 years and 15.5 years respectively.

In the region of 8.0% of both returnee and IDP households contained more than one wife.

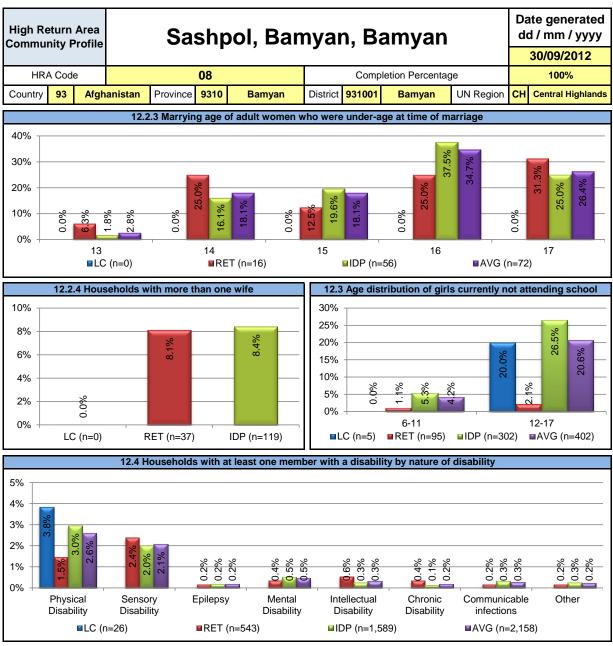
The survey found 137 persons living with a disability of which 63.5% were male. The most common disabilities were reported to be either physical (40.8%) or sensory (32.8%) in nature. Approximately 64.5% of disabled returnees and 46.7% of disabled IDPs were adults aged 18-59 years. In the region of one quarter of disabled persons in both groups were aged 60 years and over.

Of the 402 females aged 6-17 years, 31.8% of IDP females, 20.0% of local community females and 3.2% of returnee females are currently not attending school.









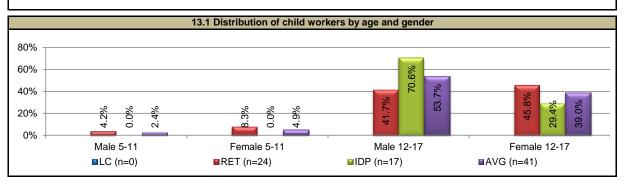




High Return Area Community Profile Sashpol, E						ool, Ban	nyaı	n, Ba	amyan		Date generated dd / mm / yyyy 30/09/2012			
HR	A Cod	е			08			Comp	letion Percentag	je		100%		
Country	Afgh	anistan	Province	9310	Bamyan	District	931001	Bamyan	UN Region	СН	Central Highlands			
	13. CHILD LABOUR													

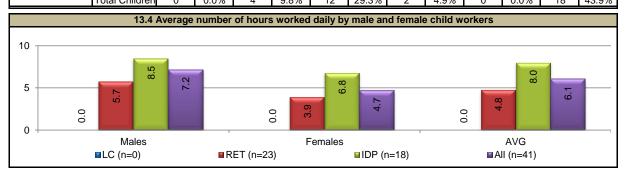
<u>Summary</u>

Among households surveyed in Sashpol, a total of 41 children were reported to be working and include three children aged 5-11 years and 21 children aged 12-17 years among returnee families, and 17 children aged 12-17 years among IDP families. Child workers belonging to returnee households were reported to be working an average of 4.8 hours per day with 79.2% of returnee child workers reported to be self-employed. Child workers of IDP families work an average of eight hours per day and 41.2% were reported to be salaried workers and 35.3% were day labourers. Returnee child workers were found to be typically engaged in the service sector while IDP child workers were mostly engaged in industry.



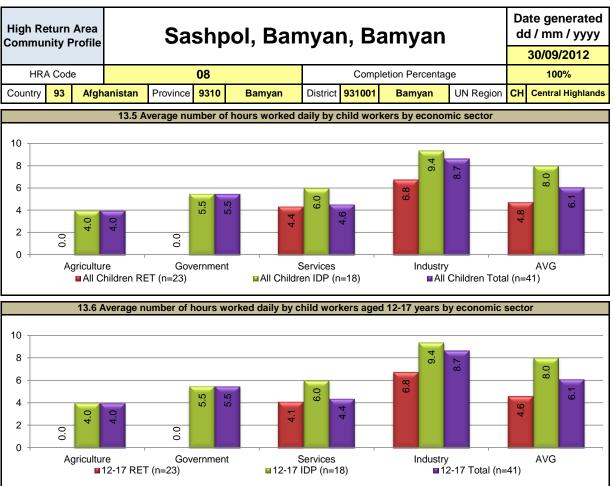
		13.	2 Distrik	oution of	male ch	ild worke	ers by ag	je and se	ector				
Male Children		Day Labourer		Salaried Worker		Self-Employed		Own Business		Unpaid Family		Total	
Male Children	Age Group	Number	%	Number	%	Number	%	Number	%	Number	%	Number	%
	5-11	0	0.0%	0	0.0%	1	33.3%	0	0.0%	0	0.0%	1	33.3%
RET (n=24)	12-17	1	4.8%	1	4.8%	7	33.3%	1	4.8%	0	0.0%	10	47.6%
	Total Children	1	4.2%	1	4.2%	8	33.3%	1	4.2%	0	0.0%	11	45.8%
	5-11	0	0.0%	0	0.0%	0	0.0%	0	0.0%	0	0.0%	0	0.0%
IDP (n=17)	12-17	6	35.3%	5	29.4%	1	5.9%	0	0.0%	0	0.0%	12	70.6%
	Total Children	6	35.3%	5	29.4%	1	5.9%	0	0.0%	0	0.0%	12	70.6%
	5-11	0	0.0%	0	0.0%	1	33.3%	0	0.0%	0	0.0%	1	33.3%
Total <i>(n=41)</i>	12-17	7	18.4%	6	15.8%	8	21.1%	1	2.6%	0	0.0%	22	57.9%
	Total Children	7	17.1%	6	14.6%	9	22.0%	1	2.4%	0	0.0%	23	56.1%

		13.3	Distrib	ution of fe	emale c	hild work	ers by a	ige and s	ector				
Female Children		Day La	bourer	Salaried Worker		Self-En	Self-Employed		usiness	Unpaid Family		To	otal
remaie Children	Age Group	Number	%	Number	%	Number	%	Number	%	Number	%	Number	%
	5-11	0	0.0%	0	0.0%	2	66.7%	0	0.0%	0	0.0%	2	66.7%
RET (n=24)	12-17	0	0.0%	2	9.5%	9	42.9%	0	0.0%	0	0.0%	11	52.4%
	Total Children	0	0.0%	2	8.3%	11	45.8%	0	0.0%	0	0.0%	13	54.2%
	5-11	0	0.0%	0	0.0%	0	0.0%	0	0.0%	0	0.0%	0	0.0%
IDP (n=17)	12-17	0	0.0%	2	11.8%	1	5.9%	2	11.8%	0	0.0%	5	29.4%
	Total Children	0	0.0%	2	11.8%	1	5.9%	2	11.8%	0	0.0%	5	29.4%
	5-11	0	0.0%	0	0.0%	2	66.7%	0	0.0%	0	0.0%	2	66.7%
Total <i>(n=41)</i>	12-17	0	0.0%	4	10.5%	10	26.3%	2	5.3%	0	0.0%	16	42.1%
	Total Childron	0	0.0%	1	0.8%	12	20.3%	2	1 9%	0	0.0%	18	13 0%



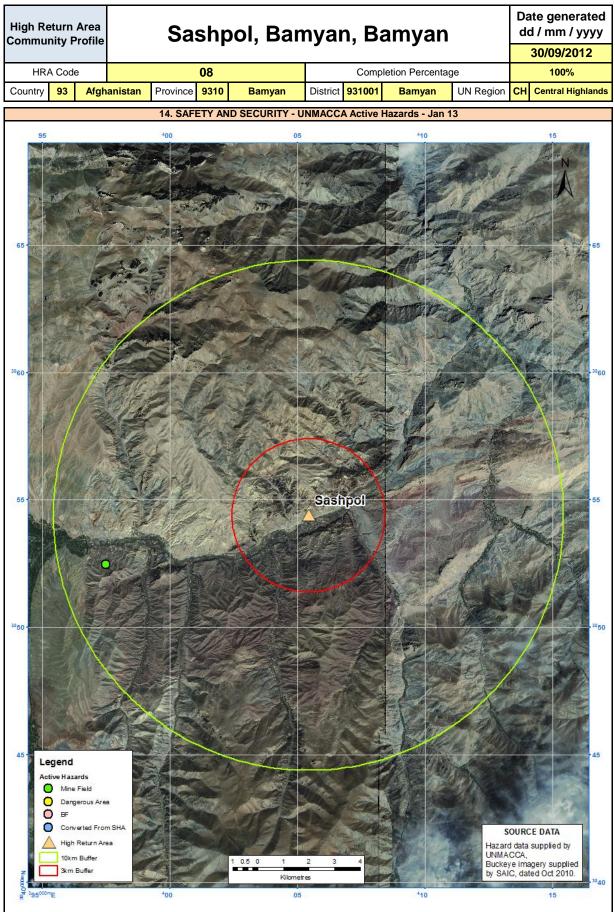


















•	High Return Area Community Profile Sashpol, Ba							n, Ba	amyan		do	ite generated d / mm / yyyy <mark>30/09/2012</mark>	
HR	A Cod	e			08			Comp	eletion Percentag	je		100%	
Country	Afgh	anistan	Province	9310	Bamyan	District 931001 Bamyan UN Region C					CH Central Highlands		
	14. SAFETY AND SECURITY												

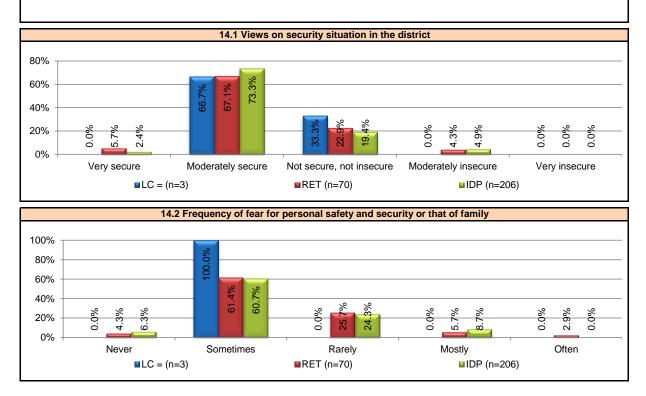
Summary 3 1

The security situation in the district was described as "moderately secure" by 73.3% of IDP households, 67.1% of returnee households and 66.7% of local community households. Remaining local community households all rated security in the area to be "not secure, not insecure", as did 22.9% of returnee households and 19.4% of IDP households. Small proportions (2.0%-6.0%) of both returnee and IDP households described the district as being either "very secure" or "moderately insecure."

All local community households, 61.4% of returnee households and 60.7% of IDP households "sometimes" fear for their personal safety and security or that of their family. Of remaining households, in the region of one quarter of both returnee and IDP households "rarely" do so. A further 8.7% of IDP households and 5.7% of returnee households reported to "mostly" fear for their safety.

Over 60.0% of households in all three groups reported to be "moderately satisfied" with policing in the district. All remaining local community households are "very satisfied" while the vast majority of remaining returnee and IDP households reported being "not satisfied, not dissatisfied" with the police.

Six IDP households and four returnee households had experienced some form of violence in the three months prior to being surveyed.







High Re Commur				Sashpol, Bamyan, Bamyan											nerated n / yyyy
					00										/2012
HRA	A Code				08				Comp	letion Pe	rcentag	je		10	0%
Country 93 Afghanistan Province 9310 Bamyan Distr									931001	Bam	yan	UN Region	СН	Centra	l Highlands
80%	33.3%	.4%	%2	66.7%	64.3%	63.1%	0.0%	32.9%	24.8%	%	.4%	2.9%	%	%	0.5%
0% -		ry satisf	0	Modera (n=3)	ately sa	tisfied	N	ot satisfie (n=70)		0. Ö Modera	tely dis	satisfied	%0:0 Very	, dissat	

