



Health & Nutrition Dashboard

Uganda Refugee Response Plan (RRP) 2020-2021

January - December 2021

Overview

The sector's main objective is to ensure full integration of comprehensive primary health care services for refugees into national and local government systems, in line with the Health Sector Integrated Refugee Response Plan (2019-2024), launched in January 2019.

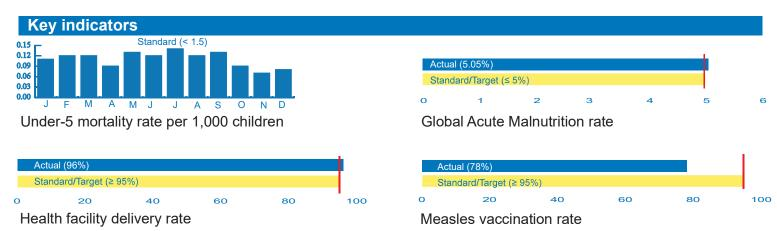
Achievements

The under 5 mortality rate was low at 0.1 compared to the standard of less than 1.5 deaths per 1,000 population. This was achieved because of strengthened community health interventions using the Village Health Teams (VHTs) to carry out disease surveillance in addition to testing and treating children for childhood illness such as diarrhoea, malaria and respiratory tract infections. This intervention will be scaled up in all settlements

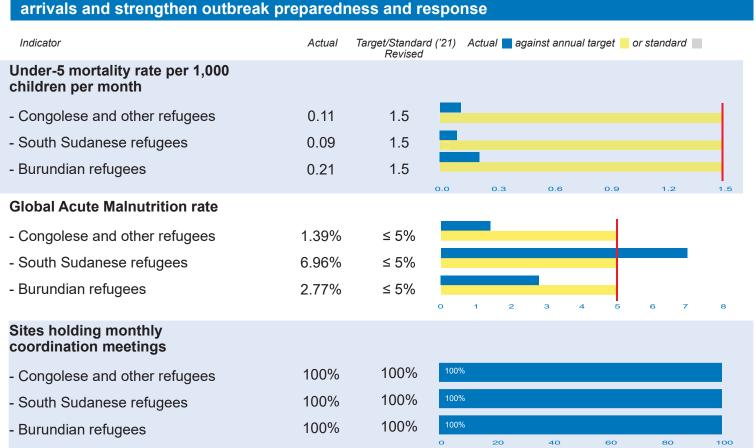
There are high rates of anaemia in the settlements and it is the major cause of death among children under 5 years. Anaemia typing has been done by sector partners to establish the anaemia type that is most prevalent. The health facility delivery rate stands at 95%, this has been achieved as a result of sensitization at the health facilities, VHT engagement in mapping of pregnant mothers and integrated outreaches taken to the communities with maternal child health services as part of the packages.

Challenges and key priorities

Only 76% of the health facilities have been accredited and integrated into national systems. This is because some of the facilities are still either temporary on semi-permanent and cannot meet the requirement for accreditation by the Ministry of Health. There is a need to upgrade the facilities, starting with infrastructure development.



Objective: Provide emergency life-saving health and nutrition interventions for new refugee arrivals and strengthen outbreak preparedness and response



Achievements data: HMIS (reported by sector lead)

Sector contacts: Dr. Tom Aliti (Ministry of Health) aliti68@yahoo.co.uk +256772574789

Author: UNHCR Representation in Uganda

Feedback: ugakaimug@unhcr.org
Published: March 2022

For more info: www.ugandarefugees.org

Objective: Increase equitable access to and utilization of integrated quality health services for refugees and host communities across all the phases of displacement

| Indicator | Actual | Target/Standard ('21) Revised |) Actual | against | annual targ | et 📒 or s | tandard 📕 | | |
|---|--------|----------------------------------|----------|---------------------|----------------|-----------|-----------|-----|--|
| Outpatient utilization rate | | | | | | | | | |
| - Congolese and other refugees | 1.3 | 1.0 ≤ 4.0 | | | | | | | |
| - South Sudanese refugees | 1.2 | 1.0 ≤ 4.0 | | | | | | | |
| - Burundian refugees | 1.0 | 1.0 ≤ 4.0 | | | | | | | |
| Severe Acute Malnutrition recovery rate | | | 0.0 |).5 1.0 | 1.5 2. | 0 2.5 | 3.0 3.5 | 4.0 | |
| - Congolese and other refugees | 80% | ≥ 75% | | | | | | | |
| - South Sudanese refugees | 94% | ≥ 75% | | | | | | | |
| - Burundian refugees | 80% | ≥ 75% | | | | | | | |
| | | | O | 20 | 40 | 60 | 80 | 100 | |
| Tuberculosis case detection per 100,000 individuals per month | | | | | | | | | |
| - Congolese and other refugees | 48 | 150 | | Uganda standard: 90 | | | | | |
| - South Sudanese refugees | 43 | 50 | | Uganda | a standard: 30 | | | | |
| - Burundian refugees | 12 | 120 | | Uganda | standard: 72 | | | | |
| | | | 0 | 30 | 60 | 90 | 120 | 150 | |

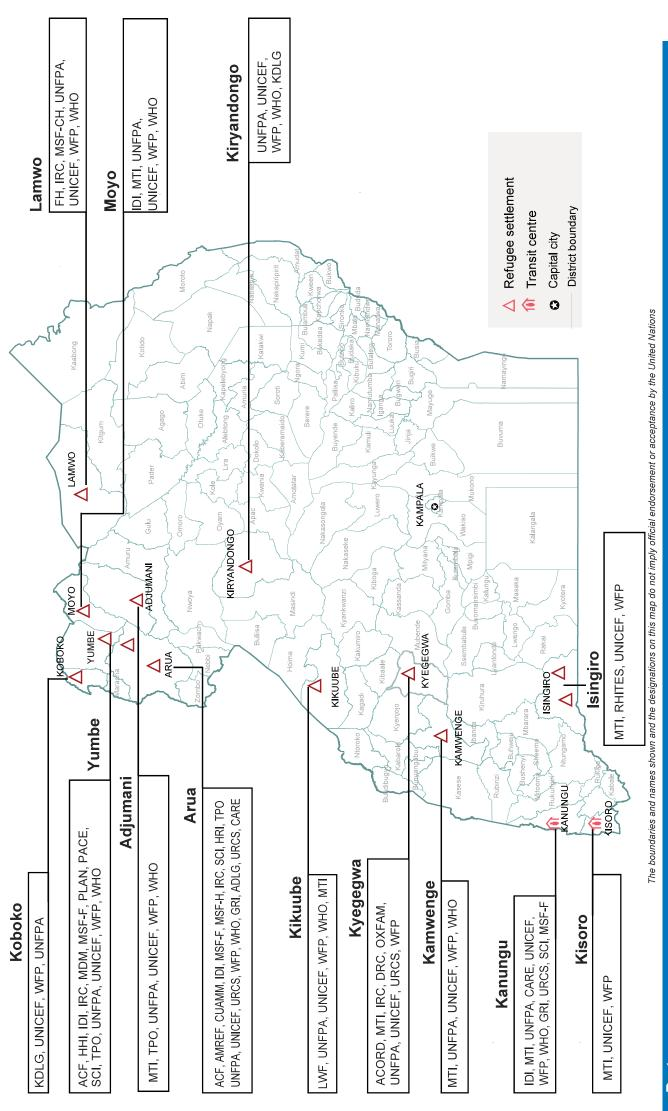
Objective: Strengthen the health care system to cope with the increased demand for health services by refugees and host population

| Indicator | Actual | Target/Standard ('21) Revised | Actual | agains | t annual targ | et 📉 or sta | ndard 🗌 | |
|---|--------|----------------------------------|--------|---------------|---------------|-------------|---------|-----|
| Facilities accredited by Ministry of Health in refugee-hosting districts | | | | | | | | |
| - Congolese and other refugees | 60.5% | 100% | 60.5% | | | | | |
| - South Sudanese refugees | 36.4% | 100% | 36.4% | | | | | |
| - Burundian refugees | 64.0% | 100% | 64.0% | | | | | |
| Health Center IV and District referral | | | 0 | 20 | 40 | 60 | 80 | 100 |

| hospitals supported | | | | | | | |
|---|-------|------|-------|----|----|----|-----|
| - Congolese and other refugees | 65.0% | 100% | 65.0% | | | | |
| - South Sudanese refugees | 75.0% | 100% | 75.0% | | | | |
| - Burundian refugees | 100% | 100% | 100% | | | | |
| Consultation per clinician per day in refugee-hosting districts | | | 0 20 | 40 | 60 | 80 | 100 |
| - Congolese and other refugees | 52 | ≤ 50 | | | | | |
| - South Sudanese refugees | 44 | ≤ 50 | | | | | |
| - Burundian refugees | 62 | ≤ 50 | | | | | |



Operational Presence



artners

ACF | ACORD | AFOD | AHA | AMREF | CUAMM | DRC | FH | HHI | IDI | IRC | LWF | MSF-CH | MSF-F | MSF-H | MTI | OXFAM | PACE | RHITES | RMF | SCI | TPO | UNFPA | UNHCR | UNICEF | URCS | WFP | WHO