

# SPAIN Weekly snapshot - Week 15 (12-18 Apr 2021)

The charts below are based on figures from the Ministry of Interior and UNHCR estimates. All figures are provisional and subject to change

Refugees & migrants: sea and land arrivals in week 151 Alicante Cordoba Jaen Murcia PORTUGAL Huelva Seville Granada Malaga Atlantic Ocean 15 Cadiz = Sea arrivals Gibraltar Mediterranean Sea 15 = Land arrivals Canary Islands Ceuta 500 250 100 10 Melilla MOROCCO 50 Km ALGERIA

## Total Sea and Land

**7,370**Arrivals as of 18 Apr 2021<sup>2</sup>

+22% Dif. 2020

Arrivals Week 15<sup>1</sup>
Dif. last week: -23%
Dif. 2020: +166%

Avg. daily arrivals Week 15<sup>1</sup>
Dif. 2020; +166%

**323**Avg. weekly arrivals in Apr so far<sup>2</sup>

Dif. 2020: +186%

424

Arrivals as of 18 Apr 2021<sup>2</sup>

+47% Dif. 2020

Sea

**Arrivals Week 15<sup>1</sup>** Dif. last week: -22% Dif. 2020: +222%

Avg. daily arrivals Week 15<sup>1</sup>
Dif. 2020: +222%

Avg. weekly arrivals in Apr so far<sup>2</sup>
Dif. 2020: +235%

## Land (Ceuta & Melilla)

**246**Arrivals as of 18 Apr 2021<sup>2</sup>

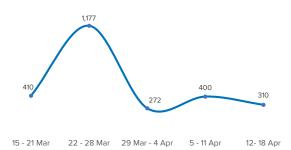
-**79**% Dif. 2020

Arrivals Week 15<sup>1</sup>
Dif. last week: -80%
Dif. 2020: -95%

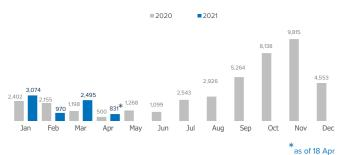
Avg. daily arrivals Week 15<sup>1</sup>
Dif. 2020: -100%

Avg. weekly arrivals in Apr so far<sup>2</sup> Dif. 2020: -89%

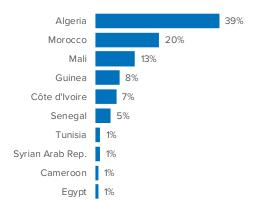
#### Sea and land arrivals during the last five weeks<sup>1</sup>



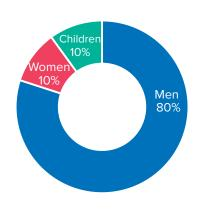
# Arrivals per month<sup>2</sup>



#### Most common nationalities, Jan - Sep 2020<sup>2</sup>



Demographic breakdown, Jan - Sep 2020<sup>2</sup>



<sup>2</sup>Based on figures from the Spanish Ministry of Interior and UNHCR estimates.