

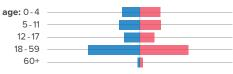


Registered Syrian Refugees in Host Countries

July 2020 / Egypt, Iraq, Jordan, Lebanon, and Turkey

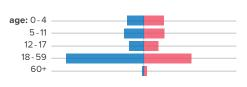
Demography of registered Syrian refugees

Registered Syrian refugees **5,549,078**



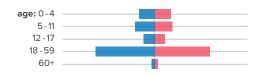
In-camp demography

284,362



Registered Syrian refugees (Urban, peri-Urban, rural)

5.264.716



Key figures



female

70%

of people in need in the region are women or children



95%

of Syrian refugees across the region reside within the host community, mainly in urban areas; 5 % reside in camps



Some 35%

of children are out of school while over 20% of children cannot continue education through distance learning



Over 60%

of the households reported loss of job and entire income due to the pandemic in some countries

Population of registered Syrian refugees within the region

Turkey



3,604,910

registered Syrian refugees

3,604,910

projected registered Syrian refugees by December 2020

3,604,910

estimated total number of Syrians

Iraq



244,024

registered Syrian refugees

255,000

projected registered Syrian refugees by December 2020

245,810

estimated total number of Syrians

Egypt



130,045

registered Syrian refugees

136,000

projected registered Syrian refugees by December 2020

500,000

estimated total number of Syrians

Lebanon



880,414

registered Syrian refugees

800,000

projected registered Syrian refugees by December 2020

1,500,000

estimated total number of Syrians

Jordan



658,028

registered Syrian refugees

633,314

projected registered Syrian refugees by December 2020

1,300,000

estimated total number of Syrians

TOTAL

5,549,078*

registered Syrian refugees as of 31 July 2020

5,400,683

projected registered Syrian refugees by December 2020

7,122,179

estimated total number of Syrians as of December 2019

www.unhcr.org 1

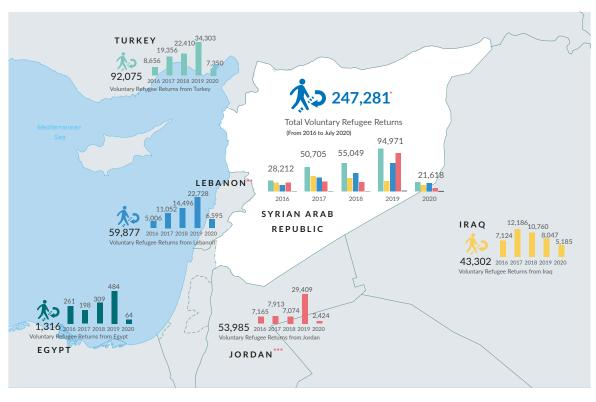
^{*}The total includes Turkey, Iraq, Egypt, Lebanon, Jordan, and North Africa Data from UNHCR: https://data2.unhcr.org/en/situations/syria/location/36





Return

Voluntary Syrian Refugee Returns as Verified by UNHCR as of 31 July 2020

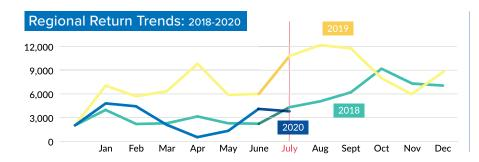


- * The numbers reported are only those verified or monitored by UNHCR and do not reflect the entire number of returns, which may be significantly higher.
- ** Data includes only those verified by UNHCR, General Security reported additional figures from their Group Returns and of these a total of 158 individuals were not known to UNHCR.
- "Since the reopening of the
 border on 15
 October 2018,
 the methodology
 for returns data
 was adapted. The
 return data after
 15 October 2018
 remains tentative
 and is undergoing
 validation and
 re-adjustments.

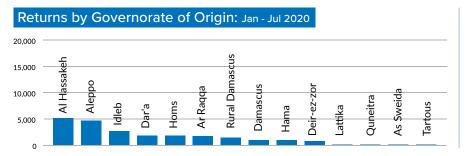
Daily return average in 2020 **101**

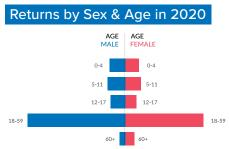
Monthly return average in 2020 **3,088**

Returns so far in 2020 **21,618**









www.unhcr.org 2



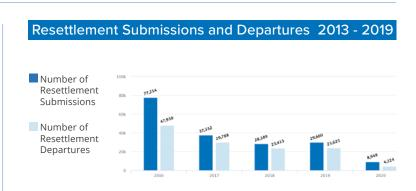


Resettlement

Resettlement Submissions in 2020

Country of Asylum	2020 Submissions and Resubmissions				2020 Depatures												
Egypt	567	14	108	76	95	129	54	91	253	109	111	29	0	4	0	0	
Iraq	 469	17	51	226	39	91	36	9	48	28	12	2	0	0	0	6	
Jordan	1,483	279	585	176	186	137	82	38	595	207	250	127	0	11	0	0	
Lebanon	3,534	757	639	799	570	168	207	394	1,719	903	513	297	0	0	0	6	
Turkey	3,796	1,395	919	551	77	87	179	588 ———	1,542	768	468	298	0	0	0	8	
	9,849	Jan	Feb	Mar	Apr	May	June	July	4,157	Jan	Feb	Mar	Apr	May	June	July	

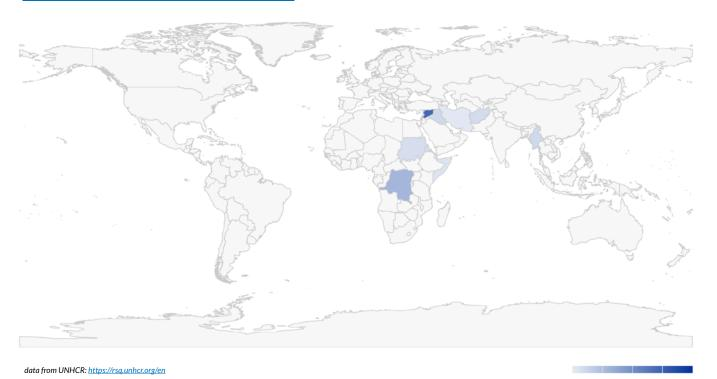
Resettlement: Demography male female age: 0-17 18-59 60+



3

Main Countries of Resettlement in 2020

www.unhcr.org



0 25k 50k 75k