

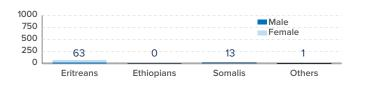
SUDAN East Sudan New Arrival Dashboard

as of 31 July 2020

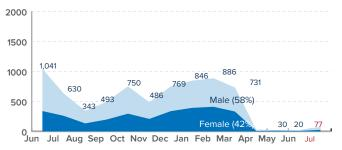
ARRIVAL STATISTICS

Arrivals July 2020 [*]	77
Total Arrivals 2020	2,612
UASC ¹ 2020	241

ARRIVAL BY NATIONALITY (July 2020)



ARRIVALS TREND (2019-2020)



Jul Aug Sep Oct Nov Dec Jan Feb Mar Apr May Jun Jul

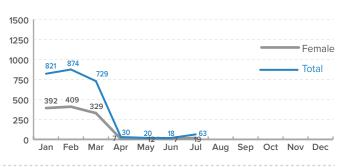
YEARLY ARRIVAL TREND (2015-2020)



UNHCR continues to receive new arrivals in East Sudan, largely from Eritrea. The Commission for Refugees (COR) receives and assists asylum-seekers at the border where they are temporarily hosted in reception centres. Within 1-2 weeks they are transported to Shagarab camps where they unde3go screening, registration, and RSD² while receiving life-saving services and shelter.



MONTHLY ARRIVALS OF ERITREANS (2020)



COR/UNHCR REGISTRATION STATISTICS (2020)

AGE-GENDER RATIO BY COUNTRY OF ORIGIN **FAMILY SIZE** Age (years) Male Female **Eritreans Ethiopians Somalis** Others 14% 6% 0-4 6% 2 281 18 0 > 2 persRegistration 22 6% 5-11 8% person **RSD²** completed 941 6 1 3 80% 2% 3% 12-17 Single 18-59 32% 32% TOTAL REGISTERED (2020) = 2,321 TOTAL RSD² (2020) = 951 1% 1% 60+

1: UASC = Unaccompanied and separated children 2: RSD = Refugee Status Determination process

* 67 individuals out of this approached UNHCR/COR in Shagarab by themselves.

Sources: UNHCR. COR

For Feedback Contact: UNHCR, Information Management Unit, SUDKHIM@unhcr.org

Sources: COR UNHCR