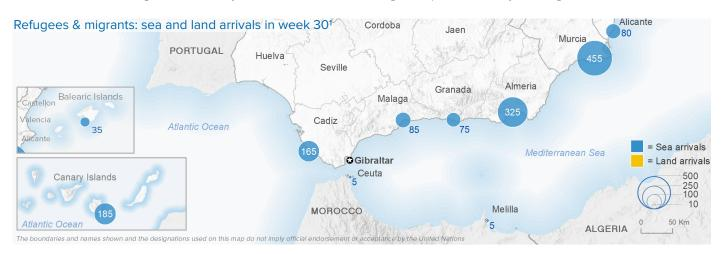


SPAIN Weekly snapshot - Week 30 (20 - 26 July 2020)

The charts below are based on figures from the Ministry of Interior and UNHCR estimates. All figures are provisional and subject to change



Total Sea and Land

10,689 Arrivals as of 26 July 2020²

Dif. 2019

Arrivals Week 301 Dif. last week: +711% Dif. 2019: +83%

203 Avg. daily arrivals Week 301 Dif. 2019: +83%

557 Avg. weekly arrivals in July so far² Dif. 2019: -28%

26 July 2020²

-28% Dif. 2019 1,418

Sea

Arrivals Week 30¹ Dif. last week: +710% Dif. 2019: +117%

203 Avg. daily arrivals Week 301 Dif. 2019: +117%

551 Avg. weekly arrivals in July so far² Dif. 2019: -16%

Land (Ceuta & Melilla)

1,336 Arrivals as of 26 July 2020² -59% Dif. 2019

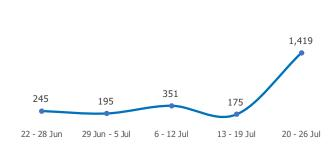
Arrivals Week 30¹ Dif. last week: -Dif. 2019: -99%

* as of 26 July

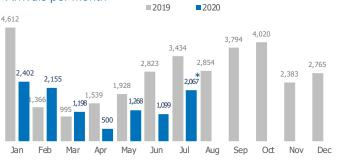
0 Avg. daily arrivals Week 301 Dif. 2019: -99%

Avg. weekly arrivals in July so far² Dif. 2019: -96%

Sea and land arrivals during the last five weeks¹

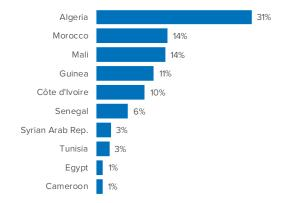


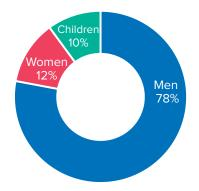
Arrivals per month²



Demographic breakdown, Jan - Jun 2020²

Most common nationalities. Jan - Jun 2020²





UNHCR / July 28 2020

²Based on figures from the Spanish Ministry of Interior and UNHCR estimates