First Half 2020

Public Health Profile



Refugee population Total refugee population: 76,681 Demographic breakdown: > 60 21% 21% 18 - 59 19% 18% 5 - 17 .10% 9% 0 - 4 % Female Male

Indicators at a glance 1 Health utilisation rate Χ 4.9 $\sqrt{}$ 32 2 Number of consultations per clinician per day 3 Referral rate (/1,000/month) 4.7 $\sqrt{}$ 4 Crude Mortality Rate (CMR) (/1000/month) 0.1 5 Under-five Mortality Rate (U5MR) (/1000/month) 0.3 6 Neonatal Mortality Rate (NNMR) (/1000 livebirths) 13.2

Notes

This public health profile for Za'atri refugee camp is compiled from health facility data from the following partners:

- · IMC Clinic
- IMC ER Center
 JHAS Clinic
- Moroccan Field Hospital Qatari Clinic Saudi Clinic

Chronic health conditions (%)

- IRC Clinic
 AMR Clinic 1 (Comprehensive Charitable Medical Center)
 AMR Clinic 2 (Maternity and Childhood center)

Data is collected using standardised Health Information System (HIS) data collection and

27%

22%

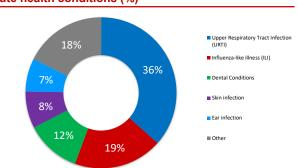
■ Hypertension ■ Diabetes

■ Thyroid problems

Ischaemic heart disease

Morbidity





Top 5 acute health conditions

	% morbidity	# of cases
1 Upper Respiratory Tract Infection (URTI)	37%	39,027
2 Influenza-like illness (ILI)	19%	20,268
3 Dental Conditions	12%	12,586
4 Skin infection	8%	8,403
5 Ear infection	7%	7,574
- Other	18%	18,796

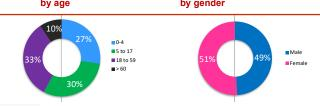
Top 5 chronic health conditions

8%

	% morbidity	# of cases
1 Hypertension	27%	6,991
2 Diabetes	22%	5,535
3 Asthma	15%	3,936
4 Thyroid problems	8%	1,947
5 Ischaemic heart disease	3%	771
- Other	25%	6,504

Breakdown of acute health conditions

by age by gender



Breakdown of chronic health conditions

by age





■5 to 17

■ 18 to 59







by gender







UNHCR gratefully acknowledges the support of UNHCR the following partners:























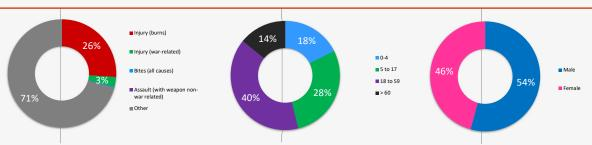
Health Impact	Indicator	Standard	
Crude Mortality Rate (CMR) (/1,000/month)	0.1	< 0.51	1
Under-five Mortality Rate (U5MR) (/1,000/month)	0.3	< 1.5	\checkmark
Neonatal Mortality Rate (NNMR) (/1,000 livebirths)	13.2	< 14.9	1
Access and utilization			
No. of health facilities	1 : 8521	1:<10,000	1
Total number of consultations	196,181		
Health utilisation rate	4.9	1 - 4	Х

Breakdown of mental health conditions

By cause By gender By age Severe emotional disorder, including moderate-severe depression 10%³% ■ Epilepsy / seizures 0-4 ■ 5 to 17 Psychotic disorder (including mania) ■ 18 to 59 ■ Female ■ Intellecutal disability 86% ■ Other

Breakdown of injuries

By cause By age By gender



in-patient and referral			
In-patient department	Indicator	Standard	
Hospitalisation rate (/1000/year)	40.0	50 - 150	Pier
Bed occupancy rate	52%	> 75%	Х
Mean length of stay for authorised discharges (days)	1.4		

	Indicator	Standard
Overall case fatality rate	0%	
Proportion of deaths within 24 hours of admission		

Reproductive Health			
Antenatal care	Indicator	Standard	
Coverage of antenatal care (4 or more visits)	97%	≥ 90%	V
Coverage of TT vaccination	97%	≥ 90%	$\sqrt{}$
Coverage of anaemia screening in pregnancy	97%	≥ 90%	V
Delivery care			
Proportion of deliveries attended by skilled personnel	100%	≥ 90%	$\sqrt{}$
Proportion of deliveries performed by caesarean section	36%	5 - 15%	X
Proportion of low birth weight deliveries (<2500g)	0.5%	< 15%	
Maternal mortality			
Number of maternal deaths reported	0		
% of maternal deaths investigated		100%	

indicator	Stalldard	
90%	≥ 90%	$\sqrt{}$

Sexual and Gender-based Violence				
Incidence of rape (reported cases/10,000/year)*	0.3		^	No.
% of rape survivors who received PEP** < 72 hours	100%	100%	^	Pin
% of rape survivors who received ECP*** < 120 hours	100%	100%	^	No.
% of rape survivors who received STI**** prophylaxis < 2 wks	100%	100%	^	16th











