

Overview

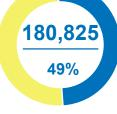
The response seeks to explore opportunities to transition from in-kind to cash-based assistance, to the extent possible. The injection of cash, through unconditional multi-purpose, and conditional cash-based interventions will have multiplier effects on food security, social cohesion, reduction of aid dependency, and productive engagement of the youth, among others. The established reference Minimum Expenditure Basket (MEB) tool will ultimately support the cost efficiency and cost effectiveness, and pave the way for coherent multi-purpose cash programming and delivery. It will be a critical source of information in determining the level of assistance to refugees (or its transfer value) and in establishing price lines for project design, in harmony with the objectives of a given programme, the vulnerability of the target group and gap analysis at a settlement level. Partners continue efforts to establish a common platform for cash transfers.

Key indicators



Households receiving multipurpose cash-based assistance *Target: 146,493*





Amount of multipurpose cash and voucher assistance *Target: 7.3 billion UGX* Households receiving any form of cash-based assistance* Shown as % of total refugee pop.

Objective: Financial inclusion and access to financial services promoted

Indicator	Actual	Target/Standard ('19)	Actual 📕 against annual target 📒		
Households enrolled in bank account or mobile money					
- Congolese and other refugees	2,088	111,104	2%		
- South Sudanese refugees	6,453	176,239	4%		
- Burundian refugees	0	1,769	0%		
Financial literacy trainings					
- Congolese and other refugees	3,386	93,326	4%		
- South Sudanese refugees	5,831	168,554	3%		
- Burundian refugees	0	1,769	0%		
- Host community	5,408	3,310	163%		

Objective: Access to cash and voucher assistance for basic needs expanded

Indicator	Actual	Target/Standard ('20)	Actual 📕 against annual target 📙		
Households receiving multi-purpose cash-based assistance					
- Congolese and other refugees	6,027	31,810	19%		
- South Sudanese refugees	8,789	105,537	8%		
- Burundian refugees	0	1,816	0%		

Achievements data: ActivityInfo

Sector contacts: Helene Smith (CashCap) smithh@unhcr.org +256782493021 Author: UNHCR Representation in Uganda

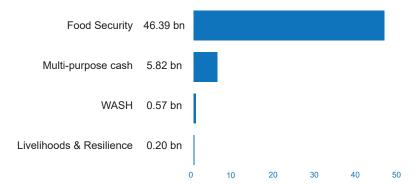
Feedback: ugakaimug@unhcr.org Published: June 2020 For more info: www.ugandarefugees.org

Note: indicators marked with * add up mulitple forms of cash and voucher asistance and have the potential for overlap

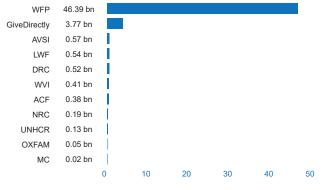
1

Cross-sectoral analysis of all cash-based interventions (amounts in UGX)

Amount of cash transfers by sector (in billions)

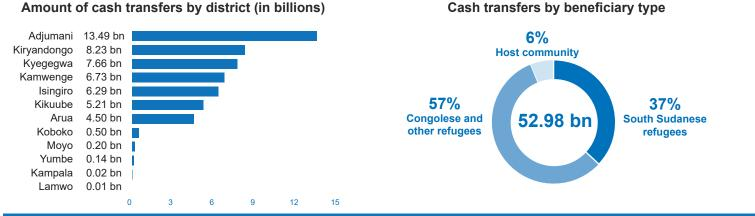


Amount of cash transfers by partner (in billions)



Note: for Livelihoods & Resilience the value of CBI interventions is only based on cash-for-work, as amounts for households who received productive assets through cash are not available. Host community interventions are included in all cases. Amounts in USD were converted using the average UN exchange rate.

Amount of cash transfers by district (in billions)



Operational presence

