Activity Mapping

(as of January 2020)

Key figures

32

Implementing Partner

H

Progarmme/ Technical Partner

X 48
Distinct Ac

36
Camps & Settlement

Partner breakdown

15
International partners

15

National partners

2

Activity Status

2940

Total Activity

2726

Ongoing activities

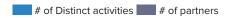
13

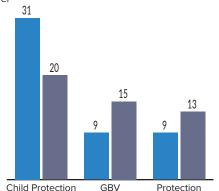
Planned activities (with secured funding)

201

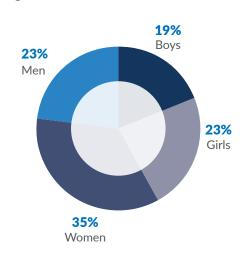
Completed activities

of distinct activities and partners per sub-sector

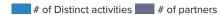


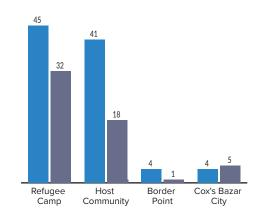


Age of beneficiaries



of distinct activities and partners per site





Breakdown of beneficiaries per sub-sector

