

# RBE - Western Balkans - Asylum Statistics - Summary of key trends observed

**As of 31 March 2020** 

2018-19-20 Key figures

3361

New Applications in 2020

12K

New Applications in 2019

10K

New Applications in 2018

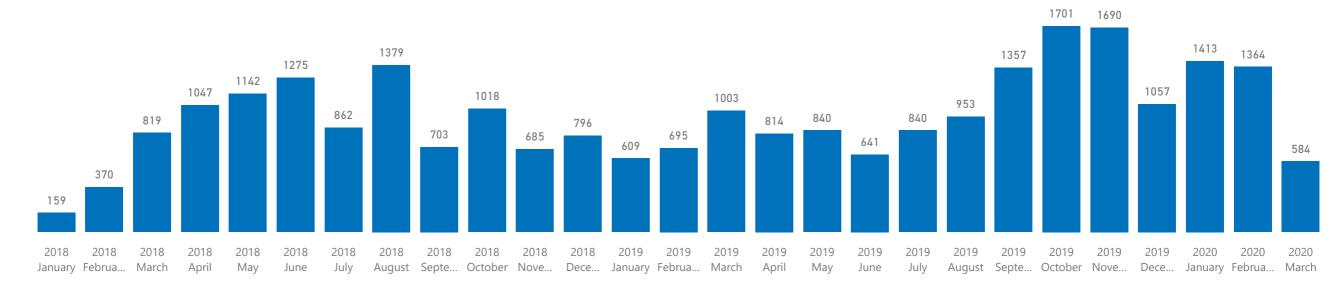
Recognized
Refugees in 2020

51 Recognized Refugees in 2019

Recognized
Refugees in 2018

## Monthly applications since 2018

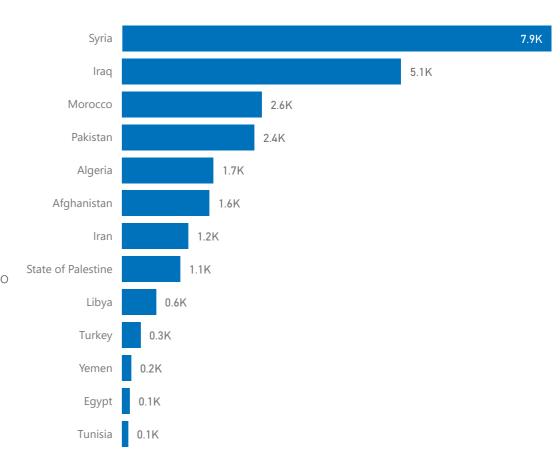
Applications by Year and Month



# Summary of key trends observed

- In March the number of arrivals in the region has decreased by 46% compared to the previous month. This trend is due to COVID-19 situation and to some complete closure of borders between countries. The reported intentions to apply for asylum decreased by 16.6% compared to February. At the same time, the overall number of submitted asylum applications in the Western Balkans has decreased by 57% compared to February.
- In comparison to data reported in January 2020, the percentage of submitted intentions that turned into actual asylum applications in February 2020 is stable with a rate of 8% of them.
- For this third month of the year, no first instance decision was reached (compared to 6 in February 2020) from the total of 3,361 asylum applications in 2020. The total number of new granted refugee status in 2020 is still 6 cases, in addition 6 cases were provided subsidiary protection status while 33 other applications were rejected. Since January, 1101 cases were closed, because applicants absconded the asylum procedure.
- The total number of pending decisions recorded stands at 1,326 for the month of March. This is an increase of 28.6% compared to February. This is a worrisome trend considering that the total number of asylum decisions on the first instance remains low compared to the remaining pending cases.
- In March 2020, women represent over 16.4% (96) of the monthly new applications. Compared to February (14%, 194), it's an increasing rate even if the absolute number has been divided by more than 2. In addition, there were 157 children including 19 UASC (12.1%) among applicants compared to 332 (56 UASC) in February 2020.

# Applications in 2018-2019 by country of origin



Kosovo\*: Designations of Kosovo\* are without prejudice to positions on status, and are in line with the United Nations Security Council Resolution 1244 (1999). Data source: SEE Regional Asylum Statistics and UNHCR data available at https://popstats.unhcr.org. For further information or any questions concerning this factsheet please contact: Gabriel MATHIEU, mathieu@unhcr.org In most cases, data for this factsheet is provided by country level governmental institutions. Retroactive changes in data may occur.

# NHCR RBE - Western Balkans - Asylum Statistics - 2020 Trends Analysis

As of 31 March 2020

2020

Key figures

3361

New

Applications
of which:

85
Unaccompanied
or separated
children\*

Recognized Refugees

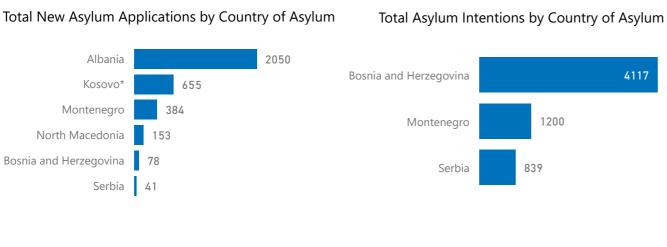
**6**Subsidiary
Protection

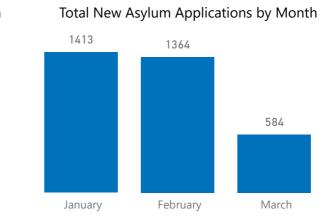
33 Rejected

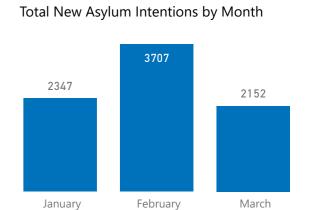
1101 Closed cases

\*disaggregated figures by age/gender are not always available

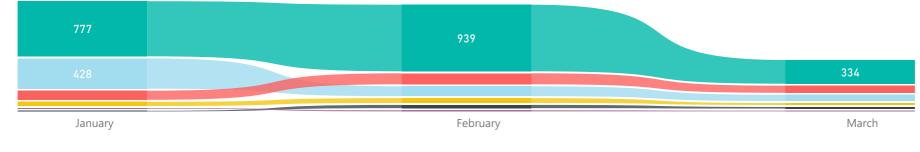
# New Applications Regional Trends

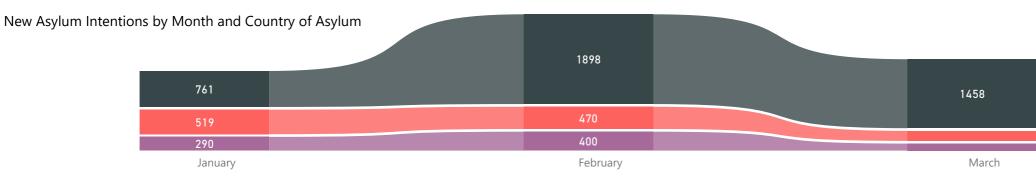






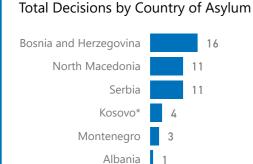


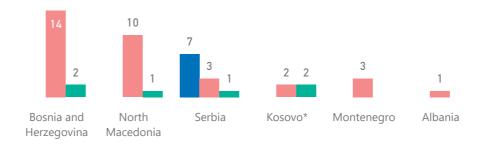




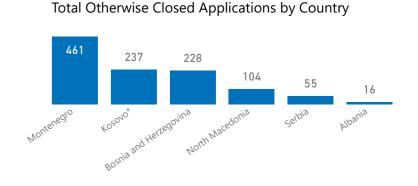


# First Instance Decisions Trends





First instance Decisions by Type and Country



Kosovo\*: Designations of Kosovo\* are without prejudice to positions on status, and are in line with the United Nations Security Council Resolution 1244 (1999).

Data source: SEE Regional Asylum Statistics and UNHCR data available at https://popstats.unhcr.org. For further information or any questions concerning this factsheet please contact: Gabriel Mathieu, mathieu@unhcr.org. In most cases, data for this factsheet is provided by country level governmental institutions. Retroactive changes in data may occur.

Type of decision Refugee Rejected Subsidiary Protection

# **RBE - Western Balkans - Asylum Statistics - Monthly Analysis**

**As of 31 March 2020** 

# March 2020 **Key figures\***

**New Applications** 





19 Unaccompanied or separated child(ren)

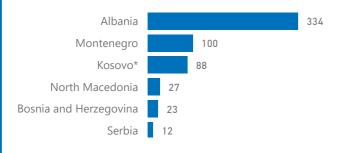
1326

Pending opened asylum applications

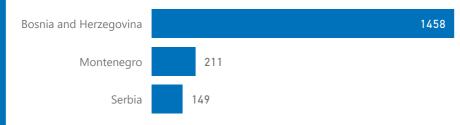
\*disaggregated figures by age/gender are not

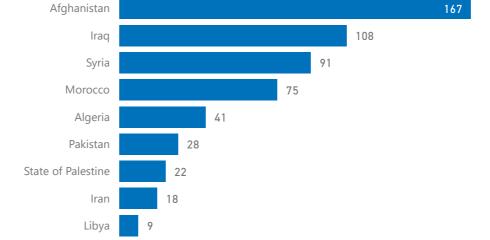
# Monthly New Applications

#### Monthly New Asylum Applications by Country of Asylum



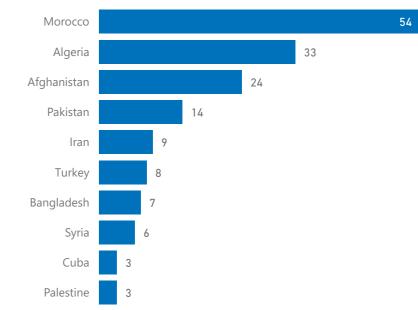
### Monthly New Intentions to Seek Asylum by Reporting Country





Monthly New Asylum Applications by Country of Origin (Top 10)

#### Monthly Otherwise Closed Applications by Nationality (Top 10)

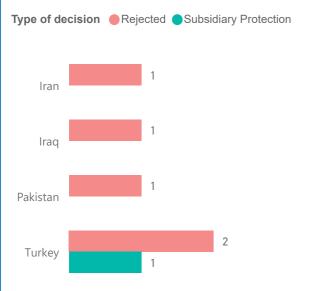


# Monthly First Instance Decisions

#### Monthly Decisions by Type of Decision



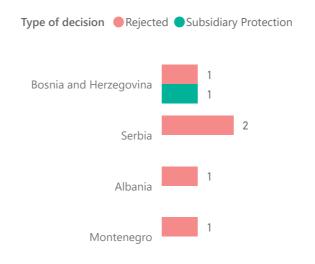
### Monthly Type of Decisions by Nationality



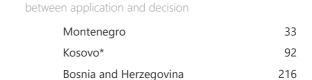
#### Monthly Interviews by Country of Asylum



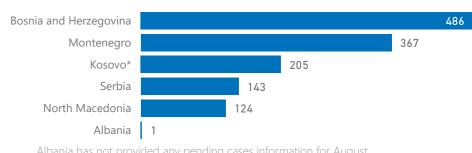
#### Monthly Decisions by Country of Asylum and Type of Decision



### Average Lenght of Procedure (days) by Country



#### Total Pending Asylum Applications by Country of Asylum



Albania has not provided any pending cases information for August

Kosovo\*: Designations of Kosovo\* are without prejudice to positions on status, and are in line with the United Nations Security Council Data source: SEE Regional Asylum Statistics and UNHCR data available at https://popstats.unhcr.org. For further information or any

questions concerning this factsheet please contact: Gabriel MATHIEU, mathieu@unhcr.org

In most cases, data for this factsheet is provided by country level governmental institutions. Retroactive changes in data may occur.